



Board of Administration Agenda				
REGULAR MEETING	President: Vice President:	Nilza R. Serrano Elizabeth Lee		
TUESDAY, MARCH 14, 2023				
TIME: 10:00 A.M.	Commissioners:	Annie Chao Thuy Huynh		
MEETING LOCATION:		Janna Sidley		
LACERS Boardroom		Sung Won Sohn Michael R. Wilkinson		
977 N. Broadway Los Angeles, California 90012	Manager-Secretary:	Neil M. Guglielmo		
Important Message to the Public	Executive Assistant:	Ani Ghoukassian		
An opportunity for the public to address the Board in person from the Boardroom and provide comment on items of interest that are within the subject matter jurisdiction of the Board or on any agenda item will be provided at the beginning of the	Legal Counsel:	City Attorney's Office Public Pensions General Counsel Division		
meeting and before consideration of items on the agenda. Members of the public who do not wish to attend the meeting in person may listen to the live meeting via one-way audio on Council Phone by calling (213) 621-CITY (Metro), (818) 904- 9450 (Valley), (310) 471-CITY (Westside) or (310) 547-CITY (San Pedro Area).	activity. See Los Angeles Municipal Code §§ 48.01 <i>et seq.</i> Mo			
<u>Disclaimer to Participants</u> Please be advised that all LACERS Board meetings are recorded. <u>LACERS Website Address/link:</u>	As a covered entity under Ti Act, the City of Los Angeles disability and, upon request,	est for Services tle II of the Americans with Disabilities does not discriminate on the basis of will provide reasonable accommodation programs, services and activities.		
www.LACERS.org In compliance with Government Code Section 54957.5, non- exempt writings that are distributed to a majority or all of the Board in advance of the meeting may be viewed by clicking on LACERS website at www.LACERS.org, at LACERS' offices, or at the scheduled meeting. In addition, if you would like a copy of a non-exempt record related to an item on the agenda, please call (213) 855-9348 or email at ani.ghoukassian@lacers.org.	Sign Language Interpreters, Communication Access Rea Transcription, Assistive Listening Devices, Telecommunication Services (TRS), or other auxiliary aids and/or services m provided upon request. To ensure availability, you are advis make your request at least 72 hours prior to the meeting you v attend. Due to difficulties in securing Sign Language Interpreter or more business days' notice is strongly recommended additional information, please contact: Board of Administration			

- I. PUBLIC COMMENTS AND GENERAL PUBLIC COMMENTS ON MATTERS WITHIN THE BOARD'S JURISDICTION AND COMMENTS ON ANY SPECIFIC MATTERS ON THE AGENDA
- II. BOARD PRESIDENT VERBAL REPORT
- III. GENERAL MANAGER VERBAL REPORT
 - A. REPORT ON DEPARTMENT OPERATIONS
 - B. UPCOMING AGENDA ITEMS
- IV. RECEIVE AND FILE ITEMS
 - A. <u>BENEFITS PAYMENTS APPROVED BY GENERAL MANAGER</u>
 - B. <u>ETHICAL CONTRACT COMPLIANCE REPORT NOTIFICATION TO THE BOARD</u>
 - C. EDUCATION AND TRAVEL EXPENDITURE REPORT FOR THE QUARTER ENDING DECEMBER 31, 2022
- V. CONSENT ITEM(S)
 - A. APPROVAL OF MINUTES FOR THE <u>REGULAR MEETING OF FEBRUARY 14, 2023</u> AND <u>SPECIAL MEETING OF FEBRUARY 22, 2023</u> AND POSSIBLE BOARD ACTION
- VI. COMMITTEE REPORTS
 - A. GOVERNANCE COMMITTEE VERBAL REPORT FOR THE MEETING ON FEBRUARY 28, 2023
- VII. BOARD/DEPARTMENT ADMINISTRATION
 - A. <u>UPDATE ON TELECONFERENCING OPTIONS FOR BOARD MEETINGS UNDER</u> <u>TRADITIONAL BROWN ACT REQUIREMENTS AND NEW PROTOCOLS</u> <u>PURSUANT TO ASSEMBLY BILL 2449 AND POSSIBLE BOARD ACTION</u>
- VIII. INVESTMENTS
 - A. CHIEF INVESTMENT OFFICER VERBAL REPORT INCLUDING DISCUSSION ON THE PORTFOLIO EXPOSURE TO GLOBAL EVENTS
 - B. <u>PRESENTATION BY NEPC, LLC OF THE PORTFOLIO PERFORMANCE REVIEW</u> FOR THE QUARTER ENDING DECEMBER 31, 2022
- IX. LEGAL/LITIGATION
 - A. <u>APPROVAL OF REQUEST FOR PROPOSALS FOR OUTSIDE DATA PRIVACY,</u> <u>HEALTH LAW, AND CYBERSECURITY COUNSEL AND POSSIBLE BOARD ACTION</u>

X. OTHER BUSINESS

- XI. NEXT MEETING: The next Regular meeting of the Board is scheduled for Tuesday, March 28, 2023 at 10:00 a.m., in the LACERS Boardroom, at 977 N. Broadway, Los Angeles, California 90012-1728.
- XII. ADJOURNMENT

BENEFIT PAYMENTS APPROVED BY GENERAL MANAGER: ITEM IV-A

Pursuant to the authority delegated to the General Manager under Board Rule GMA 1, General Manager Authorization, adopted by the Board of Administration on June 14, 2016, the following benefit payments have been approved by the General Manager:

SERVICE RETIREMENTS

Member Name Svetich, Tamera J Nakamoto, Eric Hideo Tikka, Roy Allan Truong, Kien Quoc Moragne, Garfield Gary Pineda, Jose Takenaka, Craig Quan, Grace Guadalupe Valadez, Luis Adams Lopez, Theresa Marie Dominguez, Jesus Y Herrera, Daniel Gutierrez, Norma Brill, Jeffrey Saul Mitchell, Miles L Yuen, David Chiu Lung Margheritis, Flora O Vasquez, Pablo E Placencia, Manuel Aaron Esquivel, Gregory S Do, Danny Markson, Teri L Adams, Ralph David Martellaro Palmer, Lisa Ann Raives, Gary Mark Duran, Hans Allen, Linda L Tonomura, Lisa A Adams, Julie P Schiffhauer, James Francis Pomjanek, Csilla Huerta, Cesar H Armstrong, Etta Williams, Charlotte Maria Giles. Julia C

Service Department Dept. of Bldg. & Safety 38 PW - Sanitation 37 Dept. of Bldg. & Safety 35 PW - Sanitation 35 35 Police Dept. - Civilian Dept. of Rec. & Parks 34 City Attorney's Office 34 Police Dept. - Civilian 34 PW - Clean Water 33 Harbor Dept. 33 Dept. of Airports 33 32 **GSD** - Fleet Services Fire Dept. - Civilian 32 Office of the City Clerk 32 Dept. of Transportation 31 Police Dept. - Civilian 31 Dept. of Airports 31 **PW** - Engineering 30 Livability Services Division 30 Dept. of Airports 30 PW - Sanitation 29 Library Dept. 29 Police Dept. - Civilian 28 28 Dept. of Airports Police Dept. - Civilian 26 PW - St. Maint. 26 PW - Admin Div. 25 City Attorney's Office 25 Dept. of Transportation 25 Fire & Police Pensions 25 Harbor Dept. 24 GSD - Materials Mgmt. 24 23 City Planning Dept. Police Dept. - Civilian 23 23 Library Dept.

Classification Build Civil Engr W/Wtr Trmt Mech Heating/Refrig Insp Sr W/W Treatment Oper Sr Mgmt Analyst Sr Park Ranger Asst City Attorney Management Analyst W/Wtr Coll Worker Harbor Pub&Comm Rel Dir Airport Police Lt Heavy Duty Equip Mech Personnel Dir Sr Mgmt Analyst Sr Mgmt Analyst Pr Detention Ofcr Dir Of Airprts Operatns Civil Engineer Ref Coll Truck Oper Airports Mtce Supvr Contrl Sys Eng Assc Sr Librarian Equipmnt Mechanic Transp Engrg Assc Photographer St Svcs Supvr Sr Mgmt Analyst Deputy City Atty Traf Officer Sr Personnel Analyst Sr Systems Analyst Sr Storekeeper Commission Exec Asst Secretary Librarian

Busch, Kevin R Lim, Cien Tuason, Rolando R Cunanan, Cesar B Biezins, John Andrejs Samaniego, Anthony James Tinker, Debra M Gomez, Moises Yin, Roger S Buquis, Arnel Chavez Medina, Carol Joycelyn Pelico, Joan Todd, Neil J Carranza, Carl J Lacour, Bridgett D Rodriguez, Jose Veneracion Martinez, Armando N Johnson, Euola Munoz, Abraham A Thomas, Robert Lavance Irsheid, Mahmoud K Tom, Gerald Mermelstein, Steven Nua, James I Cammiso, Roseann L Hamm, Christine Jones Lopez, Albert A Jenkins, Delores Saucer Alvarez, Josefina P **Omahen**, James Paul Ortiz, Maria Wannaphor, Phaisak

23 GSD - Public Bldgs. 23 PW - Accounting 22 PW - Contract Administration 22 Dept. of Airports Dept. of Bldg. & Safety 22 Fire & Police Pensions 21 21 Police Dept. - Civilian Dept. of Airports 20 Dept. of Airports 18 17 Dept. of Bldg. & Safety 17 **City Attorney's Office** 17 Council 17 Dept. of Airports 17 Dept. of Rec. & Parks Dept. of Rec. & Parks 17 **GSD** - Fleet Services 17 16 PW - Sanitation Dept. of Transportation 15 15 Dept. of Airports Dept. of Bldg. & Safety 15 14 Harbor Dept. Dept. of Transportation 14 Dept. of Transportation 13 Harbor Dept. 12 Personnel Dept. 10 Library Dept. 9 8 Dept. of Rec. & Parks Dept. of Rec. & Parks 8 8 Dept. of Rec. & Parks 6 Council Dept. of Rec. & Parks 6 GSD - Fleet Svcs. 4

Sr Electrician Sr Accountant Management Analyst Sr Accountant Deputy Supt Of Bldg Sr Administrative Clerk Police Service Rep **Custodian Airport Bus Operator** Safety Engr Press Ves Paralegal Council Aide Arpt Supt Of Oper Aquarium Educator Gardener Caretaker Equipmnt Mechanic Gardener Caretaker Traf Officer Instrument Mech Supv Electrcl Inspector Civil Eng Associate Transport Eng Assoc Transport Eng Assoc Port Police Officer Workers Comp Analyst Librarian Gardener Caretaker Recreation Asst Administrative Clerk Council Aide Special Prog Asst Event Attendant

BENEFIT PAYMENTS APPROVED BY GENERAL MANAGER: ITEM IV-A

Pursuant to the authority delegated to the General Manager under Board Rule GMA 1, General Manager Authorization, adopted by the Board of Administration on June 14, 2016, the following benefit payments have been approved by the General Manager:

	Approved Death Benefit Payments		
<u>Deceased</u> TIER 1	Beneficiary/Payee		
Aficial, Renato G	Evelyn Z Aficial for the payment of the Accrued But Unpaid Service Retirement Allowance Burial Allowance		
Aguado, Charles	Deborah A Weinrauch for the payment of the Accrued But Unpaid Service Retirement Allowance Burial Allowance		
Arvizu, Bertha	Bruce David Arvizu for the payment of the Accrued But Unpaid Continuance Allowance		
Ayson, Jesus F	Angela Fainsan for the payment of the Accrued But Unpaid Service Retirement Allowance		
Barber, Murriel L	Marvin C Barber for the payment of the Accrued But Unpaid Continuance Allowance		

Bermudez, Bienvenido V	Bien Brian M Bermudez for the payment of the Accrued But Unpaid Service Retirement Allowance Burial Allowance Unused Contributions
	Bien Louis M Bermudez for the payment of the Accrued But Unpaid Service Retirement Allowance Unused Contributions
	Bienjamin M Bermudez for the payment of the Accrued But Unpaid Service Retirement Allowance Unused Contributions
Bowen, Eileen	John M Bowen for the payment of the Accrued But Unpaid Service Retirement Allowance Burial Allowance
Bran, George	Jeannette Bran for the payment of the Accrued But Unpaid Service Retirement Allowance
Byous, Simon P	Rosslyn Simone Byous for the payment of the Burial Allowance
Castro, Gabriel M	Mark Castro for the payment of the Accrued But Unpaid Service Retirement Allowance Burial Allowance
Ceurvorst, Mary C	Thomas Ceurvorst for the payment of the Accrued But Unpaid Continuance Allowance
Chappelle, Dionne R	De Shun Sardin for the payment of the Accrued But Unpaid Service Retirement Allowance

Church, Darrell R	Linda R Church for the payment of the Accrued But Unpaid Service Retirement Allowance Burial Allowance
Coats, David P	Betty S Coats for the payment of the Accrued But Unpaid Service Retirement Allowance Burial Allowance
Croudy, Ronald L	April K Croudy Blalock for the payment of the Burial Allowance
Denton, Glanner F	Larry Thomas Denton for the payment of the Accrued But Unpaid Service Retirement Allowance Burial Allowance
Dickinson, Charles	Beverly E Ray for the payment of the Accrued But Unpaid Service Retirement Allowance
Edwards, Betty L.	Bruce Edwards for the payment of the Accrued But Unpaid Service Retirement Allowance Burial Allowance
Fisher, Don E	Darryl L Fisher for the payment of the Accrued But Unpaid Service Retirement Allowance Burial Allowance
Flores, Pete	Sandra Diane Campos for the payment of the Burial Allowance
Gaffney, Mary J	Terence R Gaffney for the payment of the Burial Allowance

Gamboa, Gilberto Herrera	Emilia H Gamboa for the payment of the Accrued But Unpaid Service Retirement Allowance Burial Allowance
Govan, Clifford G	Denise A Govan Mcquinn for the payment of the Accrued But Unpaid Service Retirement Allowance Burial Allowance
Hinkle, David R	Evangeline M Hinkle for the payment of the Accrued But Unpaid Service Retirement Allowance Burial Allowance
Howard, Robert J	Shirley Ann Thompson Howard for the payment of the Accrued But Unpaid Service Retirement Allowance Burial Allowance
Jenkins, Mark Edward	William Allyn Jenkins for the payment of the Accrued But Unpaid Service Retirement Allowance Burial Allowance
Jensen, Sheldon N	Jeannie R Jensen for the payment of the Accrued But Unpaid Service Retirement Allowance Burial Allowance
Jones, Matthew	Doris A Jones-Anderson for the payment of the Accrued But Unpaid Service Retirement Allowance Burial Allowance
Lacava-Rodriguez, Manuel J	Erika E Edmiston for the payment of the Accrued But Unpaid Service Retirement Allowance Burial Allowance
Lankford, Evelyn	Phillip Lankford for the payment of the Accrued But Unpaid Disability Retirement Allowance Burial Allowance

Lazerson, Jacob	Steven J Lazerson for the payment of the Burial Allowance
Longley, Edward D	Helen L Longley for the payment of the Accrued But Unpaid Service Retirement Allowance Burial Allowance
Lyles, Samuel	Sandra F Yarbrough for the payment of the Accrued But Unpaid Service Retirement Allowance Burial Allowance
Macdonald, Allan	Mary Elmina Macdonald for the payment of the Accrued But Unpaid Service Retirement Allowance Burial Allowance
Macy, Marilyn L	Richard Macy for the payment of the Accrued But Unpaid Service Retirement Allowance Burial Allowance
Magaletta, William F	Maria Rosario Magaletta for the payment of the Accrued But Unpaid Service Retirement Allowance Burial Allowance
Mason, Richard L	George F Royse for the payment of the Accrued But Unpaid Service Retirement Allowance Burial Allowance
Mc Connachie, George H	George M Mc Connachie for the payment of the Accrued But Unpaid Service Retirement Allowance Burial Allowance
Meighan, Lea	Michelle Meighan for the payment of the Burial Allowance

Menson, Roy	Tatyana E Menson for the payment of the Accrued But Unpaid Service Retirement Allowance Burial Allowance
Mims, Leon	Latricia M Mims for the payment of the Burial Allowance
Molina, Lillian S	Barbara C Edgar for the payment of the Accrued But Unpaid Continuance Allowance
Moreno, Dorine W	Peter F Moreno for the payment of the Accrued But Unpaid Larger Annuity Allowance Accrued But Unpaid Service Retirement Allowance Burial Allowance
Morgan, Squire B	Jadon Renee Armstrong for the payment of the Accrued But Unpaid Service Retirement Allowance Burial Allowance
Newhard, Robert D	Eleanor Newhard for the payment of the Accrued But Unpaid Vested Retirement Allowance Burial Allowance
O Brien, Roberta A	Jennifer Obrien Zouvas for the payment of the Accrued But Unpaid Continuance Allowance
Perry, Clarence J	Debra M Perry for the payment of the Accrued But Unpaid Service Retirement Allowance Burial Allowance
Pitts, Emma	Jimmie Morris for the payment of the Accrued But Unpaid Survivorship (Retirement) Allowance

Rice, Glenna Jean	Tyler William Rice for the payment of the Accrued But Unpaid Continuance Allowance
Shieh, Neil B	Olivia Y Shieh for the payment of the Accrued But Unpaid Service Retirement Allowance Burial Allowance
Stockinger, Charles	Tamara Abrams for the payment of the Burial Allowance
Thomas, Leon	Bobbie S Thomas for the payment of the Accrued But Unpaid Service Retirement Allowance Burial Allowance
Tillery, Calvin R	Karen M Tillery for the payment of the Accrued But Unpaid Service Retirement Allowance Burial Allowance
Titus, Conservatee, King H	Marshall H Titus for the payment of the Accrued But Unpaid Service Retirement Allowance Burial Allowance
Turner, Diane M	William Turner for the payment of the Accrued But Unpaid Disability Retirement Allowance Burial Allowance
Wade, Daniel	Ernestine Wade for the payment of the Accrued But Unpaid Service Retirement Allowance Burial Allowance
Wallace, T Patricia	Wallace Family Trust for the payment of the Accrued But Unpaid Service Retirement Allowance Burial Allowance

Weaver, Ervin	Erika Michelle Walker for the payment of the Accrued But Unpaid Service Retirement Allowance Burial Allowance Unused Contributions
Wickliffe, Lynn Denise	Samuel Antwane Nelson for the payment of the Accrued But Unpaid Disability Retirement Allowance
Wilson, Udell J	Derrick R Wilson for the payment of the Accrued But Unpaid Service Retirement Allowance Unused Contributions
	Kristi Wilson for the payment of the Accrued But Unpaid Service Retirement Allowance Unused Contributions
	Udell J Wilson III for the payment of the Accrued But Unpaid Service Retirement Allowance Burial Allowance Unused Contributions
Yasunaga, Fumiye	Edward Yoshio Yasunaga for the payment of the Accrued But Unpaid Continuance Allowance
Zucco, George	Ana Lee Canto for the payment of the Accrued But Unpaid Service Retirement Allowance

BENEFIT PAYMENTS APPROVED BY GENERAL MANAGER: ITEM IV-A

Pursuant to the authority delegated to the General Manager under Board Rule GMA 1, General Manager Authorization, adopted by the Board of Administration on June 14, 2016, the following benefit payments have been approved by the General Manager:

Approved Death Benefit Payments

Deceased TIER 1	Beneficiary/Payee
Active Alatorre, Jose L (Deceased Active)	Nina Sanchez for the payment of the Disability Retirement Survivorship Allowance
Fontamillas, Jesus Gotoy (Deceased Active)	Helena Yoon-Fontamillas for the payment of the Vested Retirement Survivorship Allowance
Mabry, Christophe (Deceased Active)	Joe Mabry for the payment of the Accumulated Contributions
Salazar, Andrea Stephanie (Deceased Active)	Raymond Salazar for the payment of the Accumulated Contributions Limited Pension

TIER 3 Active None

Disclaimer: The names of members who are deceased may appear more than once due to multiple beneficiaries being paid at different times.

LACERS' ETHICAL CONTRACT COMPLIANCE REPORT NOTIFICATION TO THE BOARD

RESTRICTED SOURCES

The Board's Ethical Contract Compliance Policy was adopted in order to prevent and avoid the appearance of undue influence on the Board or any of its Members in the award of investment-related and other service contracts. Pursuant to this Policy, this notification procedure has been developed to ensure that Board Members and staff are regularly apprised of firms for which there shall be no direct marketing discussions about the contract or the process to award it; or for contracts in consideration of renewal, no discussions regarding the renewal of the existing contract.

Name	Description	Inception	Expiration	Division
Anthem	Medical HMO & PPO	January 1, 2023	December 31, 2023	Health, Wellness, & Buyback
Kaiser	Medical HMO	January 1, 2023	December 31, 2023	Health, Wellness, & Buyback
SCAN	Medical HMO	January 1, 2023	December 31, 2023	Health, Wellness, & Buyback
United Healthcare	Medical HMO	January 1, 2023	December 31, 2023	Health, Wellness, & Buyback
Delta Dental	Dental PPO and HMO	January 1, 2023	December 31, 2023	Health, Wellness, & Buyback
Anthem Blue View Vision	Vision Services Contract	January 1, 2023	December 31, 2023	Health, Wellness, & Buyback
Experience Institute, LLC	Learning Experience Program Design and Facilitation Services	N/A	N/A	Human Resources
Axiom Investors LLC	Active Growth Non-U.S. Emerging Markets Equities	January 1, 2022	December 31, 2022	Investments
BlackRock Institutional Trust Company, N.A.	Multi Passive Index Portfolio Management	November 1, 2022	October 31, 2027	Investments

LACERS' ETHICAL CONTRACT COMPLIANCE REPORT NOTIFICATION TO THE BOARD

Name	Description	Inception	Expiration	Division
RhumbLine Advisers Limited Partnership	Multi Passive Index Portfolio Management	November 1, 2022	October 31, 2027	Investments
State Street Global Advisors Trust Company	Multi Passive Index Portfolio Management	November 1, 2022	October 31, 2027	Investments
Principal Global Investors, LLC	Active U.S. Mid Cap Core Equities	July 1, 2014	June 30, 2023	Investments
Dimensional Fund Advisors, LP	Active Non-U.S. Equities Emerging Markets Value	July 1, 2014	June 30, 2023	Investments
Institutional Shareholder Services Inc.	Proxy Voting Analysis Services	March 1, 2018	February 28, 2023	Investments
Copeland Capital Management, LLC	Active U.S. Small Cap Core Equities	August 1, 2020	July 31, 2023	Investments
Segall Bryant & Hamill, LLC	Active U.S. Small Cap Value Equities	August 1, 2020	July 31, 2023	Investments
Box, Inc.	Retirement Application Portal Custom Consulting Services	December 1, 2021	November 30, 2022	Systems
PensionX	Website Design and Support Services	April 1, 2019	April 30, 2023	Systems
Seva, LLC	Knowledge Base Development	N/A	N/A	Retirement Services

LACERS' ETHICAL CONTRACT COMPLIANCE REPORT NOTIFICATION TO THE BOARD

ACTIVE RFPs

Description	Respondents	Inception	Expiration	Division
Medical Plans		March 15, 2023	April 28, 2023	Health, Wellness, & Buyback





REPORT TO BOARD OF ADMINISTRATION

From: Neil M. Guglielmo, General Manager

Milm. Dugliching

MEETING: MARCH 14, 2023 ITEM: IV – C

SUBJECT: EDUCATION AND TRAVEL EXPENDITURE REPORT FOR THE QUARTER ENDING DECEMBER 31, 2022

ACTION: CLOSED: CONSENT: RECEIVE & FILE:

Recommendation

That the Board receive and file this report.

Executive Summary

A report of Board and staff education and travel expenditures is provided to the Board on a quarterly basis pursuant to the Board Education and Travel Policy. The Department budgeted a total of \$204,980.00 for travel, training and educational expenses in Fiscal Year 2022-2023. As of the quarter ending December 31, 2022, the Department has incurred a total of \$43,724.04 or 21.3% of the budgeted funds, as indicated in the table below:

	E	FY 2022-23		Quarte	er E	nding 12	/31/	2022	Year-To-Date			
	Budget		Travel		Training		Total Amount		Total Amount		Budget %	
Board	\$	44,220.00	\$	3,326.21	\$!	5,300.00	\$	8,626.21	\$	12,286.24	27.8%	
Staff	\$	76,210.00	\$	8,168.60	\$	1,405.00	\$	9,573.60	\$	10,707.32	14.0%	
Investment Administration	\$	84,550.00	\$	9,791.94	\$	293.36	\$	10,085.30	\$	20,730.48	24.5%	
Total	\$	204,980.00	\$	21,286.75	\$	6,998.36	\$	28,285.11	\$	43,724.04	21.3%	

Attachment 1 details the travel and training expenditures for Board and staff as of the quarter ending December 31, 2022.

Prepared By: Jo Ann Peralta, Departmental Chief Accountant III

NMG/TB/JP

Attachment 1: Education and Travel Expenditure Report for Period July 1, 2022 to December 31, 2022

BOARD Meeting: 03/14/23 Item IV - C Attachment 1

LOS ANGELES CITY EMPLOYEES' RETIREMENT SYSTEM BOARD MEMBERS' EDUCATION AND RELATED TRAVEL EXPENDITURE REPORT FOR THE PERIOD JULY 1, 2022 TO DECEMBER 31, 2022

NAME	ORGANIZATION	CONFERENCE TITLE	LOCATION	START DATE	END DATE	REGISTRATION	AIRFARE	LODGING	OTHER TRAVEL EXP.	TOTAL EXPENSE
NILZA R SERRANO	INVESTMENT DIVERSITY ADVISORY COUNCIL (IDAC)	INVESTMENT DIVERSITY ADVISORY COUNCIL (IDAC) NATIONAL SUMMIT	ATLANTA, GA	09/13/22	09/15/22	-	539.19	397.86	408.72	\$ 1,345.77
MARIA ELIZABETH LEE ¹	INSTITUTIONAL LIMITED PARTNERS ASSOCIATION (ILPA)	PRVATE EQUITY FOR THE TRUSTEE	SAN FRANCISCO, CA	09/27/22	09/29/22	1,499.00	12.00	583.26	220.00	2,314.26
MARIA ELIZABETH LEE ²	PENSION REAL ESTATE ASSOCIATION (PREA)	PREA's 32ND ANNUAL INSTITUTIONAL INVESTOR CONFERENCE	WASHINGTON, DC	10/18/22	10/21/22	150.00	12.00	1,238.01	357.55	1,757.56
THUY HUYNH	INSTITUTIONAL INVESTOR	ESG & SUSTAINABLE RETURNS FORUM 2022	NEW YORK, NY	10/24/22	10/26/22	-	546.53	589.92	432.20	1,568.65
BOARD N	IEMBERS' EDUCATION AND REL	ATED TRAVEL EXPENDITURES	FOR THE 1ST QUARTER		09/30/22:	\$ 1,499.00	\$ 551.19	\$ 981.12	\$ 628.72	\$ 3,660.03
BOARD M	EMBERS' EDUCATION AND RELA	TED TRAVEL EXPENDITURES	FOR THE 2ND QUARTER	RENDING	12/31/22:	\$ 150.00	\$ 558.53	\$ 1,827.93	\$ 789.75	\$ 3,326.21
BOARD M	EMBERS' EDUCATION AND RELA	TED TRAVEL EXPENDITURES	FOR THE 3RD QUARTER		03/31/23:	\$-	\$-	\$-	\$-	\$-
BOARD N	IEMBERS' EDUCATION AND RELA	ATED TRAVEL EXPENDITURES	FOR THE 4TH QUARTER	RENDING	06/30/23:	\$-	\$-	\$-	\$-	\$-
	YTD TRAVEL EXPENDITURES /	ANNUAL BUDGET FOR BOARD	EDUCATION AND TRAV	EL (AMOU	NT & %):	\$6,986	.24	\$30,0	00.00	23.3%
YTD BOARD	MEMBERS' TRAVEL EXPENDITUI	RES / ANNUAL BUDGET FOR AL	L DEPARTMENT TRAVE	L (AMOU	NT & %):	\$6,986	.24	\$147,3	98.00	4.7%

¹Airline credit of \$220.39 was used to pay the airfare. ²Airline credit of \$670.39 was used to pay the airfare.

LOS ANGELES CITY EMPLOYEES' RETIREMENT SYSTEM STAFF EDUCATION AND RELATED TRAVEL EXPENDITURE REPORT FOR THE PERIOD JULY 1, 2022 TO DECEMBER 31, 2022

NAME	ORGANIZATION	CONFERENCE TITLE	LOCATION	START DATE	END DATE	REGISTRATION	AIRFARE	LODGING	OTHER TRAVEL EXP.	TOTAL EXPENSE
BRIAN CHA	ILEVI RAY & SHOUP (LRS)	PENSIONGOLD TEAMING CONFERENCE 2022	Springfield, IL	10/03/22	10/06/22	\$ 900.00	\$ 857.97	\$ 427.50	\$ 422.17	2,607.64
LAUREN MCCALL	I EVI RAY & SHOUP (LRS)	PENSIONGOLD TEAMING CONFERENCE 2022	SPRINGFIELD, IL	10/03/22	10/06/22	\$-	\$ 857.97	\$ 427.50	\$ 129.00	1,414.47
RYAN INTAL	ILEVI RAY & SHOUP (LRS)	PENSIONGOLD TEAMING CONFERENCE 2022	SPRINGFIELD, IL	10/03/22	10/06/22	\$-	\$ 857.97	\$ 427.50	\$ 326.16	1,611.63
JOSHUA GELLER	INSTITUTIONAL LIMITED PARTNERS ASSOCIATION (ILPA)		WASHINGTON, DC	10/11/22	10/14/22	\$ 499.00	\$ 689.20	\$ 1,127.64	\$ 219.02	2,534.86
то	TAL STAFF EDUCATION AND RELA	TED TRAVEL EXPENDITURES F	OR THE 1ST QUAR	TER ENDIN	G 09/30/22:	\$-	\$-	\$-	\$-	\$-
TO [.]	AL STAFF EDUCATION AND RELA	TED TRAVEL EXPENDITURES FO	OR THE 2ND QUAR		G 12/31/22:	\$ 1,399.00	\$ 3,263.11	\$ 2,410.14	\$ 1,096.35	\$ 8,168.60
TO [.]	AL STAFF EDUCATION AND RELA	TED TRAVEL EXPENDITURES FO	OR THE 3RD QUAR	TER ENDIN	G 03/31/23:	\$-	\$-	\$-	\$-	\$-
TO	TAL STAFF EDUCATION AND RELA	TED TRAVEL EXPENDITURES FO	OR THE 4TH QUAR	TER ENDIN	G 06/30/23:	\$-	\$-	\$-	\$-	\$-
YTD TR	AVEL EXPENDITURES / ANNUAL B	UDGET FOR STAFF EDUCATION	AND RELATED TH	RAVEL (AMO	OUNT & %):	\$8,168	B. 60	\$37,0	98.00	22.0%
	YTD STAFF TRAVEL EXPENDITUR	RES / ANNUAL BUDGET FOR ALL	DEPARTMENT TR	RAVEL (AMO	OUNT & %):	\$8,168	8.60	\$147,3	98.00	5.5%

LOS ANGELES CITY EMPLOYEES' RETIREMENT SYSTEM INVESTMENT ADMINISTRATION AND RELATED TRAVEL EXPENDITURE REPORT FOR THE PERIOD JULY 1, 2022 TO DECEMBER 31, 2022

NAME	ORGANIZATION	CONFERENCE TITLE	LOCATION	START DATE	END DATE	REGISTRATION	AIRFARE	LODGING	OTHER TRAVEL EXP.	TOTAL EXPENSE
ROBERT KING	AKSIA CA LLC, MEKETA INVESTMENT GROUP, NEPC, LLC	DUE DILLIGENCE	NEW YORK, NY; WESTWOOD, MA; BOSTON, MA	08/07/22	08/10/22	-	1,522.70	559.74	723.78	2,806.22
JEREMIAH PARAS	BLACKROCK/RUSSELL INVESTMENTS	DUE DILLIGENCE	SAN FRANCISCO, CA; SEATTLE, WA	09/07/22	09/08/22	-	345.20	300.51	487.51	1,133.22
RODNEY JUNE	INVESTMENT DIVERSITY ADVISORY COUNCIL (IDAC)	INVESTMENT DIVERSITY ADVISORY COUNCIL (IDAC) NATIONAL SUMMIT	ATLANTA, GA	09/13/22	09/15/22	-	355.20	397.86	292.45	1,045.51
EDUARDO PARK	CLEARLAKE CAPITAL GROUP	CLEARLAKE'S LIMITED PARTNERS ANNUAL MEETING	DANA POINT, CA	09/14/22	09/14/22	-	-	-	103.12	103.12
ROBERT KING	GENERAL CATALYST	GENERAL CATALYST 2022 ANNUAL MEETING	SAN FRANCISCO, CA	09/15/22	09/15/22	-	173.03	-	75.85	248.88
JAMES WANG	NORTHERN TRUST, CITIGOUP, ABEL NOSER	DUE DILIGENCE	CHICAGO, IL; NEW YORK, NY	09/19/22	09/22/22	-	685.71	957.71	522.73	2,166.15
ELLEN CHEN	PORTFOLIO SUMMIT	ESG WEST SUMMIT	SACRAMENTO, CA	09/26/22	09/27/22	-	299.20	241.90	208.66	749.76
EDUARDO PARK ¹	ASANA PARTNERS	ASANA PARTNERS ANNUAL MEETING	ATLANTA, GA	09/27/22	09/29/22	-	431.69	-	410.76	842.45
RODNEY JUNE	ASSOCIATION OF INVESTMENT MANAGEMENT SALES (AIMSE); THE ASSOCIATION OF ASIAN AMERICAN INVESTMENT MANAGERS (AAAIM)	RIDING THE WINDS OF CHANGE; ELEVATE 2022 CREATING OPPORTUNITIES IN TIMES OF UNCERTAINTY	CHICAGO, IL; NEW YORK, NY	09/27/22	09/30/22	-	509.05	876.82	164.00	1,549.87
RODNEY JUNE	GCM GROSVERNOR	2022 SEM CONFERENCE: EXPANDING ALTERNATIVES	CHICAGO, IL	10/11/22	10/13/22	-	277.20	351.03	211.00	839.23
CLARK HOOVER	EURAZEO; BIOSPRINGS; THE ALLOCATOR & BLOOMBERG	MEETINGS - EURAZEO; BIOSPRING; THE ALLOCATOR PRIZES; BLOOMBERG INVESTS	NEW YORK, NY	10/10/22	10/13/22	-	919.20	1,154.89	414.34	2,488.43
EDUARDO PARK	FRANCISCO PARTNERS	FRANCISCO PARTNERS INVESTOR CONFERENCE	LAGUNA BEACH, CA	10/12/22	10/12/22	-	-	-	63.88	63.88

LOS ANGELES CITY EMPLOYEES' RETIREMENT SYSTEM INVESTMENT ADMINISTRATION AND RELATED TRAVEL EXPENDITURE REPORT FOR THE PERIOD JULY 1, 2022 TO DECEMBER 31, 2022

NAME	ORGANIZATION	CONFERENCE TITLE	LOCATION	START DATE	END DATE	REGISTRATION	AIRFARE	LODGING	OTHER TRAVEL EXP.	TOTAL EXPENSE
ELLEN CHEN	COPELAND CAPITAL MANAGEMENT LLC; ESG INVESTMENT	COPELAND CAPITAL (DUE DILIGENCE); ESG INVESTENT CONFERENCE	CONSHOHOCKEN, PA; BROOKLYN NEW YORK, NY	10/29/22	11/03/22	-	558.27	1,054.40	604.21	2,216.88
ROBERT KING	STELLEX CAPITAL MANAGEMENT; PALLADIUM FOULTY PARTNERS	STELLEX CAPITAL MANAGEMENT ANNUAL LP MEETING; PALLADIUM EQUITY PARTNERS ANNUAL MEETING	NEW YORK, NY	11/01/22	11/03/22		584.20	569.28	375.74	1,529.22
CLARK HOOVER	INSTITUTIONAL LIMITED PARTNERS ASSOCIATION (ILPA)	ILPA SUMMIT 2022	NEW YORK, NY	11/07/22	11/10/22	-	685.99	897.00	402.22	1,985.21
RODNEY JUNE ²	KPS CAPITAL PARTNERS, LP	2022 KPS ANNUAL INVESTOR MEETING (DUE DILIGENCE)	KEY BISCAYNE MIAMI, FL	11/07/22	11/10/22		345.20		163.89	509.09
EDUARDO PARK		2022 INVESCO REAL ESTATE GLOBAL CLIENT CONFERENCE	LA JOLLA, CA	11/15/22	11/17/22		-		160.00	160.00
	INVESTMENT A	DMINISTRATION TRAVEL EXPEND	TURES FOR THE 1ST QU	ARTER ENDI	NG 09/30/22:	\$-	\$ 4,321.78	\$ 3,334.54	\$ 2,988.86	\$ 10,645.18
	INVESTMENT A	DMINISTRATION TRAVEL EXPENDI	TURES FOR THE 2ND QUA	ARTER ENDI	NG 12/31/22:	\$-	\$ 3,370.06	\$ 4,026.60	\$ 2,395.28	\$ 9,791.94
		DMINISTRATION TRAVEL EXPENDI				•	\$-	\$-	\$-	\$-
							\$ -	\$ -	\$ -	\$ -
YIDT	RAVEL EXPENDITURES / ANNUAL BU					\$20,437 \$20,437		\$80,3	398.00	25.5% 13.9%
	THE INVESTMENT ADMIN. TRAVEL	EXTENDITORES / ANNOAE BODGET	TONALE DEFAILTMENT			φ 2 0,437	.12	φ147,	330.00	13.9%

¹LACERS received reimbursement for all related travel expenses from Asana Partners.

²Lodging was paid by the sponsor.

LOS ANGELES CITY EMPLOYEES' RETIREMENT SYSTEM BOARD MEMBERS' VIRTUAL EDUCATION EXPENDITURE REPORT JULY 1, 2022 TO DECEMBER 31, 2022

NAME	VIRTUAL CONFERENCE OR TRAINING COURSE	PMT DATE		AMOUNT		TOTAL
S SOHN ¹	HARVARD UNIVERSITY - Behavioral Economics-Virtual_10/10/22-10/21/22	07/14/22	\$	5,250.00		
J SIDLEY	CALAPRS - Trustees' Round Table Ticket_10/28/22	10/19/22		50.00		
	2nd Quarter Subtotal		\$	5,300.00	\$	5,300.00
FY 2023 TOTAL						5,300.00

LOS ANGELES CITY EMPLOYEES' RETIREMENT SYSTEM STAFF VIRTUAL EDUCATION EXPENDITURE REPORT JULY 1, 2022 TO DECEMBER 31, 2022

NAME	VIRTUAL CONFERENCE OR TRAINING COURSE	PMT DATE	AMOUNT	TOTAL
L LI	GFOA (US BANK PACARD) - GFOA Fundamentals Vitual Forum 07/11-15/22	08/12/22	\$ 149.00	
C KURIMOTO	GFOA (US BANK PACARD) - GFOA Fundamentals Vitual Forum 07/11-15/22	08/12/22	149.00	
A DE RIVERA	CALAPRS - Virtual Attorney's Rountable 09/23/22	10/03/22	50.00	
A FREEDMAN	CALAPRS - Virtual Attorney's Rountable 09/23/22	10/03/22	50.00	
S CHEUNG	CALAPRS - Virtual Attorney's Rountable 09/23/22	10/03/22	50.00	
N PAUL	NNA - Notary Online Training 09/01/22 - 10/31/22	10/19/22	685.72	
	1st Quarter Subtotal		\$ 1,133.72	\$ 1,133.72
M BAHAMON	CALAPRS - Virtual Compliance Round Table 10/25/22	10/07/22	50.00	
M REJUSO	THE 2022 IIA LA Conf: Championing Change 10/17/22-10/19/22	10/31/22	725.00	
L LI	GFOA (US BANK PACARD) - Art of Budget Communications 11/28/22 -11/30/22	12/13/22	315.00	
C KURIMOTO	GFOA (US BANK PACARD) - Art of Budget Communications 11/28/22 -11/30/22	12/13/22	315.00	
	2nd Quarter Subtotal		\$ 1,405.00	\$ 1,405.00
	FY 2023 TOTAL			\$ 2,538.72

LOS ANGELES CITY EMPLOYEES' RETIREMENT SYSTEM INVESTMENT STAFF VIRTUAL EDUCATION EXPENDITURE REPORT JULY 1, 2022 TO DECEMBER 31, 2022

NAME	VIRTUAL CONFERENCE OR TRAINING COURSE	PMT DATE	AMOUNT	T	OTAL	
E CHEN	Women in Institutional/LACERS - WIIIN's 6TH ANNUAL LUNCHEON 10/12/22	10/06/22	85.00			
E CHEN	PRI in Person and Online 2022_11/30/22 - 12/02/22	09/13/22	208.36			
2nd Quarter Subtotal \$ 293.36						
FY 2023 TOTAL						

¹Training cost is net of refund amount received in the amount of \$2,250.

Item No: <u>V-A</u>

MINUTES OF THE REGULAR MEETING BOARD OF ADMINISTRATION LOS ANGELES CITY EMPLOYEES' RETIREMENT SYSTEM

In accordance with Government Code Section 54953, subsections (e)(1) and (e)(3), and in light of the State of Emergency proclaimed by the Governor on March 4, 2020 relating to COVID-19 and ongoing concerns that meeting in person would present imminent risks to the health or safety of attendees and/or that the State of Emergency continues to directly impact the ability of members to meet safely in person, the LACERS Board of Administration's January 10, 2023 meeting will be conducted via telephone and/or videoconferencing.

February 14, 2023

10:00 a.m.

PRESENT via Videoconferencing:	President: Vice President:	Nilza R. Serrano Elizabeth Lee
	Commissioners:	Annie Chao Thuy Huynh Janna Sidley Sung Won Sohn Michael R. Wilkinson
	Legal Counselor:	Anya Freedman
	Manager-Secretary:	Neil M. Guglielmo
	Executive Assistant:	Ani Ghoukassian

The Items in the Minutes are numbered to correspond with the Agenda.

L

PUBLIC COMMENTS AND GENERAL PUBLIC COMMENTS ON MATTERS WITHIN THE BOARD'S JURISDICTION AND COMMENTS ON ANY SPECIFIC MATTERS ON THE AGENDA – THIS WILL BE THE ONLY OPPORTUNITY FOR PUBLIC COMMENT – PRESS *9 TO RAISE HAND DURING PUBLIC COMMENT PERIOD – President Serrano asked if any persons wanted to make a general public comment to which there was no response.

II

BOARD PRESIDENT VERBAL REPORT – President Serrano wished everyone a Happy Valentine's Day.

GENERAL MANAGER VERBAL REPORT

- A. REPORT ON DEPARTMENT OPERATIONS Neil M. Guglielmo, General Manager, advised the Board of the following items:
 - LACERS Active Member Commissioner Election
 - Department Emergency Plan and Continuity Of Operations Plan
 - Emergency Preparedness Intranet Site
 - Times Space Decommissioning
 - 115 Trust Financial Statements
 - LACERS HQ Updates
 - Retirement Services Updates
 - Health Benefits Administration Updates
- B. UPCOMING AGENDA ITEMS Neil M. Guglielmo, General Manager, advised the Board of the following items:
 - February 28, 2023 Benefits Administration Committee: Benefits Administration Resource Needs
 - February 28, 2023 Governance Committee: Continuation of the Triennial Policy Review
 - February 28, 2023 Board: Designation of Location for Regular LACERS Board and Committee Meetings effective March 14, 2023, 2022 Annual report on LACERS Organizational Diversity Survey, and Semi-Annual on Business Plan Initiatives

IV

RECEIVE AND FILE ITEMS

- A. ETHICAL CONTRACT COMPLIANCE REPORT NOTIFICATION TO THE BOARD This report was received by the Board and filed.
- B. BENEFITS PAYMENTS APPROVED BY GENERAL MANAGER This report was received by the Board and filed.
- C. LEGISLATIVE UPDATE FOR FEBRUARY 2023 This report was received by the Board and filed.
- D. 977 N. BROADWAY PROJECT REPORT FOR THE QUARTER ENDING DECEMBER 31, 2022 – This report was received by the Board and filed.

V

CONSENT ITEM(S)

Commissioner Chao moved approval of Consent Items V-A and V-B, seconded by Vice President Lee, and adopted by the following vote: Ayes, Commissioners Chao, Huynh, Sidley, Sohn, Wilkinson, Vice President Lee, and President Serrano -7; Nays, None.

- A. APPROVAL OF MINUTES FOR THE REGULAR MEETING OF JANUARY 10, 2023 AND POSSIBLE BOARD ACTION
- B. FINDINGS TO CONTINUE TELECONFERENCE MEETINGS AND DETERMINATION THAT COVID-19 STATE OF EMERGENCY CONTINUES TO DIRECTLY IMPACT THE ABILITY OF MEMBERS TO MEET SAFELY IN PERSON AND POSSIBLE BOARD ACTION

CONTINUE HOLDING LACERS BOARD AND COMMITTEE MEETINGS VIA TELECONFERENCE AND/OR VIDEOCONFERENCE

RESOLUTION 230214-A

WHEREAS, LACERS is committed to preserving public access and participation in meetings of the Board of Administration; and

WHEREAS, all LACERS Board and Committee meetings are open and public, as required by the Ralph M. Brown Act (Cal. Gov. Code 54950 – 54963), so that any member of the public may attend and participate as the LACERS Board and Committees conduct their business; and

WHEREAS, the Brown Act, Government Code Section 54953(e), makes provisions for remote teleconferencing participation in meetings by members of a legislative body, subject to the existence of certain conditions; and

WHEREAS, the COVID-19 State of Emergency proclaimed by the Governor on March 4, 2020 remains active; and

WHEREAS, on October 12, 2021, the Board met via teleconference and determined by majority vote, pursuant to Government Code Section 54953(e)(1)(B)-(C), that due to the COVID-19 State of Emergency, meeting in person would present imminent risks to the health or safety of attendees; and

WHEREAS, the Board has reconsidered the circumstances of the State of Emergency; and

WHEREAS, COVID-19 remains a public health concern in Los Angeles, with substantial or high community transmission;

NOW THEREFORE, BE IT RESOLVED that pursuant to Government Code Section 54953(e)(1)(B)-(C), the Board finds that holding Board and Committee meetings in person would present imminent risks to the health or safety of attendees.

BE IT FURTHER RESOLVED that pursuant to Government Code Section 54953(e)(3)(A) and (B)(i), the Board finds that the COVID-19 State of Emergency continues to directly impact the ability of Board and Committee members to meet safely in person.

VI

BOARD/DEPARTMENT ADMINISTRATION

A. REVIEW OF SAFETY STANDARDS FOR A RETURN TO IN-PERSON MEETINGS AND SERVICES AND POSSIBLE BOARD ACTION – Isaias Cantu, Senior Management Analyst II,

presented and discussed this item with the Board for 25 minutes. After discussion, Vice President Lee moved approval of the following Resolution:

LOS ANGELES CITY EMPLOYEES' RETIREMENT SYSTEM (LACERS) BOARD MEETING SAFETY STANDARDS

RESOLUTION 230214-B

WHEREAS, on March 4, 2020, the Mayor executed a "Declaration of Local Emergency" based on conditions of disaster or of extreme peril to the safety of persons and property that had arisen both internationally and within the United States, including throughout the City of Los Angeles, as a result of the introduction of the novel coronavirus (COVID-19), a novel communicable disease, which was first detected in 2019;

WHEREAS, on October 6, 2021, City Council adopted Ordinance No. 187219 requiring proof of vaccination with a COVID-19 vaccine to enter certain indoor public locations, large events, and City buildings to promote the health, safety, and welfare of its workers, contractors, and the public and to encourage vaccination, by requiring proof of full vaccination with a COVID-19 vaccine;

WHEREAS, on December 14, 2021, the LACERS Board adopted the COVID-19 Board Meeting Safety Standards to protect the health and safety of individuals participating in or attending in-person meetings conducted by the LACERS Board and all Committees of the Board;

WHEREAS, the circumstances and conditions that existed in 2020 and 2021 described in Section 8.22 of the Los Angeles Administrative Code that warranted the "Declaration of Local Emergency" of March 4, 2020, City Council Ordinance No. 187219 in October of 2021, and the adoption of the COVID-19 Board Meeting Safety Standards, have adjusted to a level currently manageable by the regularly constituted branches and departments of the City government;

WHEREAS, the Board has been meeting remotely due to the Governor's Executive Order N-29-20 suspending Brown Act teleconferencing requirements and that Executive Order is set to expire,

WHEREAS, Assembly Bill 361 was passed in September 2021 to extend continued flexibility for remote meetings during the COVID-19 State of Emergency or when the Board finds that COVID-19 continues to directly impact the ability of members to meet safely in person;

WHEREAS, beginning January 1, 2023, Assembly Bill 2449 provides additional but limited options and new rules for teleconferencing under the Brown Act that were outlined to the Board by the City Attorney on November 8, 2022;

WHEREAS, on December 6, 2022, the Mayor submitted a resolution to Council recommending that the City Council terminate the local emergency of March 4, 2020, effective February 1, 2023;

WHEREAS, on December 7, 2022, City Council adopted the Mayor's recommendation terminating the local emergency effective February 1, 2023;

WHEREAS, on February 3, 2023, the City updated the City of Los Angeles COVID-19 Workplace Safety Standards (Revised February 3, 2023) upon which the LACERS COVID-19 Board Meeting Safety Standards were based; and,

WHEREAS, City departments are subject to the requirements set forth by the February 1, 2023 "Revised COVID-19 City Updates Memo" and the City of Los Angeles COVID-19 Workplace Safety Standards (Revised February 3, 2023);

NOW, THEREFORE, BE IT RESOLVED, that the Board:

- Authorize LACERS General Manager to apply the City of Los Angeles COVID-19 Workplace Safety Standards (Revised February 3, 2023) at LACERS Headquarters located at 977 N. Broadway and rescind the Board's previously adopted LACERS COVID-19 Board Meeting Standards;
- Direct LACERS General Manager to take necessary actions to apply the February 1, 2023 "Revised COVID-19 City Updates Memo" and the City of Los Angeles COVID-19 Workplace Safety Standards (Revised February 3, 2023) at 977 N. Broadway; and,
- 3. Authorize LACERS General Manager to make necessary updates to LACERS application of the City of Los Angeles COVID-19 Workplace Safety Standards based on changes in federal, state, and local regulatory mandates, including City ordinances on an ongoing basis.

Which motion was seconded by Commissioner Sidley, and adopted by the following vote: Ayes, Commissioners Chao, Huynh, Sidley, Sohn, Wilkinson, Vice President Lee, and President Serrano -7; Nays, None.

Commissioner Sidley left the Regular meeting at 10:53 a.m.

VII

INVESTMENTS

- A. CHIEF INVESTMENT OFFICER VERBAL REPORT INCLUDING DISCUSSION ON THE PORTFOLIO EXPOSURE TO GLOBAL EVENTS Rod June, Chief Investment Officer, reported on the portfolio value of \$21.6 billion as of February 13, 2023. Mr. June discussed the following items:
 - FTX exposure, which is held in a private equity fund, is valued at approximately \$200,000 as of September 30, 2023
 - Adani equity and bond exposure is approximately \$4 million
 - Mr. June attending the Women's Forum sponsored by NASP in Philadelphia
 - Mr. June shared that the current Russian exposure for LACERS is 1.4 basis points.
- B. REVIEW OF LACERS 2021 PRINCIPLES FOR RESPONSIBLE INVESTMENT ANNUAL TRANSPARENCY AND ASSESSMENT REPORTS Ellen Chen, Investment Officer II, presented this item to the Board. The report was then received by the Board and filed.
- C. NOTIFICATION OF COMMITMENT OF UP TO \$40 MILLION IN NB PARTNERS FUND IV, LP – This report was received by the Board and filed. VIII

DISABILITY RETIREMENT APPLICATION(S)

A. ADOPTION OF FINDINGS OF FACT FOR HAGOP TCHAKERIAN AND POSSIBLE BOARD ACTION – Carol Rembert, Benefits Analyst, provided the Board with a brief report on this item. Vice President Lee moved approval, seconded by Commissioner Chao, and adopted by the following vote: Ayes, Commissioners Chao, Huynh, Sohn, Wilkinson, Vice President Lee, and President Serrano -6; Nays, None.

President Serrano recessed the Regular Meeting at 11:12 a.m. to convene in Closed Session.

B. CLOSED SESSION PURSUANT TO GOVERNMENT CODE SECTION 54957(b) TO CONSIDER THE DISABILITY RETIREMENT APPLICATION OF SHANNON WILLIAMS AND POSSIBLE BOARD ACTION

President Serrano reconvened the Regular Meeting at 11:14 a.m. and announced that the Board unanimously approved the Disability Retirement Application of Shannon Williams.

IX

OTHER BUSINESS – Commissioner Wilkinson announced that Retired Deputy City Attorney Mary Jo Curwen passed away on January 26, 2023.

Х

NEXT MEETING: The next Special meeting of the Board is scheduled for Wednesday, February 22, 2023 at 9:00 a.m., and the next Regular meeting of the Board is scheduled for Tuesday, February 28, 2023, at 10:00 a.m. via telephone and/or videoconferencing. Please continue to view the LACERS website for updated information on public access to Board meetings while response to public health concerns relating to the novel coronavirus continue.

XI

ADJOURNMENT – There being no further business before the Board, President Serrano adjourned the Meeting at 11:16 a.m.

Nilza R. Serrano President

Neil M. Guglielmo Manager-Secretary

Agenda o	of: Mar	. 14.	2023

Item No: <u>V-A</u>

MINUTES OF THE SPECIAL MEETING BOARD OF ADMINISTRATION LOS ANGELES CITY EMPLOYEES' RETIREMENT SYSTEM

In accordance with Government Code Section 54953, subsections (e)(1) and (e)(3), and in light of the State of Emergency proclaimed by the Governor on March 4, 2020 relating to COVID-19 and ongoing concerns that meeting in person would present imminent risks to the health or safety of attendees and/or that the State of Emergency continues to directly impact the ability of members to meet safely in person, the LACERS Board of Administration's February 22, 2023 meeting will be conducted via telephone and/or videoconferencing.

February 22, 2023

9:05 a.m.

PRESENT via Videoconferencing:	President: Vice President:	(Left at 12:55 p.m.)	Nilza R. Serrano Elizabeth Lee
	Commissioners:	(Left at 11:37 a.m.)	Annie Chao Thuy Huynh Sung Won Sohn Michael R. Wilkinson
	Legal Counselor:		Gina Di Domenico
	Manager-Secretary:		Neil M. Guglielmo
	Executive Assistant:		Ani Ghoukassian
ABSENT:	Commissioner:		Janna Sidley

The Items in the Minutes are numbered to correspond with the Agenda.

L

PUBLIC COMMENTS AND GENERAL PUBLIC COMMENTS ON MATTERS WITHIN THE BOARD'S JURISDICTION AND COMMENTS ON ANY SPECIFIC MATTERS ON THE AGENDA – THIS WILL BE THE ONLY OPPORTUNITY FOR PUBLIC COMMENT – CALL-IN PARTICIPANTS PRESS *9 TO RAISE HAND DURING PUBLIC COMMENT PERIOD. WEBINAR LINK PARTICIPANTS USE "RAISE HAND" FUNCTION LOCATED AT BOTTOM OF ZOOM SCREEN – President Serrano asked if any persons wanted to make a general public comment to which there was no response.

П

A. OPENING REMARKS BY LACERS BOARD PRESIDENT – President Serrano welcomed all attendees and presenters and provided opening remarks.

B. OPENING REMARKS BY LACERS GENERAL MANAGER – Neil M. Guglielmo, General Manager, welcomed all attendees and presenters and provided opening remarks.

Tiffany Obembe, Senior Benefits Analyst, and Nathan Herkelrath, Benefits Analyst, introduced themselves as the hosts for the Symposium.

- C. A NATIONAL PERSPECTIVE OF STATE AND LOCAL PENSIONS:
 - NATIONAL ASSOCIATION OF STATE RETIREMENT ADMINISTRATORS (NASRA) Alex Brown, Research Manager with NASRA, presented for 30 minutes.
- D. PLAN MATURITY:
 - SEGAL CONSULTING SERVICES Todd Tauzer and Andy Yeung, Vice Presidents and Actuaries, with Segal Consulting, presented for 40 minutes.

Staff and presenters answered questions from attendees regarding Items II-C and II-D.

- E. INVESTMENTS:
 - INTRODUCTION TO ASSET ALLOCATION Carolyn Smith, Partner, with NEPC, LLC, presented for 30 minutes.
 - RESPONSIBLE INVESTMENT WITHIN AN ENVIRONMENTAL, SOCIAL, AND GOVERNANCE FRAMEWORK Mark Green, Senior Relationship Manager, with UNPRI, presented for 30 minutes.
 - LACERS EMERGING MANAGER PROGRAM Rod June, Chief Investment Officer, presented for 20 minutes.

Staff and presenters answered questions from attendees regarding Item II-E.

Commissioner Sohn left the meeting at 11:37 a.m.

President Serrano recessed the meeting for lunch at 11:45 a.m.

LUNCH BREAK

(DURING THE LUNCH BREAK BETWEEN PRESENTATIONS, LACERS WILL DISPLAY A VIDEO HIGHLIGHTING LACERS SERVICES. THE LACERS VIDEO CAN BE ACCESSED ON FEBRUARY 22, 2023 BY CLICKING HERE: https://youtu.be/CcdsFKGNEg4)

President Serrano reconvened the meeting at 12:15 p.m.

Vice President Lee joined the meeting at 12:20 p.m. and left the meeting at 12:55 p.m.

- F. HEALTH AND BENEFITS:
 - THE FUTURE OF MEDICARE AND CONTROLLING HEALTHCARE COSTS; AND WELLNESS Karen Freire, Chief Benefits Analyst, Ju Anderson, Vice President, with Keenan Associates, Ramiro Salas, Director of California Hawaii Group Medicare, with

Kaiser, Dr. Alan Thompson-Byrd, Medicare Director, with Anthem Medicare Advantage, presented for 30 minutes.

- PANEL OF RETIREES Ferralyn Sneed, Chief Benefits Analyst, and Delia Hernandez, Senior Benefits Analyst II, introduced Retired Members Raymond Ciranna, Catherine O'Connor, Ann Seales, and Ricardo Silva. Staff's discussion with the retirees was for 30 minutes.
- MEMBER EXPERIENCE Gabriel Perez, Benefits Analyst, presented for 20 minutes.

Staff and presenters answered questions from attendees regarding II-F.

- G. LACERS VISION AND INITIATIVES Neil M. Guglielmo, General Manager, Todd Bouey, Executive Officer, and Dale Wong-Nguyen, Assistant General Manager, presented for 15 minutes.
- H. CLOSING REMARKS President Serrano closed the meeting in honor of all the members lost to the Covid pandemic

Ш

OTHER BUSINESS – There was no other business.

IV

NEXT MEETING: The next Regular meeting of the Board is scheduled for Tuesday, February 28, 2023, at 10:00 a.m. via telephone and/or videoconferencing. Please continue to view the LACERS website for updated information on public access to Board meetings.

V

ADJOURNMENT – There being no further business before the Board, President Serrano adjourned the Meeting at 2:41 p.m.

Nilza R. Serrano President

Neil M. Guglielmo Manager-Secretary





REPORT TO BOARD OF ADMINISTRATION From: Neil M. Guglielmo, General Manager

Milm. Duglishow

MEETING: MARCH 14, 2023 ITEM: VII-A

SUBJECT: UPDATE ON TELECONFERENCING OPTIONS FOR BOARD MEETINGS UNDER TRADITIONAL BROWN ACT REQUIREMENTS AND NEW PROTOCOLS PURSUANT TO ASSEMBLY BILL 2449, AND POSSIBLE BOARD ACTION

ACTION: CLOSED: CONSENT: RECEIVE & FILE:

Recommendation

That the Board consider the available teleconferencing options and either:

(1) Opt to rely solely on the traditional Brown Act teleconferencing provisions; or

(2) In addition to the traditional Brown Act teleconferencing option, direct staff to implement protocols and enable technology to allow for remote participation under AB 2449's additional but limited options.

Background

In response to the COVID-19 pandemic, Brown Act teleconferencing requirements were suspended in March 2020 by the Governor's Executive Order N-29-20, allowing the Board to meet remotely. As the Executive Order was set to expire, Assembly Bill 361 (AB 361) was passed in September 2021 extending continued flexibility for remote meetings during the COVID-19 State of Emergency (SOE). The Governor lifted the SOE on February 28, 2023, ending the flexibility that LACERS had relied upon to conduct virtual meetings from October 2021 to February 2023.

To prepare the Board for this change, in November 2022, the Public Pensions General Counsel Division of the Office of the City Attorney presented on traditional Brown Act teleconferencing requirements as well as AB 361 protocols, and previewed the new requirements under Assembly Bill 2449 (AB 2449). Staff followed up with a receive and file item at the last meeting on February 28, 2023. *See* Attachments B and C.

Discussion

Effective March 1, 2023, Commissioners may participate remotely only under two California law provisions: 1) traditional Brown Act teleconferencing provisions that existed before the pandemic (see Section A); and 2) new AB 2449 provisions (see Section B). The Sample Board Attendance Flow Chart illustrates how the options under both provisions work together. See Attachment A.

A. Traditional Brown Act Teleconferencing Provisions

As was required pre-pandemic:

- A quorum (four members) must participate from locations within the boundaries of the Board's jurisdiction (City of Los Angeles); and
- The meeting agenda must identify all teleconferencing locations, such as a Commissioners' home, office, or hotel address; and
- At each such location, the agenda must be posted in advance, in a place freely accessible to the public; and
- During the meeting, the public must be allowed access to the teleconference location.

If the Board were to adopt recommendation #1, LACERS and those Commissioners wishing to participate remotely would need to follow these requirements.

B. AB 2449

AB 2449 offers very limited ability to participate remotely, while requiring staff to implement new protocols and technology that are challenging to monitor. If the Board were to adopt recommendation #2, LACERS would need to follow the requirements set out in Sections A and B of this Report, as illustrated by the Sample Board Attendance Flow Chart (Attachment A).

Quorum—As a threshold matter, a quorum (four members) must participate in person from a singular physical location that is clearly identified on the agenda, open to the public, and situated within the Board's jurisdiction—e.g. the Boardroom.

Audio/visual technology requirements

- 1. The public must be allowed:
 - access to the meeting via two-way audio, to listen and provide public comment; and
 - the ability to visually observe the meeting via video-enabled livestream.

[Note: The use of Zoom as a two-way audiovisual platform will remain reserved for Commissioners, presenters, and staff to discuss agendized items.]

- 2. If there is any disruption within LACERS' control that prevents broadcasting the meeting or public comment, then the Board cannot take further action until these functions are restored.
- 3. Commissioners must keep their audio and video on during the meeting.

Limited circumstances—Assuming the in-person quorum count is met for the particular meeting, and both audio and visual access to the meeting is enabled, then a limited number of Commissioners (no more than three) may participate remotely under two circumstances:

1. For "just cause"—by notifying the Board at the earliest opportunity (as late as the beginning of the meeting) and providing a general description of the circumstances justifying virtual attendance:

- childcare or caregiving need;
- contagious illness;
- physical or mental disability; or
- traveling while on official business for the Board or other state or local agency.

Board action is not required to receive and file "just cause" notification.

2. Due to "<u>emergency circumstances</u>"—by requesting the Board allow the Commissioner's virtual attendance and providing a general description of the emergency circumstances (*e.g.* physical or family medical emergency, described in 20 words or less without disclosing any personal medical information, diagnosis or disability). Board action (majority vote) is required to approve the request.

It will be up to each Commissioner to give "just cause" notice or make an "emergency circumstances" request for each meeting they wish to attend remotely. This process is more onerous for Commissioners and staff than the previous AB 361 protocol where staff prepared a report and resolution for Board action every 30 days or fewer.

Limited number of virtual attendances—Remote participation, whether for "just cause" or due to "emergency circumstances", cannot exceed three consecutive months or twenty-percent (20%) of regular meetings per calendar year (*i.e.* four meetings in 2023). Of the four meetings, no more than two may be for "just cause".

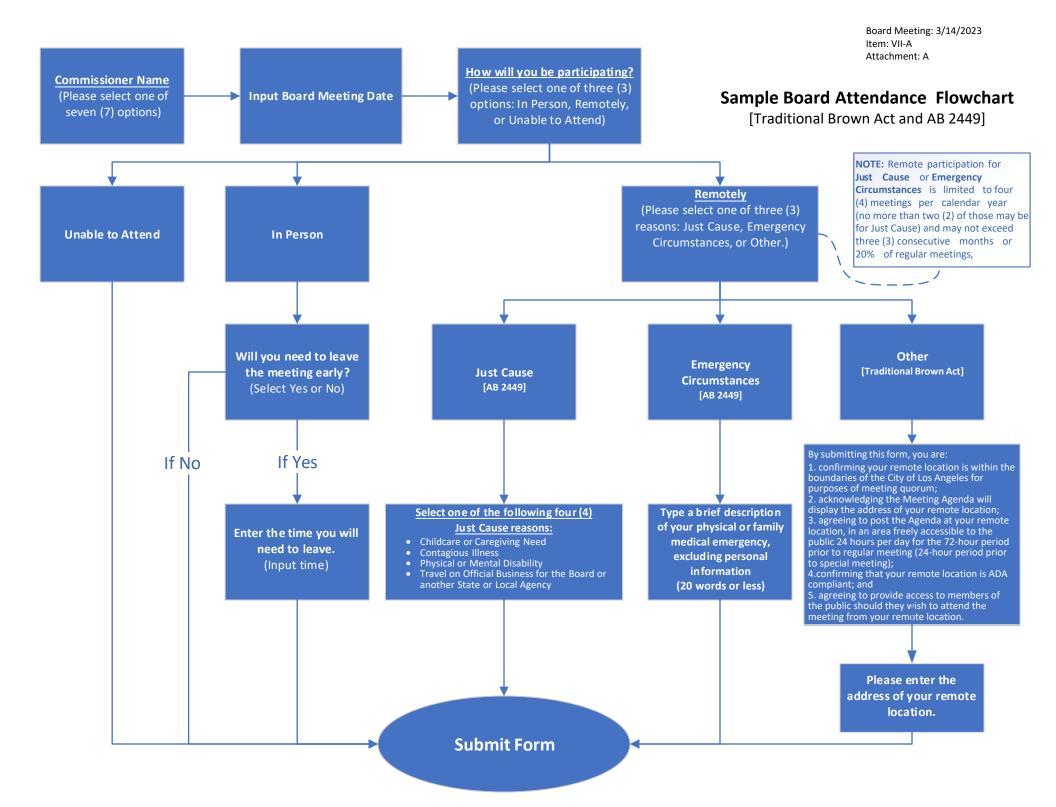
Disclosure—A Commissioner participating by videoconference must disclose whether a person over 18 is present in the room with them and the general nature of their relationship.

Strategic Plan Impact Statement

The Board's action on this item aligns with the LACERS Strategic Plan Board Governance Goal to uphold good governance practices which affirm transparency, accountability, and fiduciary duty.

Attachments: A. Sample Board Attendance Flow Chart

- B. February 28, 2023 Board Report Re Board Meeting Procedures Pursuant to Assembly Bill 2449
- C. November 8, 2022 Board Report Re Update on Teleconferencing Option for Board Meetings Pursuant to Assembly Bill 361 and Assembly Bill 2449





BOARD Meeting: Item: VII-A Attachment: B



REPORT TO BOARD OF ADMINISTRATION

From: Neil M. Guglielmo, General Manager

mitm. Duglicking

MEETING: FEBRUARY 28, 2023 ITEM: IV-D

SUBJECT: BOARD MEETING PROCEDURES PURSUANT TO ASSEMBLY BILL 2449

ACTION: □ CLOSED: □ CONSENT: □ RECEIVE & FILE: ⊠

Recommendation

That the Board receive and file this report.

Executive Summary

In response to the COVID-19 pandemic, Brown Act teleconferencing requirements were suspended in March 2020 by means of the Governor's Executive Order N-29-20, allowing the Board to meet remotely. As the Executive Order was set to expire, Assembly Bill 361 (AB 361) was passed in September 2021 to extend continued flexibility for remote meetings during the COVID-19 State of Emergency.

In October 2022, the Governor announced the COVID-19 State of Emergency will end on February 28, 2023, ending the flexibility for remote meetings afforded by AB 361. In November 2022, to prepare for this change, the Board was presented an additional but limited option to participate in meetings via teleconference under Assembly Bill 2449 (AB 2449).

Discussion

Effective March 1, 2023, Board members will be able to meet remotely only under two California provisions. These are: 1) Brown Act Provisions that existed before the pandemic, and 2) AB 2449 provisions that are effective beginning January 1, 2023 through December 31, 2025. This Report summarizes these provisions and outlines procedures and technical solutions to conduct hybrid in-person/remote Board meetings pursuant to AB 2449.

Attachment 1 compares the requirements to meet remotely under each provision. Visually, teleconferencing requirements under the Brown Act may appear to be less complex. However, in regard to Board agendas: publishing the address of each remote location on the agenda, posting the agenda at each location, and providing public access at each remote location would be a burdensome task.

AB 2449 provides additional but limited options and new rules for teleconferencing and requires the below conditions to be met:

- 1. Having a quorum in-person in the Boardroom;
- 2. Allowing the public access via two-way audio and the ability to visually observe the meeting;
- 3. Commissioners requesting remote participation to establish Just Cause/Emergency Circumstances ("Exceptional Conditions");
- 4. Board approval by majority vote for Commissioners who have requested to participate remotely due to Emergency Circumstances; and,
- 5. Commissioners to follow protocols that may be difficult for staff to monitor from the Boardroom (i.e., Commissioners participating remotely must keep their audio and video on for the duration of the meeting and disclose if any person 18 years or older is in the room and the nature of their relationship).

To manage the thresholds in items 1 and 3 above, staff has prepared a draft survey (see Attachment 2) which will be emailed to Commissioners in advance of Board meetings each month. Responses will be collected and stored. Upon review, the Commission Executive Assistant (CEA) will determine if there will be an in-person quorum and if the Commissioner requesting remote participation is within the "Exceptional Conditions" limits for the calendar year (remote participation cannot exceed three consecutive months or four regular meetings and no more than two meetings for Just Cause). The CEA will also follow up with Commissioners who are requesting remote participation if there is no in-person quorum or if they are no longer eligible due to having reached the annual maximum number of Exceptional Conditions for remote participation.

Staff is aware that Commissioners may not always be able to give notice of remote participation prior to the time the agenda is posted and may on occasion have last-minute requests for teleconferencing on the morning of the meeting. As such, in order to comply with threshold items 2 and 4 above as well as maintain a consistent order of business during each Board meeting:

1. The *Important Message to the Public* section of each agenda will be modified to address how the Board meetings are compliant with AB 2449 audiovisual public access requirements.

Staff intends to provide a combination of audiovisual services, including: the Council Phone system, Zoom, and livestreaming for every Board Meeting. For those not wishing to make public comment, the Council Phone system (audio-only) will provide the ability to listen to the meeting. Zoom two-way audio-only telephone numbers will continue to be provided for those who wish to make public comment. A livestream will provide the public the ability to listen and visually observe the meeting in compliance with AB 2449; video and audio will be enabled in March 2023.

This will:

- Allow remote participation by Commissioners, whether Exceptional Conditions notification is received prior to the agenda being published or the morning of the meeting; and
- Fulfill the requirement to allow the public to visually observe the meeting (note: Members of the public do not need to be "seen" on Zoom).

The use of Zoom as a two-way audiovisual platform remains reserved for Commissioners, presenters, and staff to discuss agendized items.

- 2. The first items of the agenda will be expanded:
 - Rollcall by the CEA to differentiate calling roll for those Commissioners participating onsite and those participating remotely and confirming an in-person quorum;
 - Followed by the Board President announcing "Received and Filed" items, including notifications by eligible Commissioners who intend to participate remotely at a future meeting due to previously approved travel for conference/education; and
 - The Board President taking Commissioner requests for remote participation in that morning's meeting.

Lastly, to address requirement item 5 above, a script will be prepared for the Board President and the CEA to remind Commissioners of their AB 2449 responsibility to keep their audio and video on throughout the meeting and to disclose if a person over 18 years old is present in the room and the general nature of their relationship. It will be communicated immediately after rollcall and upon returning from breaks. If there is any disruption that prevents broadcasting the meeting or public comment, then the Board cannot take further action until it is restored.

Strategic Plan Impact Statement

The Board's action on this item aligns with the LACERS Strategic Plan Board Governance Goal to uphold good governance practices which affirm transparency, accountability, and fiduciary duty.

Prepared By: Julie Guan, Management Analyst, Administration Division

NMG/TB/EA:jg

Attachments: 1. Comparing Requirements to Meet Remotely

2. Draft Board Attendance Survey

Requirements to Meet Remotely

	Brown Act	AB 2449
Quorum	Quorum of Board must participate from locations within the boundaries of the City of Los Angeles.	Quorum of the Board must be present in the Boardroom.
Exceptional Conditions	N/A	Commissioner MUST meet either: 1) Just Cause or 2) Emergency Circumstances
Agendas & Postings	Agenda <u>MUST</u> identify all remote locations (e.g. home address). Agenda to be posted consistent with Brown Act requirements at each remote location.	Agenda is <u>NOT</u> required to identify remote locations. Agenda <u>MUST</u> provide real time public participation options (i.e. phone, Internet).
Locations & the Public	Public <u>MUST</u> be allowed access at each remote location.	Public access is <u>NOT</u> required at each remote location. Remote Commissioner <u>MUST</u> disclose if person 18 years or older is in room, and general relation.

Remote member <u>MUST</u> keep audio and video on for the duration of the Board meeting.

Members of the public <u>MUST</u> be able to visually observe meeting.

Board may <u>NOT</u> take any action if broadcast or public's ability to comment is disrupted.

If <u>ALL</u> the above conditions have been met, the Board President should at the start of the meeting: 1) 'Receive and File' Commissioner remote participation due to 'Just Cause,' and 2) Vote on requests from Commissioner(s) to participate remotely due to 'Emergency Circumstances'.

All remote members may vote. <u>ALL</u> votes taken shall be by rollcall.

Audio / Visual

Board Action

N/A

N/A

All remote members may vote. <u>ALL</u> votes taken shall be by rollcall.

Voting



Board Attendance Survey

1. Select your name*	5. Just Cause
Select your answer	If you selected Just Cause, please select the reason.
2. Attend in Person*	Select your answer 🗸
Will you attend this board meeting in person?	6. Emergency
	If you selected Emergency, please type a brief description excluding personal information (20 words or less).
3. Request Videoconference*	
Will you request to videoconference into this board meeting?	

The survey will guide Commissioners through a series of questions.

Information resulting from the submissions will prompt the CEA to determine if there will be an in-person quorum, and to follow up with Commissioners who are requesting remote participation. OFFICE OF THE CITY ATTORNEY 202 W. FIRST STREET, STE. 500 LOS ANGELES, CA 90012-4401



City Attorney

BOARD Meeting: Item: VII- A Attachment: C

PUBLIC PENSIONS GENERAL COUNSEL (213) 978-6800 TEL WWW.LACITY.ORG/ATTY

ER

Board Mtg.: 11/08/22 Item No.: IX-A

То:	Board of Administration Los Angeles City Employees' Retirement System
From:	Anya Freedman, Assistant City Attorney
Date:	November 8, 2022
Re:	UPDATE ON TELECONFERENCING OPTION FOR BOARD MEETINGS PURSUANT TO ASSEMBLY BILL 361 AND NEW ASSEMBLY BILL 2449
Cc:	Neil Guglielmo, LACERS General Manager

INTRODUCTION

Since March 2020, the Board has been meeting remotely in response to the COVID-19 pandemic. Initially, this was prompted by the City's Safer at Home Order and authorized by the Governor's Executive Order N-29-20 suspending Brown Act teleconferencing requirements. As the Executive Order was set to expire, Assembly Bill 361 (AB 361) was passed in September 2021 to extend continued flexibility for remote meetings during the COVID-19 State of Emergency.

This Report will:

- 1. Summarize traditional Brown Act requirements for teleconferencing;
- 2. Revisit the circumstances and findings needed to continue remote meetings under AB 361;
- 3. Address new requirements for teleconferencing with the passage of Assembly Bill 2449 (AB 2449); and
- 4. Lay out limited options for teleconferencing now through the end of 2025.

DISCUSSION

LACERS is committed to public access and participation in meetings of the Board of Administration of the Los Angeles City Employees' Retirement System. All LACERS Board meetings are open and public, as required by the Ralph M. Brown Act (Gov. §§ 54950 – 54963), so that any member of the public may attend and participate as the LACERS Board conducts its business. The Brown Act makes provisions for remote teleconferencing participation in meetings, subject to the existence of certain conditions.

A. Teleconferencing Under the Brown Act

Traditionally, the Brown Act's requirements for teleconferencing have been quite onerous, making the option rarely used by LACERS Commissioners. *See* Gov. § 54953(b). For example:

- A quorum must participate from locations within the boundaries of the agency's jurisdiction;
- The meeting agenda must identify all teleconferencing locations, including Commissioners' home or hotel addresses; and
- At each such location, agendas must be posted and the public must be allowed access.
- B. <u>Remote Meetings Under AB 361</u>

For the past year, LACERS has relied on AB 361 to hold remote meetings by videoconference, balancing the risks posed by COVID-19 against the need for public access. Under AB 361, the Board may continue to hold meetings via video or teleconference without complying with Brown Act's strict requirements during periods officials recommend social distancing, or when: (1) a proclaimed state of emergency remains active; and (2) the Board finds that it continues to directly impact the ability of members to meet safely in person. *See* Gov. §§ 54953(e)(1)(C), 54953(e)(3)(A) and (B)(i).

LACERS' ability to continue relying on AB 361 to hold remote meetings is limited by the following developments:

- The Governor recently announced that he will lift the COVID-19 state of emergency and it will remain active only through February 28, 2023.
- The Board relies on metrics reported in the CDC COVID-19 Data Tracker and specifically looks to Los Angeles County's COVID-19 transmission level¹ to

¹ COVID-19 "transmission level" is presented on a scale of High/Substantial/Moderate/Low. It describes the amount of COVID-19 spread within the County, where "High" is a case rate \geq 100 per 100,000 population; "Substantial" is 50-99; "Moderate" is 10-49; and "Low" is < 10. It is not to be confused with the "Community Level" which is presented on a scale of High/Medium/Low and measures strain on the healthcare system.

ATTORNEYS FOR THE DEPARTMENT OF FIRE AND POLICE PENSIONS • LOS ANGELES CITY EMPLOYEES' RETIREMENT SYSTEM • WATER AND POWER EMPLOYEES RETIREMENT PLAN

support its AB 361 findings. In the past month, the transmission rate has dropped from "High" to "Substantial" with large fluctuations within the "Substantial" range from week to week. CDC updates county metrics on a weekly basis, each Thursday at 5 p.m. We can expect new transmission level data to be published on November 10 and again on November 17, preceding the next LACERS Board meeting on November 22.

Thus, if COVID-19 transmission rates continue to drop, the Board's consideration and findings under AB 361 will likely change even before the state of emergency is lifted; for example, to continue teleconferencing, the Board may find that, considering the totality of circumstances, including a "Moderate" level of COVID-19 transmission, members are unable to meet safely in person.

C. Limited Ability to Participate in Meetings Via Teleconference Under AB 2449 Starting in 2023

Beginning January 1, 2023 until January 1, 2026, AB 2449 provides additional but limited options and new rules for teleconferencing under the Brown Act.

Importantly, a quorum must participate *in person* from a singular physical location that is clearly identified on the agenda, open to the public and situated within the agency's jurisdiction. If this threshold requirement is met for the particular meeting, then a limited number of Commissioners may participate remotely, while keeping both video and audio on, under two circumstances:

- 1. For "just cause"—by notifying the Board at the earliest opportunity (as late as the beginning of the meeting) and providing a general description of the circumstances justifying virtual attendance (*e.g.* childcare or caregiving need, contagious illness, physical or mental disability, or traveling while on official board business); or
- 2. Due to "emergency circumstances"—by requesting the Board allow the Commissioner's virtual attendance and providing a general description of the emergency circumstances (*e.g.* physical or family medical emergency described in 20 words or less without disclosing any personal medical information, diagnosis or disability). Board action/vote is required to approve the request.

A Commissioner participating by videoconference must disclose whether a person over 18 is present in the room with them and the general nature of their relationship. Remote participation, whether for "just cause" or due to "emergency circumstances", cannot exceed three consecutive months or twenty-percent (20%) of regular meetings per calendar year (*i.e.* four meetings in 2023). Moreover, a Commissioner is limited to two virtual attendances based on "just cause" per calendar year.

ATTORNEYS FOR THE DEPARTMENT OF FIRE AND POLICE PENSIONS • LOS ANGELES CITY EMPLOYEES' RETIREMENT SYSTEM • WATER AND POWER EMPLOYEES RETIREMENT PLAN

CONCLUSION

This summary and guidance is provided to help navigate the transition back to primarily in-person Board meetings, with more limited options for participation by videoconference. We will be available to answer any follow-up questions the Commissioners may have.

AJF/STC:np

Attorneys for the Department of Fire and Police Pensions • Los Angeles City Employees' Retirement System • Water and Power Employees Retirement Plan

Board Meeting: 3/14/23 Item VIII-B





PORTFOLIO PERFORMANCE REVIEW

LOS ANGELES CITY EMPLOYEES' RETIREMENT SYSTEM

QUARTER ENDING DECEMBER 31, 2022



TABLE OF CONTENTS

Executive Summary Market Environment Asset Class Policy Overview Performance Overview U.S. Equity Performance Non-U.S. Equity Performance Core Fixed Income Performance Credit Opportunities Performance Real Assets Performance

Appendix: U.S. Equity Manager Performance Non-U.S. Manager Performance Core Fixed Income Manager Performance Credit Opportunities Manager Performance Real Assets Manager Performance Market Environment Definitions Disclosures



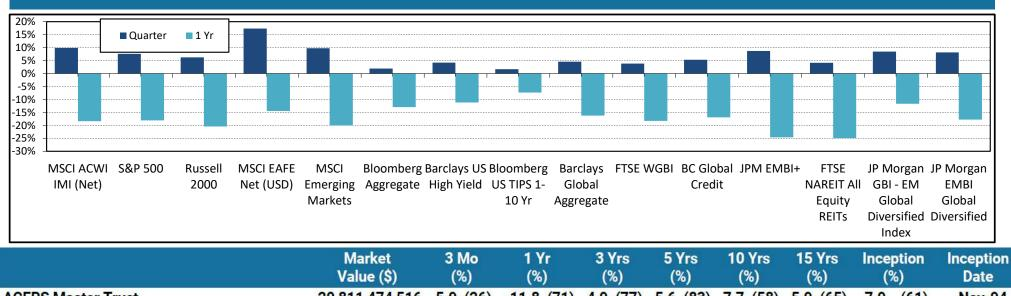
Board Meeting: 3/14/23 Item VIII-B

EXECUTIVE SUMMARY



PERFORMANCE OVERVIEW





									63 9 0	
LACERS Master Trust	20,811,474,516	5.9 (26)	-11.8 (71)	4.9 (77)	5.6 (83)	7.7 (58)	5.9 (65)	7.9	(61)	Nov-94
Policy Index		5.3 (46)	-13.6 (87)	3.6 (98)	4.9 (86)	7.1 (85)	5.6 (75)	7.8	(82)	
InvMetrics Public DB \$5-50B Gross Median		5.2	-10.2	5.6	6.1	7.8	5.9	8.0		

Note: Performance is gross of fees

Global Equities rebounded strongly in Q4 though were overshadowed by the broader losses of 2022 as persistent and elevated inflation, slowing economic growth, and a hawkish stance from central banks underscored concerns around an economic slowdown.

U.S. Equity and Private Equity outperformed contributing positively to excess return. Non-U.S. Equity underperformed contributing negatively to excess return.

The Federal Reserve increased the Fed Funds rate by 75 basis points in October and 50 basis points in December—its sixth and seventh rate hike in 2022—bringing the benchmark rate to 4.25% to 4.5%, the highest level in 15 years.

Core Fixed Income equaled its benchmark and Credit Opportunities underperformed its benchmark.



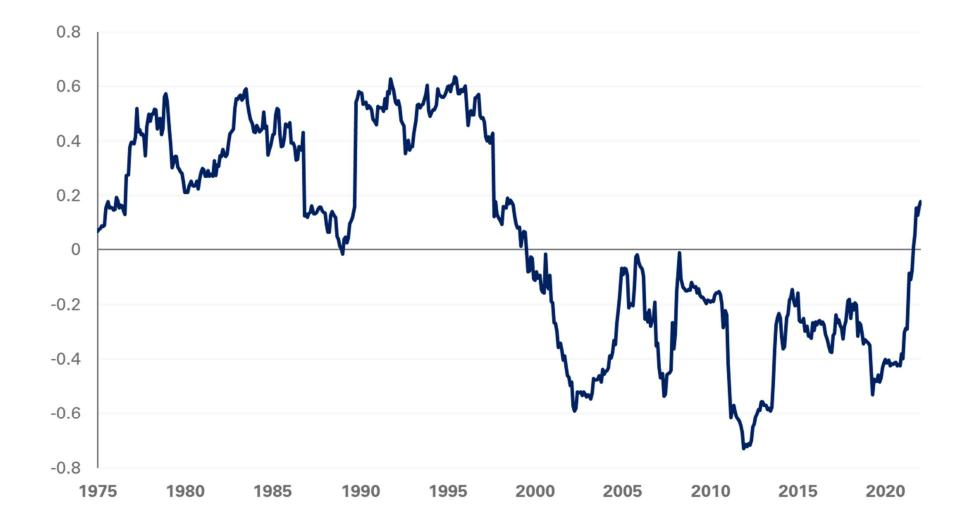
Board Meeting: 3/14/23 Item VIII-B

MARKET ENVIRONMENT



ASSET CLASS CORRELATIONS SHIFTED

ROLLING CORRELATION BETWEEN THE S&P 500 AND TREASURIES



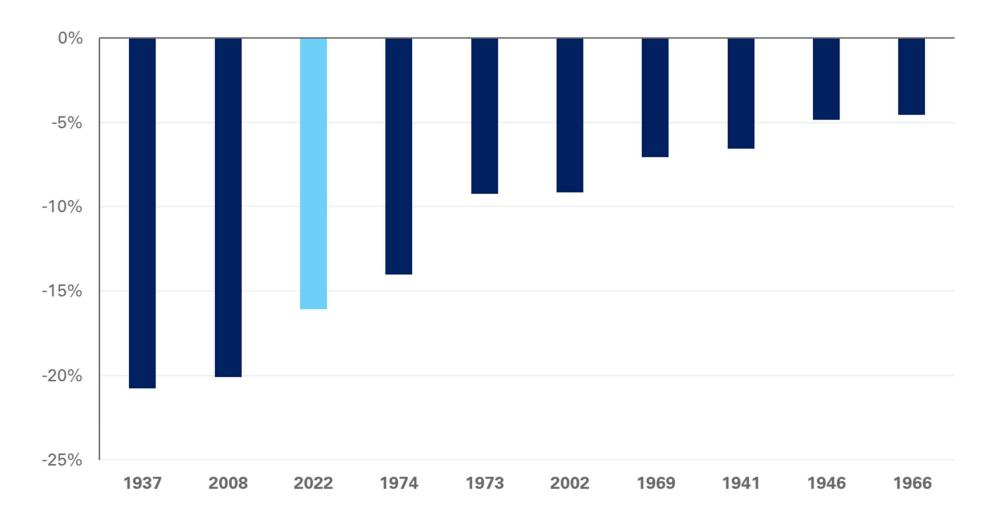
NE

Correlations are calculated based on a rolling 3-year time horizon

Source: S&P, Bloomberg, FactSet

MOST ASSET CLASS RETURNS WERE CHALLENGED

WORST ANNUAL RETURNS: 60/40 PORTFOLIO



60/40 Portfolio represents 60% S&P 500 and 40% U.S. Aggregate Bonds (post 1975) and 40% Treasury (prior to 1974) Data calculated from 12/31/1936



Sources: S&P, Bloomberg, FactSet

THE S&P 500 INDEX REMAINS IN A BEAR MARKET

LENGTH AND DEPTH OF S&P 500 BEAR MARKETS

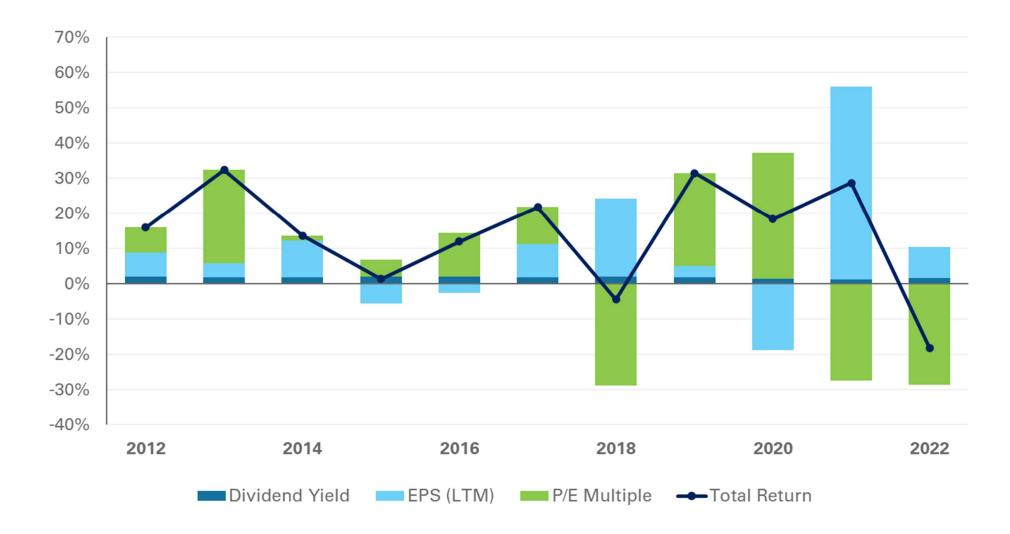
Start	End	Length of Bear Market (Months)	Length of Recovery* (Months)	S&P 500 Decline
01/03/2022	?	12*	?	-18%
02/19/2020	03/23/2020	1	5	-34%
10/09/2007	03/09/2009	17	59	-57%
03/24/2000	10/09/2002	31	80	-49%
08/25/1987	12/04/1987	3	20	-34%
11/28/1980	08/12/1982	21	3	-27%
01/11/1973	10/03/1974	21	69	-48%

Notes: 2022 bear market is ongoing; represents historical bear markets since 1970. *Length of Recovery represents time to recoup losses from the start of the bear market.



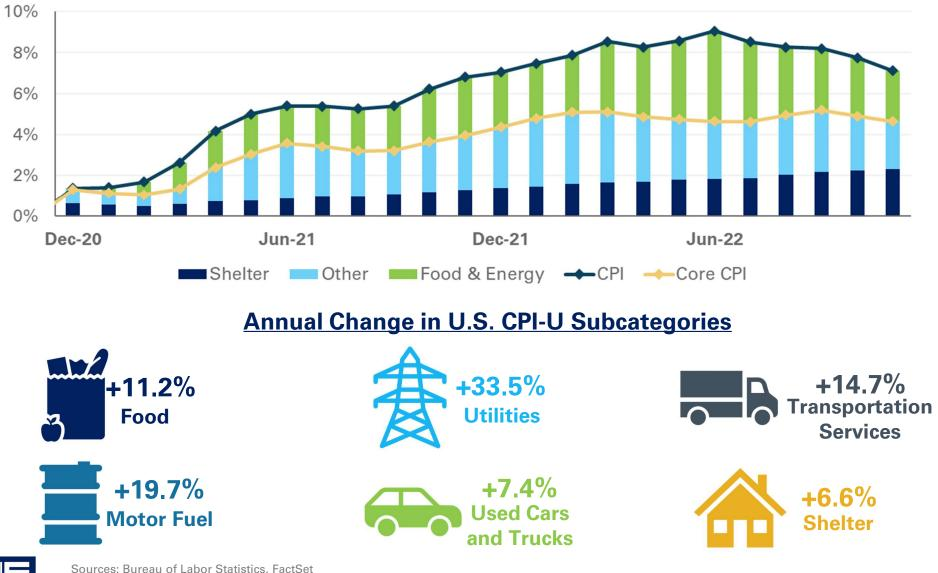
Sources: S&P, FactSet, NEPC

P/E RATIO CONTRACTION LED TO LOWER RETURNS S&P 500 ATTRIBUTION TO TOTAL RETURNS

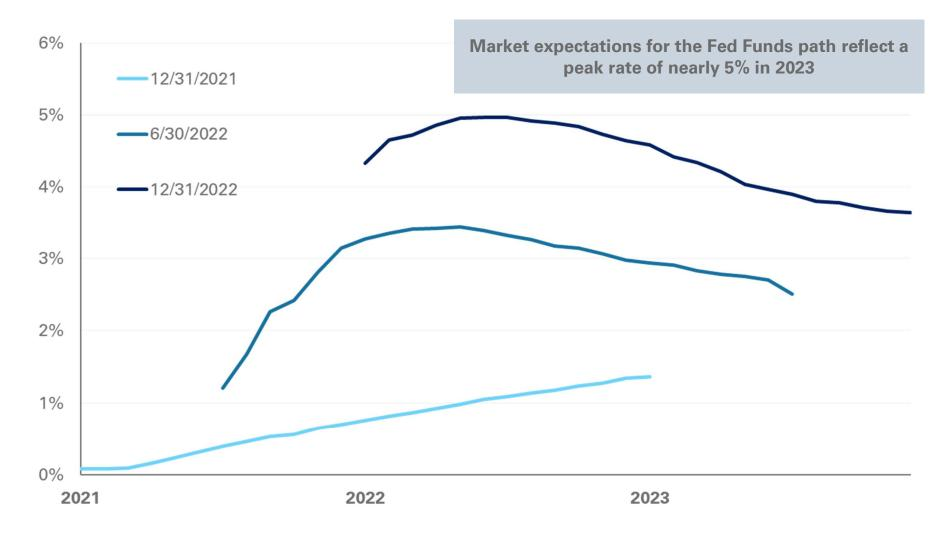




U.S. HEADLINE AND CORE CPI REMAIN ELEVATED ANNUAL U.S. CPI-U CHANGES

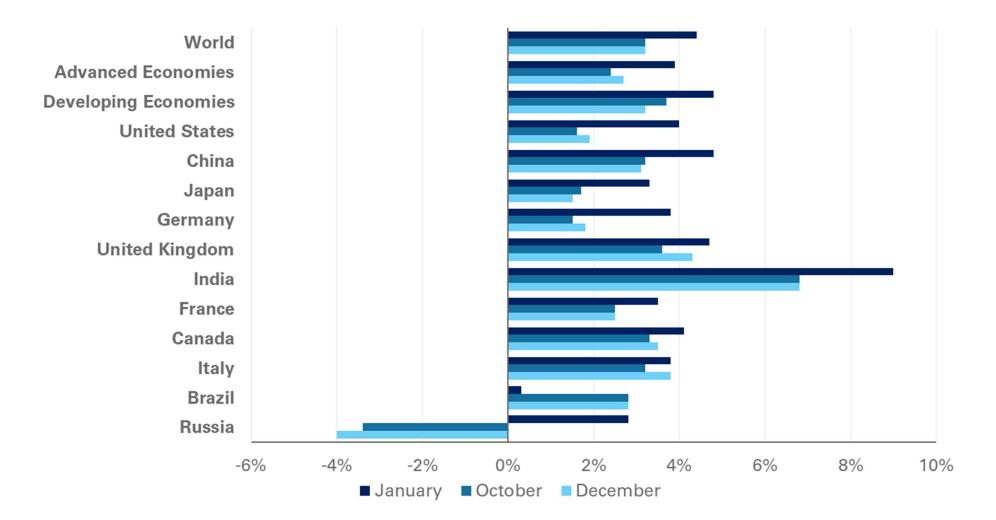


RATE EXPECTATIONS INCREASED DRAMATICALLY FED FUNDS EXPECTATIONS



Source: FactSet

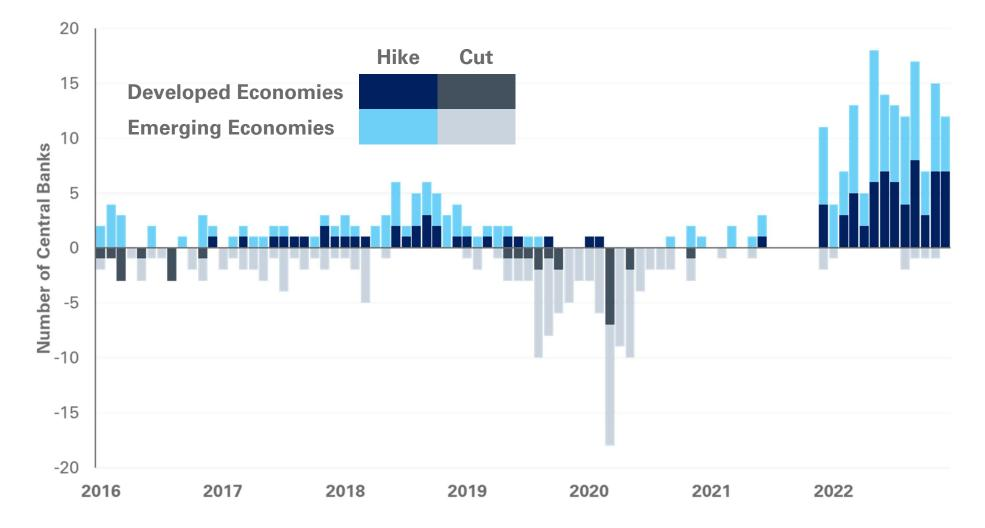
GLOBAL GROWTH EXPECTATIONS WEAKENED 2022 REAL GDP PROJECTIONS





Source: IMF World Economic Outlook (January and October 2022), December estimates reflect FactSet Economics consensus

THE MONETARY POLICY BACKDROP IS TIGHTER INTEREST RATE CHANGES BY GLOBAL CENTRAL BANKS



Notes: Developed Economies include Australia, Canada, countries governed by the European Central Bank, Japan, New Zealand, Norway, Sweden, Switzerland, United Kingdom, and the United States. Emerging Economies include Argentina, Brazil, Chile, China, Egypt, Ghana, India, Malaysia, Mexico, Pakistan, Peru, Philippines, South Africa, Thailand, and Turkey. Source: FactSet



ce. Facioei

2023 KEY INVESTMENT THEMES NEPC MARKET OUTLOOK

Stagflation trends challenge the investment landscape and are the driving force for market dynamics
Changes in unemployment, wages, and service sector inflation will inform the likelihood and potential severity of a U.S. recession
Europe is on the clock to secure new sources of natural gas supply or face severe energy shortages
China's reopening will have global implications for growth, trade, and inflation and may drive a consumer resurgence in China
U.S. Dollar strength reveals risks in the global financial system and is a tightening of financial conditions



Board Meeting: 3/14/23 Item VIII-B

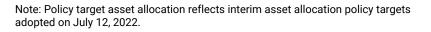
ASSET CLASS POLICY OVERVIEW



Board Meeting: 3/14/23 Item VIII-B December 31, 2022

Los Angeles City Employees' Retirement System-LACERS Master Trust **ASSET ALLOCATION VS. POLICY**

Asset Alloca	tion vs. Target		Current (\$)	Policy (%)	Current (%)	Differences* (%)	Policy Range (%)	Within Range
10 5%	10 10	U.S. Equity	3,966,678,171	19.5	19.1	-0.4	14.0 - 25.0	Yes
19.5%	19.1%	Non-US Equity	5,406,192,808	25.5	26.0	0.5	19.5 - 31.5	Yes
		Core Fixed Income	2,925,487,778	15.0	14.1	-0.9	11.8 - 18.3	Yes
		Credit Opportunities	1,715,740,086	8.0	8.2	0.2	5.5 - 13.5	Yes
		Private Equity	3,844,751,149	18.0	18.5	0.5	N/A	Yes
		Real Assets	2,868,575,280	13.0	13.8	0.8	5.5 - 15.5	Yes
05 50	26.0%	Cash	84,049,243	1.0	0.4	-0.6	0.0 - 2.0	Yes
25.5%	20.0%	Total	20,811,474,516	100.0	100.0	0.0		



*Difference between Policy and Current Allocation

15.0%

8.0%

18.0%

13.0%

Policy

14.1%

8.2%

18.5%

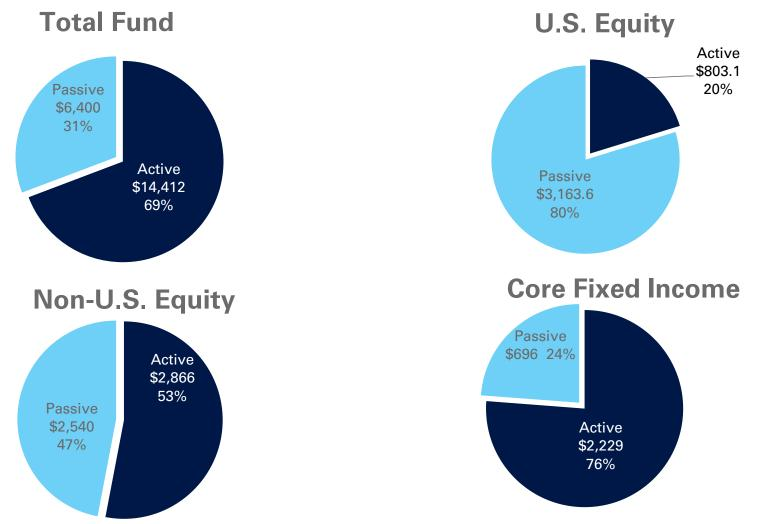
13.8%

Current



ACTIVE AND PASSIVE MANAGER BREAKDOWN

Note: Market values shown in millions \$(000).



- LACERS allocated 69% to active managers and 31% to passive managers.
- Credit Opportunities, Private Equity, and Real Assets programs are active and therefore are not shown.

Board Meeting: 3/14/23 Item VIII-B

PERFORMANCE OVERVIEW



TOTAL FUND PERFORMANCE SUMMARY GROSS OF FEES

	Market Value (\$)	3 Mo (%)	1 Yr (%)	3 Yrs (%)	5 Yrs (%)	10 Yrs (%)	15 Yrs (%)	Inception (%)	Inception Date
LACERS Master Trust	20,811,474,516	5.9 (26)	-11.8 (71)	4.9 (77)	5.6 (83)	7.7 (58)	5.9 (65)	7.9 (61)	Nov-94
Policy Index		5.3 (46)	-13.6 (87)	3.6 (98)	4.9 (86)	7.1 (85)	5.6 (75)	7.8 (82)	
InvMetrics Public DB \$5-50B Gross Median		5.2	-10.2	5.6	6.1	7.8	5.9	8.0	

Over the past five years the Fund return of 5.6% outperformed the policy index by 0.7% and ranked in the 83rd percentile within the Public Funds \$5 Billion-\$50 Billion universe. The Fund's volatility of 10.6% ranked in the 58th percentile over this period. The Fund's risk-adjusted performance, as measured by the Sharpe Ratio ranked in the 76th percentile and the Sortino Ratio ranked in the 76th percentile. Both measures outperformed the benchmark indicating that active management benefited the Plan.

Over the past three years the Fund return of 4.9% outperformed the policy index by 1.3% and ranked in the 77th percentile in its peer group. The Fund's volatility ranked in the 53rd percentile and the Sharpe Ratio ranked in the 77th percentile. The Sortino Ratio of 0.6 ranked in the 77th percentile.

In the one-year ended December 31, 2022, the Fund returned -11.8% and underperformed the policy index by 1.8%. The Fund's return ranked in the 71st percentile in its peer group.



	5 Years Ending September 30, 2022										
		Return	Rank	Standard Deviation	Rank	Sharpe Ratio	Rank	Sortino Ratio	Rank		
	LACERS Master Trust	5.6	83	10.6	58	0.4	76	0.6	76		
	Policy Index	4.9	86	11.6	90	0.4	96	0.5	96		
е	InvMetrics Public DB \$5-50B Gross Median	6.1		9.9		0.5		0.7			

3 Years Ending September 30, 2022										
	Return	Rank	Standard Deviation	Rank	Sharpe Ratio	Rank	Sortino Ratio	Rank		
LACERS Master Trust	4.9	77	12.5	53	0.4	77	0.6	77		
Policy Index	3.6	98	13.3	87	0.3	98	0.4	98		
InvMetrics Public DB \$5-50B Gross Median	5.6		11.4		0.5		0.7			



Los Angeles City Employees' Retirement System-LACERS Master Trust EXECUTIVE SUMMARY

	Market Value (\$)	3 Mo (%)	1 Yr (%)	3 Yrs (%)	5 Yrs (%)	10 Yrs (%)	15 Yrs (%)	Inceptio (%)	n Inception Date
LACERS Master Trust	20,811,474,516	5.9 (28)	-11.8 (58)	4.9 (30)	5.6 (38)	7.7 (18)	5.9 (27)	7.9 (2	4) Nov-94
Policy Index		5.3 (46)	-13.6 (79)	3.6 (76)	4.9 (50)	7.1 (45)	5.6 (45)	7.8 (2	9)
InvMetrics Public DB \$1-50B Gross Median		5.2	-11.2	4.4	4.9	6.9	5.6	7.5	

3 Years Ending December 31, 2022									
	Return	Standard Deviation	Sharpe Ratio	Sortino Ratio					
LACERS Master Trust	4.9	12.2	0.4	0.6					
Policy Index	3.6	13.3	0.3	0.4					
InvMetrics Public DB \$1-50B Gross Median	4.4	12.5	0.4	0.5					

5 Years Ending December 31, 2022										
	Return	Standard Deviation	Sharpe Ratio	Sortino Ratio						
LACERS Master Trust	5.6	10.6	0.4	0.6						
Policy Index	4.9	11.6	0.4	0.5						
InvMetrics Public DB \$1-50B Gross Median	4.9	10.7	0.4	0.6						



Los Angeles City Employees' Retirement System-LACERS Master Trust COMPOSITE PERFORMANCE DETAIL GROSS

December 31, 2022

	Allocatio	n				Pe	formance	(%)		
	Market Value (\$)	% of Portfolio	3 Mo (%)	1 Yr (%)	3 Yrs (%)	5 Yrs (%)	10 Yrs (%)	20 Yrs (%)	Inception (%)	Inception Date
LACERS Master Trust	20,811,474,516	100.00	5.89	-11.76	4.91	5.56	7.68	7.92	7.93	Nov-94
Policy Index			<u>5.33</u>	<u>-13.58</u>	<u>3.59</u>	<u>4.94</u>	<u>7.12</u>	<u>7.55</u>	<u>7.76</u>	
Over/Under			0.56	1.82	1.32	0.62	0.56	0.37	0.17	
U.S. Equity	3,966,678,171	19.06	7.63	-18.22	7.15	8.74	12.18	10.07	10.31	Nov-94
U.S. Equity Blend			<u>7.18</u>	<u>-19.21</u>	<u>7.07</u>	<u>8.79</u>	<u>12.13</u>	<u>9.88</u>	<u>9.37</u>	
Over/Under			0.45	0.99	0.08	-0.05	0.05	0.19	0.94	
Non-U.S. Equity	5,406,192,808	25.98	13.72	-17.56	1.56	1.97	5.30	7.57	5.00	Nov-94
MSCI AC World ex USA (Net)			<u>14.28</u>	<u>-16.00</u>	<u>0.07</u>	<u>0.88</u>	<u>3.80</u>	<u>6.73</u>	<u>4.67</u>	
Over/Under			-0.56	-1.56	1.49	1.09	1.50	0.84	0.33	
Core Fixed Income	2,925,487,778	14.06	1.89	-12.69	-1.94	0.55	1.57	-	1.91	Jul-12
Core Fixed Income Blend			<u>1.87</u>	<u>-13.01</u>	<u>-2.71</u>	<u>0.02</u>	<u>1.07</u>	-	<u>1.27</u>	
Over/Under			0.02	0.32	0.77	0.53	0.50	-	0.64	
Credit Opportunities	1,715,740,086	8.24	5.18	-10.09	-1.75	1.16	-	-	3.50	Jul-13
Credit Opportunities Blend			<u>5.53</u>	<u>-11.26</u>	<u>-1.55</u>	<u>1.22</u>	-	-	<u>3.67</u>	
Over/Under			-0.35	1.17	-0.20	-0.06	-	-	-0.17	
Real Assets	2,868,575,280	13.78	1.58	-3.77	4.29	4.77	6.64	4.60	6.10	Dec-94
Real Assets Policy Benchmark			<u>-0.38</u>	<u>-8.76</u>	<u>4.88</u>	<u>5.80</u>	<u>6.15</u>	<u>6.19</u>	<u>7.59</u>	
Over/Under			1.96	4.99	-0.59	-1.03	0.49	-1.59	-1.49	
Public Real Assets	1,503,931,651	7.23	2.77	-15.65	1.64	2.50	-	-	1.98	Jul-14
Public Real Assets Blend			<u>2.92</u>	<u>-16.82</u>	<u>1.87</u>	<u>2.17</u>	-	-	<u>0.60</u>	
Over/Under			-0.15	1.17	-0.23	0.33	-	-	1.38	
Private Real Estate	1,345,351,036	6.46	0.26	17.03	8.47	7.98	9.40	5.95	7.06	Nov-94
Real Estate Blend			<u>-4.77</u>	<u>8.32</u>	<u>10.80</u>	<u>9.54</u>	<u>10.69</u>	<u>9.60</u>	<u>9.91</u>	
Over/Under			5.03	8.71	-2.33	-1.56	-1.29	-3.65	-2.85	
Private Equity	3,844,751,149	18.47	0.48	1.27	21.30	17.53	14.59	13.79	11.57	Dec-95
Private Equity Blend			<u>-2.09</u>	<u>-5.40</u>	<u>15.06</u>	<u>14.93</u>	<u>16.95</u>	<u>14.41</u>	<u>13.48</u>	
Over/Under			2.57	6.67	6.24	2.60	-2.36	-0.62	-1.91	
Cash	84,049,243	0.40								

Refer to appendix for blended benchmark definitions.



Board Meeting: 3/14/23 Item VIII-B December 31, 2022

Los Angeles City Employees' Retirement System-LACERS Master Trust COMPOSITE PERFORMANCE DETAIL NET

	Allocatio	on				Per	formance	(%)		
	Market Value (\$)	% of Portfolio	3 Mo (%)	1 Yr (%)	3 Yrs (%)	5 Yrs (%)	10 Yrs (%)	20 Yrs (%)	Inception (%)	Inception Date
LACERS Master Trust	20,811,474,516	100.00	5.85	-11.90	4.75	5.39	7.50	7.72	6.61	Jul-01
Policy Index			<u>5.33</u>	<u>-13.58</u>	<u>3.59</u>	<u>4.94</u>	<u>7.12</u>	<u>7.55</u>	<u>6.47</u>	
Over/Under			0.52	1.68	1.16	0.45	0.38	0.17	0.14	
U.S. Equity	3,966,678,171	19.06	7.61	-18.29	7.07	8.66	12.07	9.90	8.22	Sep-01
U.S. Equity Blend			<u>7.18</u>	<u>-19.21</u>	<u>7.07</u>	<u>8.79</u>	<u>12.13</u>	<u>9.88</u>	<u>8.10</u>	
Over/Under			0.43	0.92	0.00	-0.13	-0.06	0.02	0.12	
Non-U.S. Equity	5,406,192,808	25.98	13.64	-17.83	1.23	1.62	4.95	7.20	5.59	Jun-01
MSCI AC World ex USA (Net)			<u>14.28</u>	<u>-16.00</u>	<u>0.07</u>	<u>0.88</u>	<u>3.80</u>	<u>6.73</u>	<u>4.87</u>	
Over/Under			-0.64	-1.83	1.16	0.74	1.15	0.47	0.72	
Core Fixed Income	2,925,487,778	14.06	1.87	-12.78	-2.03	0.45	1.46	-	1.80	Jul-12
Core Fixed Income Blend			<u>1.87</u>	<u>-13.01</u>	<u>-2.71</u>	<u>0.02</u>	<u>1.07</u>	-	<u>1.27</u>	
Over/Under			0.00	0.23	0.68	0.43	0.39	-	0.53	
Credit Opportunities	1,715,740,086	8.24	5.10	-10.39	-2.04	0.85	-	-	3.17	Jul-13
Credit Opportunities Blend			<u>5.53</u>	<u>-11.26</u>	<u>-1.55</u>	<u>1.22</u>	-	-	<u>3.67</u>	
Over/Under			-0.43	0.87	-0.49	-0.37	-	-	-0.50	
Real Assets	2,868,575,280	13.78	1.55	-3.88	4.15	4.63	6.49	4.44	4.97	Jun-01
Real Assets Policy Benchmark			<u>-0.38</u>	<u>-8.76</u>	<u>4.88</u>	<u>5.80</u>	<u>6.15</u>	<u>6.19</u>	<u>6.14</u>	
Over/Under			1.93	4.88	-0.73	-1.17	0.34	-1.75	-1.17	
Public Real Assets	1,503,931,651	7.23	2.74	-15.77	1.47	2.31	-	-	1.79	Jul-14
Public Real Assets Blend			<u>2.92</u>	<u>-16.82</u>	<u>1.87</u>	<u>2.17</u>	-	-	<u>0.60</u>	
Over/Under			-0.18	1.05	-0.40	0.14	-	-	1.19	
Private Real Estate	1,345,351,036	6.46	0.24	16.95	8.39	7.89	9.30	5.81	6.26	Jul-01
Real Estate Blend			<u>-4.77</u>	<u>8.32</u>	<u>10.80</u>	<u>9.54</u>	<u>10.69</u>	<u>9.60</u>	<u>9.34</u>	
Over/Under			5.01	8.63	-2.41	-1.65	-1.39	-3.79	-3.08	
Private Equity	3,844,751,149	18.47	0.48	1.29	21.31	17.54	14.60	13.72	11.69	Sep-01
Private Equity Blend			<u>-2.09</u>	<u>-5.40</u>	<u>15.06</u>	<u>14.93</u>	<u>16.95</u>	<u>14.41</u>	<u>12.55</u>	
Over/Under			2.57	6.69	6.25	2.61	-2.35	-0.69	-0.86	
Cash	84,049,243	0.40								

Refer to appendix for blended benchmark definitions.



Los Angeles City Employees' Retirement System-LACERS Master Trust **RISK STATISTICS**

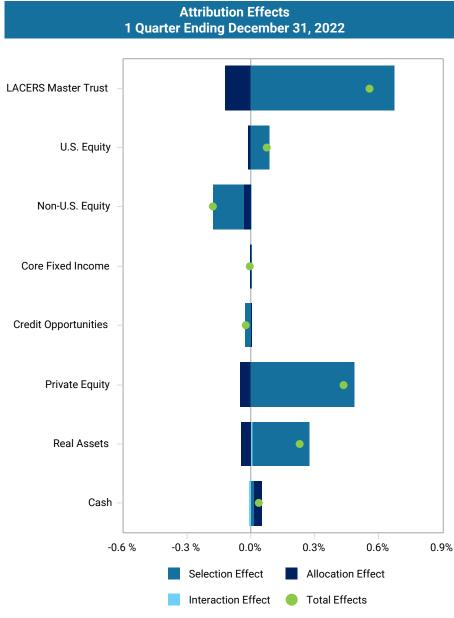
3 Years Ending December 31, 2022										
	Return	Standard Deviation	Alpha	Information Ratio	Sortino Ratio	Tracking Error				
LACERS Master Trust	4.91 (46)	12.19 (39)	1.56 (46)	0.52 (33)	0.57 (44)	2.20 (26)				
InvMetrics Public DB \$1-50B Gross Median	4.72	12.71	1.44	0.41	0.54	2.93				

5 Years Ending December 31, 2022										
	Return	Standard Deviation	Alpha	Information Ratio	Sortino Ratio	Tracking Error				
LACERS Master Trust	5.56 (53)	10.59 (41)	1.03 (48)	0.25 (46)	0.64 (44)	1.89 (23)				
InvMetrics Public DB \$1-50B Gross Median	5.64	10.84	0.98	0.19	0.63	2.45				

3 Years Ending December 31, 2022										
	Return	Standard Deviation	Alpha	Information Ratio	Sortino Ratio	Tracking Error				
LACERS Master Trust	4.91 (77)	12.19 (53)	1.56 (77)	0.52 (54)	0.57 (77)	2.20 (29)				
InvMetrics Public DB \$5-50B Gross Median	5.61	11.40	2.44	0.53	0.68	3.07				

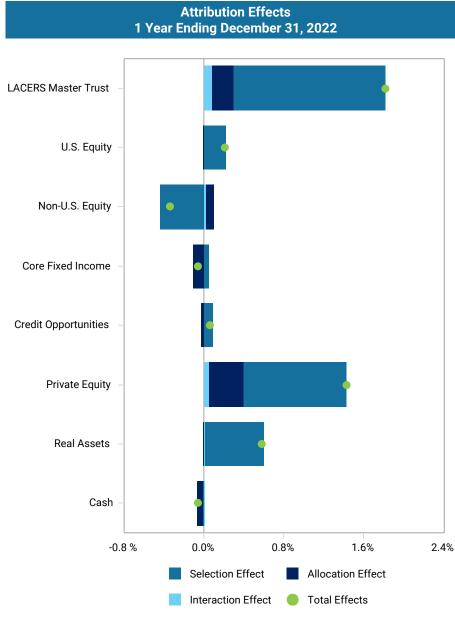
5 Years Ending December 31, 2022										
	Return	Standard Deviation	Alpha	Information Ratio	Sortino Ratio	Tracking Error				
LACERS Master Trust	5.56 (83)	10.59 (58)	1.03 (80)	0.25 (73)	0.64 (76)	1.89 (24)				
InvMetrics Public DB \$5-50B Gross Median	6.11	9.91	1.76	0.38	0.74	2.72				





Attribution Summary 1 Quarter Ending December 31, 2022												
	Wtd. Actual Return (%)	Wtd. Index Return (%)	Excess Return (%)	Selection Effect (%)	Allocation Effect (%)	Interaction Effects (%)	Total Effects (%)					
U.S. Equity	7.6	7.2	0.5	0.1	0.0	0.0	0.1					
Non-U.S. Equity	13.7	14.3	-0.6	-0.1	0.0	0.0	-0.2					
Core Fixed Income	1.9	1.9	0.0	0.0	0.0	0.0	0.0					
Credit Opportunities	5.2	5.5	-0.3	0.0	0.0	0.0	0.0					
Private Equity	0.5	-2.1	2.6	0.5	-0.1	0.0	0.4					
Real Assets	1.6	-0.4	2.0	0.3	0.0	0.0	0.2					
Cash	2.4	0.8	1.6	0.0	0.0	0.0	0.0					
LACERS Master Trust	5.9	5.3	0.6	0.7	-0.1	0.0	0.6					





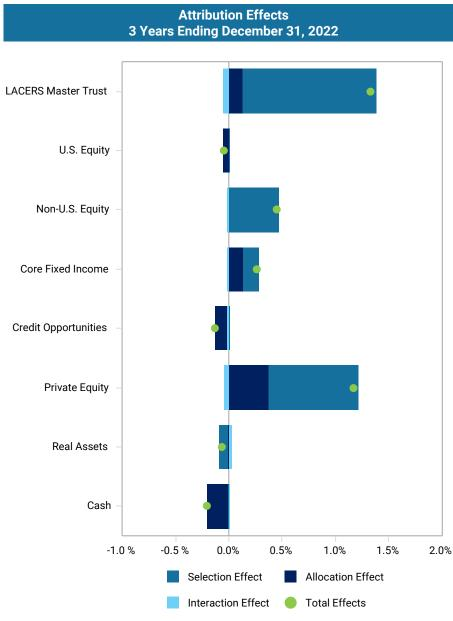
Attribution Summary 1 Year Ending December 31, 2022											
	Wtd. Actual Return (%)	Wtd. Index Return (%)	Excess Return (%)	Selection Effect (%)	Allocation Effect (%)	Interaction Effects (%)	Total Effects (%)				
U.S. Equity	-18.2	-19.2	1.0	0.2	0.0	0.0	0.2				
Non-U.S. Equity	-17.6	-16.0	-1.6	-0.4	0.1	0.0	-0.3				
Core Fixed Income	-12.7	-13.0	0.3	0.0	-0.1	0.0	-0.1				
Credit Opportunities	-10.1	-11.3	1.2	0.1	0.0	0.0	0.1				
Private Equity	1.3	-5.4	6.7	1.1	0.3	0.1	1.4				
Real Assets	-3.8	-8.8	5.0	0.6	0.0	0.0	0.6				
Cash	0.2	1.5	-1.2	0.0	-0.1	0.0	-0.1				
LACERS Master Trust	-11.8	-13.6	1.8	1.6	0.2	0.1	1.8				

Wtd. = Weighted

- In addition to returns on unallocated cash, the Cash composite returns include the impact of securities lending income, foreign tax reclaims, and other miscellaneous transactions.

- Policy target asset allocation reflects interim asset allocation policy targets adopted on July 12, 2022.





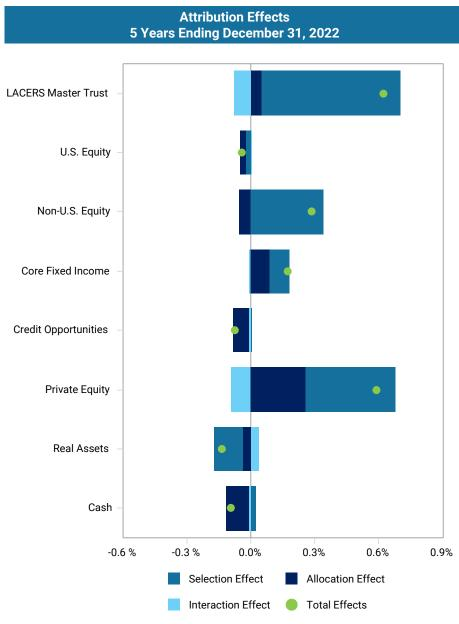
Attribution Summary 3 Years Ending December 31, 2022											
	Wtd. Actual Return (%)	Wtd. Index Return (%)	Excess Return (%)	Selection Effect (%)	Allocation Effect (%)	Interaction Effects (%)	Total Effects (%)				
U.S. Equity	7.2	7.1	0.1	0.0	-0.1	0.0	0.0				
Non-U.S. Equity	1.6	0.1	1.5	0.4	0.0	0.0	0.4				
Core Fixed Income	-1.9	-2.7	0.8	0.1	0.1	0.0	0.3				
Credit Opportunities	-1.7	-1.5	-0.2	0.0	-0.1	0.0	-0.1				
Private Equity	21.3	15.1	6.2	0.8	0.4	0.0	1.2				
Real Assets	4.3	4.9	-0.6	-0.1	0.0	0.0	-0.1				
Cash	0.2	0.7	-0.5	0.0	-0.2	0.0	-0.2				
LACERS Master Trust	4.9	3.6	1.3	1.3	0.1	-0.1	1.3				

Wtd. = Weighted

- In addition to returns on unallocated cash, the Cash composite returns include the impact of securities lending income, foreign tax reclaims, and other miscellaneous transactions.

- Policy target asset allocation reflects interim asset allocation policy targets adopted on July 12, 2022.





Attribution Summary 5 Years Ending December 31, 2022											
	Wtd. Actual Return (%)	Wtd. Index Return (%)	Excess Return (%)	Selection Effect (%)	Allocation Effect (%)	Interaction Effects (%)	Total Effects (%)				
U.S. Equity	8.7	8.8	-0.1	0.0	0.0	0.0	0.0				
Non-U.S. Equity	2.0	0.9	1.1	0.3	-0.1	0.0	0.3				
Core Fixed Income	0.5	0.0	0.5	0.1	0.1	0.0	0.2				
Credit Opportunities	1.2	1.2	-0.1	0.0	-0.1	0.0	-0.1				
Private Equity	17.5	14.9	2.6	0.3	0.3	-0.1	0.6				
Real Assets	4.8	5.8	-1.0	-0.1	0.0	0.0	-0.1				
Cash	3.5	1.3	2.2	0.0	-0.1	0.0	-0.1				
LACERS Master Trust	5.6	4.9	0.6	0.6	0.1	-0.1	0.6				

Wtd. = Weighted

- In addition to returns on unallocated cash, the Cash composite returns include the impact of securities lending income, foreign tax reclaims, and other miscellaneous transactions.

- Policy target asset allocation reflects interim asset allocation policy targets adopted on July 12, 2022.

PRIVATE MARKETS PERFORMANCE

AS OF SEPTEMBER 30, 2022

Private Equity	10 Year IRR	Since Inception IRR	Since Inception Multiple
Aggregate Portfolio	14.72%	12.37%	1.66x
Core Portfolio	15.42%	12.86%	1.68x
Specialized Portfolio	1.96%	2.06%	1.14x
PE Blended Benchmark	16.42%	13.29%	N/A

Source: Aksia

Real Estate	10 Year Return (Net)	Since Inception Return (Net)
Total Portfolio (TWR) ¹	9.53%	6.37%
NFI-ODCE + 80 basis points (TWR)	10.71%	7.54%

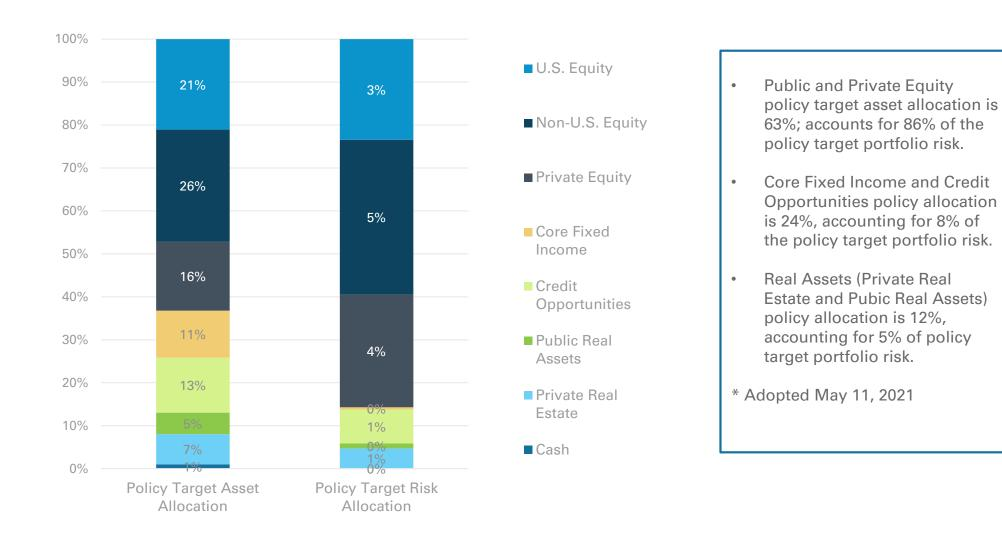
Source: The Townsend Group

Note: The Total Value to Paid-In Ratio (TVPI) is a multiple that relates the current value of the private equity portfolio plus all distributions received to date with the total amount of capital contributed.

1 - IRR is not available for the Real Estate portfolio and therefore only time weighted returns (TWR) are reported.



TOTAL FUND RISK ALLOCATION ASSET ALLOCATION VS. RISK ALLOCATION





PUBLIC MARKETS RISK BUDGET COMPARISON

AS OF DECEMBER 31, 2022

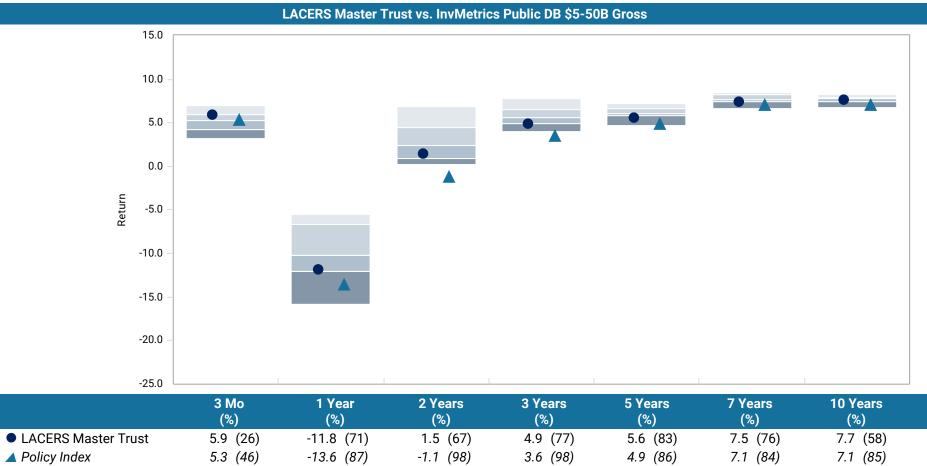
Public Markets Asset Class	Target Risk Budget	Actual 3 Yr Tracking Error
U.S. Equity	1.25%	1.01%
Non-U.S. Equity	1.75%	1.98%
Core Fixed Income	1.75%	0.57%
Credit Opportunities	3.50%	1.99%
Public Real Assets*	1.25%	4.84%

- Current public market asset class composite tracking error statistics are compared to asset class target risk budgets to ensure active risks are within expectations.
- Risk budgets are to be evaluated over three-year periods, at minimum, to reflect a full market cycle.
- Public Equity asset classes are within an appropriate range of their respective risk budgets.
- Both Core Fixed Income and Credit Opportunities have exhibited lower than expected active risk.
- The Public Real Assets benchmark includes prior historical composition.
- Note: The target Risk Budget was approved by the Board on June 22, 2021, and is reflected in the table above. Implementation of the new asset allocation is in progress.



* The benchmark for the Public Real Assets composite is a custom policy benchmark that is comprised of the target weights of the public real asset components: 62.5% Bloomberg Barclays US TIPS and 37.5% FTSE NAREIT All Equity REIT Index. Historical composition can be found in the investment policy statement.

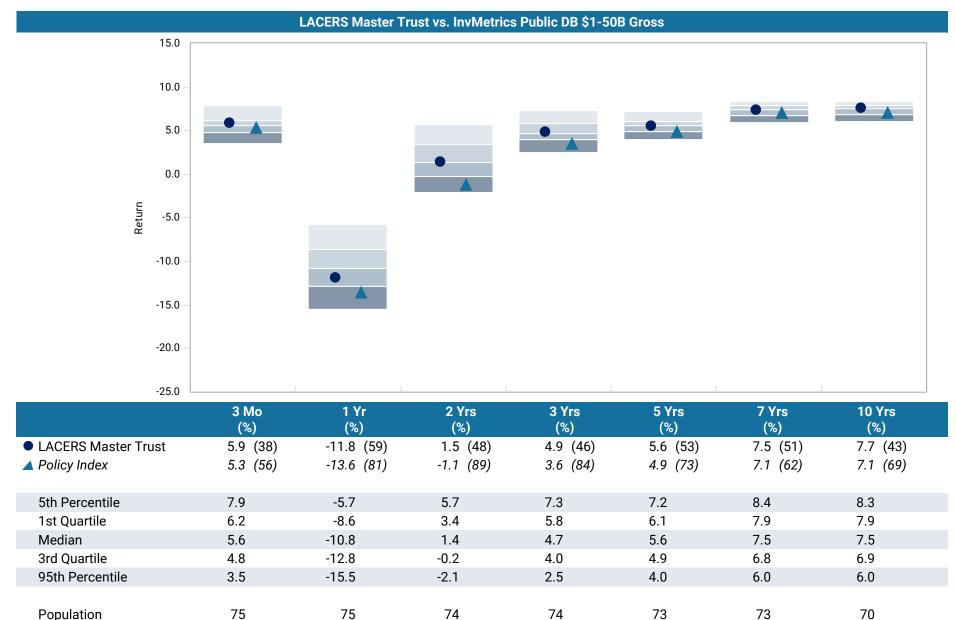
Los Angeles City Employees' Retirement System-LACERS Master Trust RETURN SUMMARY VS. PEER UNIVERSE



Policy Index	5.3 (46)	-13.6 (87)	-1.1 (98)	3.6 (98)	4.9 (86)	7.1 (84)	7.1 (85)
5th Percentile	7.0	-5.6	6.8	7.8	7.2	8.4	8.2
1st Quartile	5.9	-6.7	4.4	6.5	6.6	8.3	7.9
Median	5.2	-10.2	2.4	5.6	6.1	7.7	7.8
3rd Quartile	4.2	-12.1	0.9	5.0	5.8	7.5	7.4
95th Percentile	3.2	-15.8	0.2	3.9	4.7	6.6	6.8
Population	32	32	31	31	30	30	27

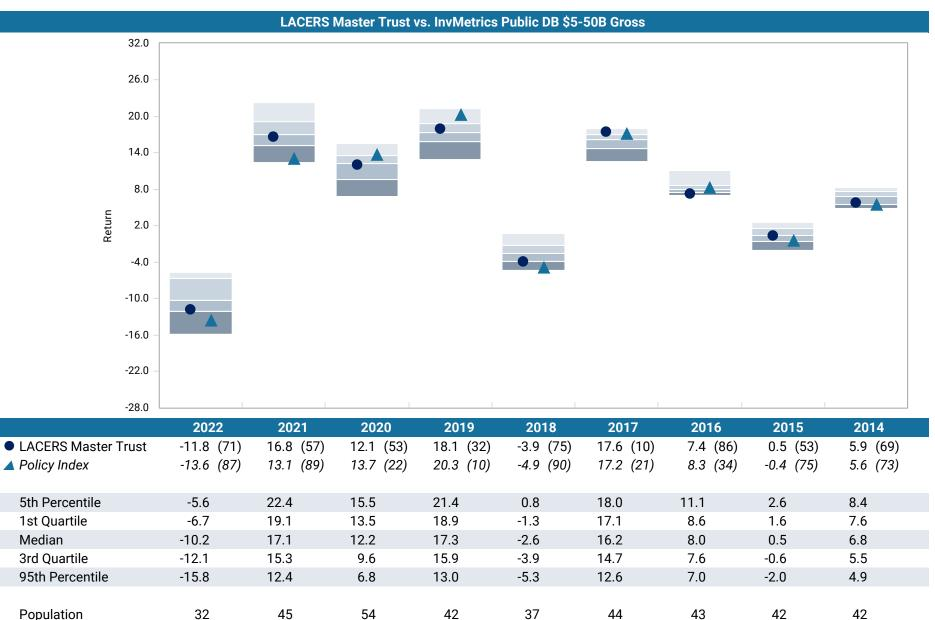
70

Los Angeles City Employees' Retirement System-LACERS Master Trust **RETURN SUMMARY VS. PEER UNIVERSE**

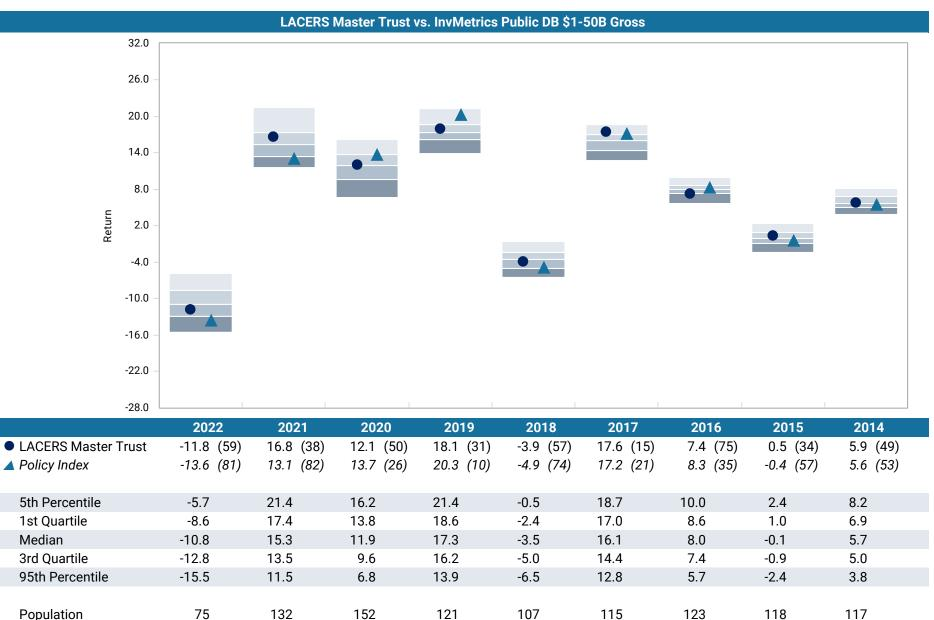


74

Los Angeles City Employees' Retirement System-LACERS Master Trust RETURN SUMMARY VS. PEER UNIVERSE



Los Angeles City Employees' Retirement System-LACERS Master Trust RETURN SUMMARY VS. PEER UNIVERSE





Los Angeles City Employees' Retirement System-LACERS Master Trust RISK STATISTICS VS. PEER UNIVERSE

Total Fund vs. InvMetrics Public DB \$5-50B Gross Sortino Tracking Standard Sharpe Deviation Alpha Ratio Ratio Error Return 8.8 8.0 0.9 1.4 -2.0 6.2 5.3 8.9 8.0 0.8 1.2 0.0 4.4 9.8 7.2 0.7 1.0 3.5 10.7 6.4 0.6 2.0 0.8 2.6 11.6 5.6 0.5 1.7 0.6 4.0 12.5 4.8 0.4 0.8 0.4 4.0 13.4 0.3 -0.1 6.0 0.2 14.3 3.2 0.2 -1.0 2.4 15.2 -1.9 0.1 0.0 8.0 3 Yrs 3 Yrs 3 Yrs 3 Yrs 3 Yrs 3 Yrs (%) (%) (%) (%) (%) (%) LACERS Master Trust 4.9 (77) 12.2 (53) 0.4 (77) 2.2 (29) 1.6 (77) 0.6 (77) Policy Index 3.6 (98) 13.3 (87) 0.0 (98) 0.3 (98) 0.4 (98) 0.0 (1) 5th Percentile 9.2 5.0 0.8 7.8 1.2 1.7 1st Quartile 6.5 9.7 3.5 0.6 0.9 2.2 Median 5.6 11.4 2.4 0.5 0.7 3.1 3rd Quartile 5.0 13.1 1.6 0.4 0.6 4.7 95th Percentile 3.9 14.2 0.6 0.3 5.8 0.4 Population 31 31 31 31 31 31



Los Angeles City Employees' Retirement System-LACERS Master Trust RISK STATISTICS VS. PEER UNIVERSE

Total Fund vs. InvMetrics Public DB \$1-50B Gross Sortino Tracking Standard Sharpe Deviation Alpha Ratio Ratio Error Return 8.0 8.0 0.8 1.4 -2.0 6.0 7.2 -1.0 5.0 0.7 1.2 10.0 0.0 6.4 4.0 A 0.6 1.0 1.0 5.6 3.0 0.5 0.8 12.0 4.8 2.0 2.0 0.6 0.4 4.0 1.0 3.0 14.0 0.3 0.4 4.0 3.2 0.0 0.2 0.2 5.0 2.4 -1.0 16.0 0.1 0.0 6.0 1.6 -2.0 18.0 -3.0 0.0 7.0 3 Yrs 3 Yrs 3 Yrs 3 Yrs 3 Yrs 3 Yrs (%) (%) (%) (%) (%) (%) LACERS Master Trust 4.9 (30) 12.2 (44) 0.4 (37) 0.6 (36) 2.2 (19) 1.6 (36) Policy Index 3.6 (76) 13.3 (74) 0.0 (78) 0.3 (78) 0.4 (77) 0.0 (1) 5th Percentile 9.2 4.5 0.7 7.0 1.1 1.7 1st Quartile 5.4 10.9 2.0 0.6 0.4 2.3 Median 4.4 12.5 1.2 0.4 0.5 2.9 3rd Quartile 3.6 13.4 0.3 0.3 0.4 3.7 95th Percentile 2.5 15.0 -1.2 0.2 5.5 0.3 62 62 62 Population 62 62 62



Los Angeles City Employees' Retirement System-LACERS Master Trust RISK STATISTICS VS. PEER UNIVERSE

			Total Fund v	s. InvM	etrics Public D	B \$5-50)B Gross				
	Return		Standard Deviation		Alpha		Sharpe Ratio		Sortino Ratio		Tracking Error
8.0		6.2	Demanon	5.0		0.9		1.4		-2.0	
7.5 –		7.1 –		4.3 –		0.8 -		1.2 -		-1.0 –	
7.0 –		8.0 –		3.6 –		0.7 –				0.0 –	
6.5 –		8.9 –		2.9 –				1.0 –		1.0 -	_
6.0 –		9.8 –		2.2 –		0.6 -		0.8 –		2.0 -	•
		10.7 -	•	1.5 –		0.5 -		0.0		3.0 -	
5.5 –		11.6 -		0.8 -	•	0.4 -	•	0.6 -		4.0 -	
5.0 -		12.5 –		0.1 –				0.4 –		5.0 –	
4.5 -		13.4 –		-0.6 –		0.3 –		0.4		6.0 –	
4.0		14.3		-1.3		0.2		0.2		7.0	
	5 Yrs (%)		5 Yrs (%)		5 Yrs (%)		5 Yrs (%)		5 Yrs (%)		5 Yrs (%)
LACERS Master Trust	5.6 (83)		10.6 (58)		1.0 (80)		0.4 (76)		0.6 (76)		1.9 (24)
Policy Index	4.9 (86)		11.6 (90)		0.0 (97)		0.4 (96)		0.5 (96)		0.0 (1)
5th Percentile	7.2		7.6		3.9		0.8		1.2		1.4
1st Quartile	6.6		8.6		2.6		0.6		0.9		1.9
Median	6.1		9.9		1.8		0.5		0.7		2.7
3rd Quartile	5.8		11.4		1.1		0.4		0.6		4.0
95th Percentile	4.7		12.4		0.1		0.4		0.5		5.2
Population	30		30		30		30		30		30



Los Angeles City Employees' Retirement System-LACERS Master Trust RISK STATISTICS VS. PEER UNIVERSE

Total Fund vs. InvMetrics Public DB \$1-50B Gross Sortino Tracking Standard Sharpe Deviation Alpha Ratio Ratio Error Return 8.0 6.0 4.8 0.8 1.2 -2.0 7.0 -1.0 7.4 4.0 0.7 1.0 8.0 0.0 6.8 3.2 A 0.6 9.0 1.0 6.2 2.4 0.8 0.5 5.6 10.0 2.0 1.6 0.6 5.0 11.0 0.8 3.0 0.4 12.0 4.0 4.4 0.0 0.4 0.3 13.0 5.0 3.8 -0.8 0.2 0.2 14.0 6.0 3.2 -1.6 2.6 15.0 -2.4 0.1 0.0 7.0 5 Yrs 5 Yrs 5 Yrs 5 Yrs 5 Yrs 5 Yrs (%) (%) (%) (%) (%) (%) LACERS Master Trust 5.6 (38) 0.4 (31) 0.6 (31) 1.9 (20) 10.6 (44) 1.0 (32) Policy Index 4.9 (50) 11.6 (79) 0.0 (70) 0.4 (63) 0.5 (63) 0.0 (1) 5th Percentile 7.7 3.2 0.7 6.9 1.1 1.5 1st Quartile 5.7 9.4 1.5 0.7 2.0 0.5 Median 10.7 0.6 0.4 0.6 2.5 4.9 3rd Quartile 4.6 11.5 -0.3 0.3 0.5 3.4 95th Percentile 3.6 13.1 -1.2 0.3 5.6 0.4 Population 61 61 61 61 61 61



Los Angeles City Employees' Retirement System-LACERS Master Trust RISK STATISTICS VS. PEER UNIVERSE

Total Fund vs. InvMetrics Public DB \$5-50B Gross Sortino Tracking Standard Sharpe Deviation Alpha Ratio Ratio Error Return 8.6 4.8 4.3 1.3 2.2 -1.6 -0.8 5.6 8.3 3.6 1.2 2.0 0.0 6.4 8.0 2.9 1.1 1.8 0.8 7.7 7.2 2.2 1.0 1.6 1.6 8.0 1.5 1.4 7.4 0.9 2.4 8.8 7.1 0.8 0.8 1.2 3.2 6.8 9.6 0.1 0.7 1.0 4.0 10.4 6.5 -0.6 0.6 0.8 4.8 6.2 11.2 -1.3 0.5 0.6 5.6 10 Yrs 10 Yrs 10 Yrs 10 Yrs 10 Yrs 10 Yrs (%) (%) (%) (%) (%) (%) LACERS Master Trust 7.7 (58) 1.3 (62) 1.5 (15) 8.6 (61) 1.2 (66) 0.8 (66) Policy Index 7.1 (85) 9.5 (90) 0.0 (92) 0.7 (92) 1.0 (88) 0.0 (1) 5th Percentile 3.4 1.9 8.2 6.0 1.1 1.2 1st Quartile 7.9 7.0 2.5 1.0 1.6 1.6 1.7 Median 7.8 7.8 1.4 2.2 0.9 3rd Quartile 7.4 9.0 1.0 0.8 1.2 3.3 95th Percentile 6.8 -0.3 4.3 10.1 0.7 1.0 27 Population 27 27 27 27 27

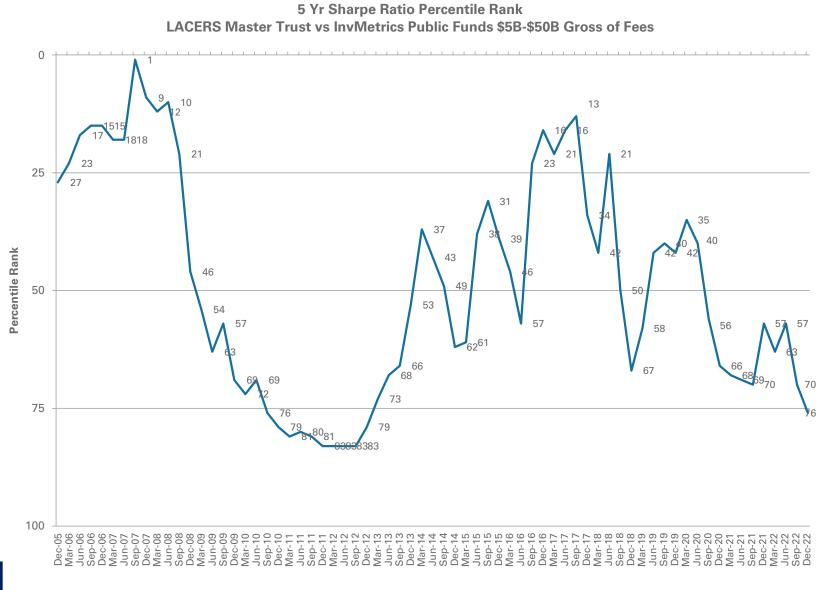


Los Angeles City Employees' Retirement System-LACERS Master Trust RISK STATISTICS VS. PEER UNIVERSE

			Total Fund v	s. InvMe	etrics Public D	B \$1-50	B Gross				
8.5	Return	4.4	Standard Deviation	4.3	Alpha	1.2	Sharpe Ratio	2.0	Sortino Ratio	-1.6	Tracking Error
8.0 -		5.3 –		3.6 -		1.1 -		1.8 -		-0.8 -	
7.5 -	•	6.2 –		2.9 –		1.0 –		1.6 –		0.0 -	
7.0 -		7.1 –		2.2 –		0.9 –		1.4 –		0.8 -	
6.5 -		8.0 –		1.5 –	•	0.8 –	•	1.2 –	•	1.6 -	•
6.0 -		8.9 –	•	0.8 -		0.7 –		1.0 –		2.4 -	
5.5 -		9.8 –		0.1 -		0.6 -		0.8 –		3.2 - 4.0 -	
5.0 -	-	10.7 –		-1.3 –		0.5 –		0.6 –		4.8 -	
4.5		11.6		-2.0		0.4		0.4		5.6	
	10 Yrs (%)		10 Yrs (%)		10 Yrs (%)		10 Yrs (%)		10 Yrs (%)		10 Yrs (%)
 LACERS Master Trust Policy Index 	7.7 (18) 7.1 (45)		8.6 (49) 9.5 <i>(80)</i>		1.2 (32) 0.0 (68)		0.8 (32) 0.7 (61)		1.3 (30) 1.0 (60)		1.5 (15) 0.0 <i>(</i> 1)
5th Percentile	7.9		6.0		2.8		1.0		1.7		1.3
1st Quartile	7.5		7.7		1.6		0.9		1.3		1.8
Median	6.9		8.6		0.5		0.7		1.1		2.2
3rd Quartile	6.4		9.3		-0.4		0.6		0.9		2.7
95th Percentile	5.5		10.5		-1.0		0.6		0.8		4.3
Population	59		59		59		59		59		59

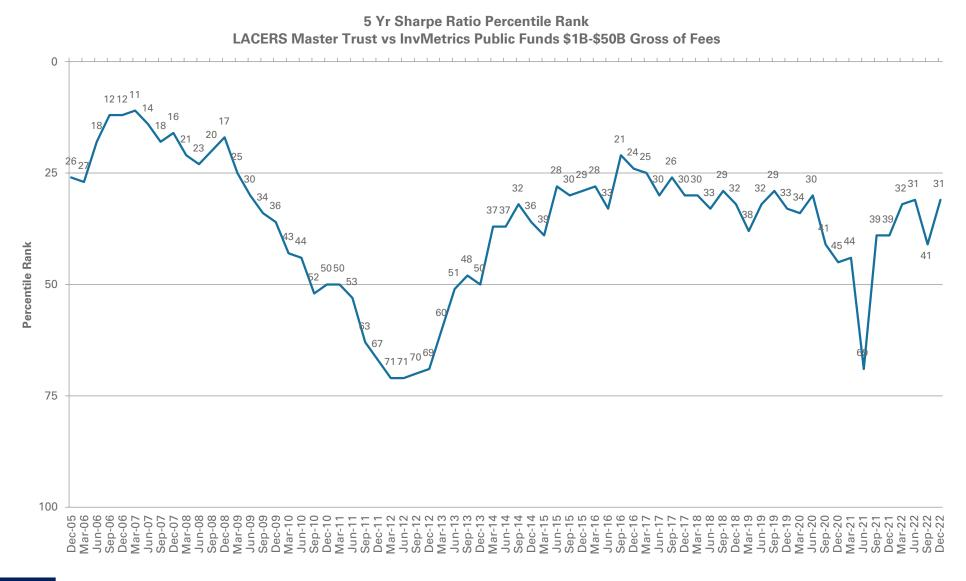


HISTORICAL RISK ADJUSTED RETURN UNIVERSE COMPARISON (\$5-\$50 B GROSS OF FEES)





HISTORICAL RISK ADJUSTED RETURN UNIVERSE COMPARISON (\$1-\$50 B GROSS OF FEES)





Board Meeting: 3/14/23 Item VIII-B

U.S. EQUITY MANAGER PERFORMANCE



Los Angeles City Employees' Retirement System-LACERS Master Trust U.S EQUITY (GROSS)

	Allocati	on				Perform	ance (%)		
	Market Value (\$)	% of Portfolio	3 Mo (%)	1 Yr (%)	3 Yrs (%)	5 Yrs (%)	10 Yrs (%)	Inception (%)	Inception Date
U.S. Equity	3,966,678,171	100.00	7.63	-18.22	7.15	8.74	12.18	8.40	Sep-01
U.S. Equity Blend			7.18	-19.21	7.07	8.79	12.13	8.10	
Over/Under			0.45	0.99	0.08	-0.05	0.05	0.30	
RhumbLine Advisers Russell 2000	264,563,339	6.67	6.27	-20.28	3.19	4.20		5.89	Apr-15
Russell 2000 Index			6.23	-20.44	3.10	4.13	9.01	5.91	
Over/Under			0.04	0.16	0.09	0.07		-0.02	
Rhumbline Advisers Russell 2000 Value	111,305,556	2.81	8.72	-14.17				4.88	Jan-21
Russell 2000 Value Index			8.42	-14.48	4.70	4.13	8.48	4.73	
Over/Under			0.30	0.31				0.15	
EAM Investors	83,105,866	2.10	3.16	-30.60	1.70	6.84		8.82	Oct-15
Russell 2000 Growth Index			4.13	-26.36	0.65	3.51	9.20	7.47	
Over/Under			-0.97	-4.24	1.05	3.33		1.35	
Principal Global Investors	274,810,710	6.93	8.19	-22.05	5.65	10.07		11.68	Aug-14
Russell Midcap Index			9.18	-17.32	5.88	7.10	10.96	8.52	
Over/Under			-0.99	-4.73	-0.23	2.97		3.16	
RhumbLine Advisers S&P 500	2,787,701,483	70.28	7.51	-17.89	7.69	9.40	12.52	6.36	Sep-00
S&P 500 Index			7.56	-18.11	7.66	9.42	12.56	6.27	
Over/Under			-0.05	0.22	0.03	-0.02	-0.04	0.09	
Copeland Capital Management	225,547,542	5.69	10.22	-12.67				13.92	Oct-20
Russell 2000 Index			6.23	-20.44	3.10	4.13	9.01	8.45	
Over/Under			3.99	7.77				5.47	
Granahan Investment Management	113,041,366	2.85	6.37	-30.89				-2.14	Oct-20
Russell 2000 Growth Index			4.13	-26.36	0.65	3.51	9.20	-0.83	
Over/Under			2.24	-4.53				-1.31	
Segall, Bryant & Hamill	106,586,283	2.69	11.62	-14.17				12.21	Oct-20
Russell 2000 Value Index			8.42	-14.48	4.70	4.13	8.48	18.42	
Over/Under			3.20	0.31				-6.21	

Note: All portfolios in U.S. Equity have mid-month inception dates. Since inception return is calculated from the first full month of performance. eA = eVestment



Los Angeles City Employees' Retirement System-LACERS Master Trust U.S. EQUITY (NET)

	Allocati	on			Ре	rformance (%)		
	Market Value (\$)	% of Portfolio	3 Mo (%)	1 Yr (%)	3 Yrs (%)	5 Yrs (%)	10 Yrs (%)	Inception (%)	Inception Date
U.S. Equity	3,966,678,171	100.00	7.61	-18.29	7.07	8.66	12.07	8.22	Sep-01
U.S. Equity Blend			7.18	-19.21	7.07	8.79	12.13	8.10	
Over/Under			0.43	0.92	0.00	-0.13	-0.06	0.12	
All Public Plans > \$1B-US Equity Segment Median									
RhumbLine Advisers Russell 2000	264,563,339	6.67	6.27 (71)	-20.29 (63)	3.19 (80)	4.20 (76)		5.89 (74)	Apr-15
Russell 2000 Index			6.23 (72)	-20.44 (64)	3.10 (80)	4.13 (77)	9.01 (71)	5.91 (74)	
Over/Under			0.04	0.15	0.09	0.07		-0.02	
eV US Small Cap Equity Median			8.64	-16.89	5.75	5.77	10.00	7.05	
Rhumbline Advisers Russell 2000 Value	111,305,556	2.81	8.72 (80)	-14.17 (72)				4.88 (70)	Jan-21
Russell 2000 Value Index			8.42 (84)	- 14.48 (75)	4.70 (74)	4.13 (80)	8.48 (83)	4.73 (70)	
Over/Under			0.30	0.31				0.15	
eV US Small-Mid Cap Value Equity Median			10.83	-9.84	6.31	5.72	9.58	7.17	
EAM Investors	83,105,866	2.10	2.98 (66)	- <mark>31.11</mark> (73)	0.99 (88)	6.10 (68)		8.06 (85)	Oct-15
Russell 2000 Growth Index			4.13 (54)	- <mark>26.36</mark> (38)	0.65 (91)	3.51 (88)	9.20 (91)	7.47 (87)	
Over/Under			-1.15	-4.75	0.34	2.59		0.59	
eV US Small Cap Growth Equity Median			4.40	-28.17	4.25	7.69	10.97	10.25	
Principal Global Investors	274,810,710	6.93	8.11 (58)	-22.34 (62)	5.29 (58)	9.68 (12)		11.28 (5)	Aug-14
Russell Midcap Index			9.18 (47)	- 17.32 (53)	5.88 (50)	7.10 (51)	10.96 (42)	8.52 (46)	
Over/Under			-1.07	-5.02	-0.59	2.58		2.76	
eV US Mid Cap Equity Median			8.81	-16.09	5.80	7.12	10.69	8.33	
RhumbLine Advisers S&P 500	2,787,701,483	70.28	7.51 (66)	-17.90 (61)	7.68 (37)	9.39 (30)	12.52 (26)	N/A	Sep-00
S&P 500 Index			7.56 (65)	- <mark>18</mark> .11 (62)	7.66 (37)	9.42 (30)	12.56 (24)		
Over/Under			-0.05	0.21	0.02	-0.03	-0.04		
eV US Large Cap Equity Median			9.66	-15.01	6.90	8.36	11.49		

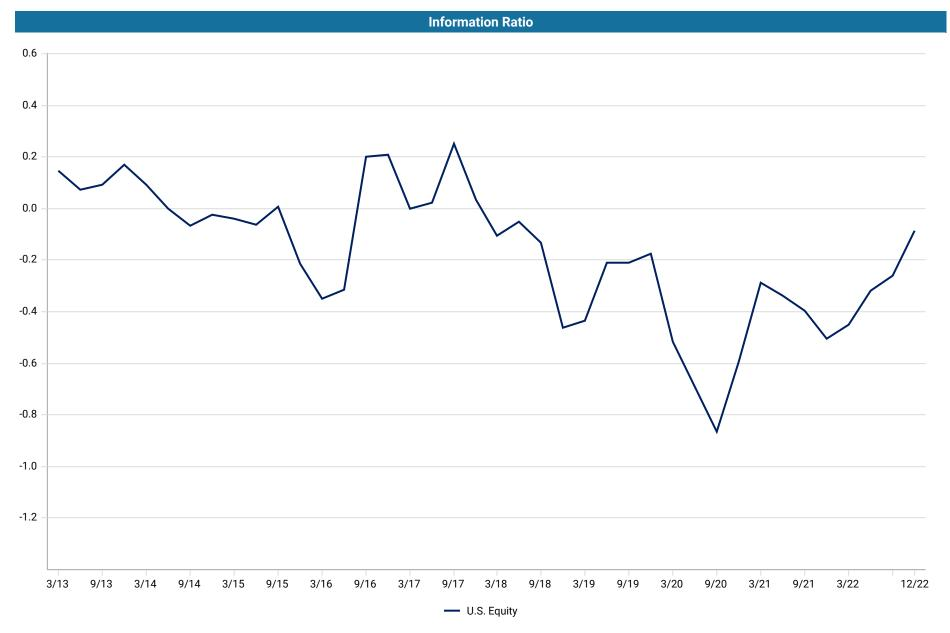
Note: All portfolios in U.S. Equity have mid-month inception dates. Since inception return is calculated from the first full month of performance. eA = eVestment

Los Angeles City Employees' Retirement System-LACERS Master Trust U.S. EQUITY (NET)

	Allocatio	on			Pe	rformance (%)		
	Market Value (\$)	% of Portfolio	3 Mo (%)	1 Yr (%)	3 Yrs (%)	5 Yrs (%)	10 Yrs (%)	Inception (%)	Inception Date
Copeland Capital Management	225,547,542	5.69	10.11 (34)	-13.06 (31)				13.51 (47)	Oct-20
Russell 2000 Index			6.23 (72)	- <mark>20.44</mark> (64)	3.10 (80)	4.13 (77)	9.01 (71)	8.45 (68)	
Over/Under			3.88	7.38				5.06	
eV US Small Cap Equity Median			8.64	-16.89	5.75	5.77	10.00	12.70	
Granahan Investment Management	113,041,366	2.85	6.21 (23)	-31.38 (74)				<mark>-2.77</mark> (72)	Oct-20
Russell 2000 Growth Index			4.13 (54)	- <mark>26.36</mark> (38)	0.65 (91)	3.51 (88)	9.20 (91)	- <mark>0.83</mark> (60)	
Over/Under			2.08	-5.02				-1.94	
eV US Small Cap Growth Equity Median			4.40	-28.17	4.25	7.69	10.97	0.57	
Segall, Bryant & Hamill	106,586,283	2.69	11.48 (43)	-14.67 (75)				11.59 (91)	Oct-20
Russell 2000 Value Index			8.42 (80)	-14.48 (73)	4.70 (72)	4.13 (66)	8.48 (67)	18.42 (54)	
Over/Under			3.06	-0.19				-6.83	
eV US Small Cap Value Equity Median			10.77	-11.69	6.18	4.70	9.26	19.42	

Note: All portfolios in U.S. Equity have mid-month inception dates. Since inception return is calculated from the first full month of performance. eA = eVestment

Los Angeles City Employees' Retirement System-LACERS Master Trust U.S. EQUITY ROLLING 5 YEAR INFORMATION RATIO





Board Meeting: 3/14/23 Item VIII-B

December 31, 2022

INVESTMENT MANAGER REPORT CARD U.S. EQUITY

U.S. Equity Managers	Inception Date	Mandate		nt Quarter (Net)	One Ye	ear (Net)	Three `	Years (Net)	Five Ye	ears (Net)	Since Inception (Net)	Annual Mgt Fee Paid \$ (000)	Comments
	Date		Index	Universe	Index	Universe	Index	Universe	Index	Universe	Index	Faiu \$ (000)	
Principal Global Investors	Jul-14	Mid Cap	×	×	×	×	×	×	✓	✓	✓	1133.1	Performance compliant with LACERS' Manager Monitoring Policy
EAM Investors	Sep-15	Small Cap Growth	×	×	×	*	✓	×	✓	*	✓	760.6	Performance compliant with LACERS' Manager Monitoring Policy
Copeland	Oct-20	Small Cap Core	✓	1	×	✓	N/A	N/A	N/A	N/A	✓	1108.7	Newly hired manager pursuant to Section VIII.D of the Manager Monitoring Policy
Granahan	Oct-20	Small Cap Growth	1	1	×	×	N/A	N/A	N/A	N/A	×	622.1	Newly hired manager pursuant to Section VIII.D of the Manager Monitoring Policy
Segall Bryant & Hamill	Oct-20	Small Cap Value	✓	~	×	×	N/A	N/A	N/A	N/A	*	565.8	Newly hired manager pursuant to Section VIII.D of the Manager Monitoring Policy. Placed on watch status for organizational change as of 2/9/21; removed from watch status as of 5/6/2022.
RhumbLine (Passive)	Dec-20	R2000 Value	~	×	✓	×	N/A	N/A	N/A	N/A	✓	8.426	Performance compliant with LACERS' Manager Monitoring Policy
RhumbLine (Passive)	Feb-93	S&P 500	×	×	✓	×	✓	1	×	✓	44	212.4	Performance compliant with LACERS' Manager Monitoring Policy
RhumbLine (Passive)	Jun-15	R2000	1	3L	×	2	✓	32	×	×	×	18.2	Performance compliant with LACERS' Manager Monitoring Policy

Note: Managers are placed on Watch List for concerns with organization, process and performance. Managers are normally on the Watch List for 12 months though may be longer if manager issues remain but not severe enough to warrant termination recommendation.

- Annual Management Fee Paid as of fiscal year ending June 30, 2022.
- * Where net of fees performance is not available gross of fee returns are evaluated.





Board Meeting: 3/14/23 Item VIII-B

NON-U.S. EQUITY MANAGER PERFORMANCE



Los Angeles City Employees' Retirement System-LACERS Master Trust NON-U.S. EQUITY (GROSS)

	Allocati	on				Perform	ance (%)		
	Market Value (\$)	% of Portfolio	3 Mo (%)	1 Yr (%)	3 Yrs (%)	5 Yrs (%)	10 Yrs (%)	Inception (%)	Inception Date
Non-U.S. Equity	5,406,192,808	100.00	13.72	-17.56	1.56	1.97	5.30	5.00	Nov-94
MSCI AC World ex USA (Net)			<u>14.28</u>	<u>-16.00</u>	<u>0.07</u>	<u>0.88</u>	<u>3.80</u>	<u>4.67</u>	
Over/Under			-0.56	-1.56	1.49	1.09	1.50	0.33	
Developed ex-U.S.	3,856,153,621	71.33	15.76	-15.26	2.16	2.57	5.76	6.86	Jul-12
MSCI EAFE (Net)			<u>17.34</u>	<u>-14.45</u>	<u>0.87</u>	<u>1.54</u>	<u>4.67</u>	<u>5.75</u>	
Over/Under			-1.58	-0.81	1.29	1.03	1.09	1.11	
Barrow Hanley	509,465,295	9.42	18.88	-0.49	6.12	4.51	-	4.66	Dec-13
MSCI EAFE Value Index (Net)			<u>19.64</u>	<u>-5.58</u>	<u>0.65</u>	<u>0.17</u>	-	<u>1.68</u>	
Over/Under			-0.76	5.09	5.47	4.34	-	2.98	
Lazard Asset Management	516,124,554	9.55	14.54	-16.08	0.45	1.96	-	3.75	Dec-13
MSCI EAFE (Net)			<u>17.34</u>	<u>-14.45</u>	<u>0.87</u>	<u>1.54</u>	-	<u>2.97</u>	
Over/Under			-2.80	-1.63	-0.42	0.42	-	0.78	
MFS Institutional Advisors	535,357,153	9.90	13.96	-14.14	2.98	5.09	-	6.27	Nov-13
MSCI World ex USA Growth NR USD			<u>14.27</u>	<u>-22.68</u>	<u>0.71</u>	<u>2.56</u>	-	<u>3.99</u>	
Over/Under			-0.31	8.54	2.27	2.53	-	2.28	
Oberweis Asset Mgmt	305,733,654	5.66	12.63	-36.79	3.17	1.36	-	5.99	Feb-14
MSCI EAFE Small Cap (Net)			<u>15.79</u>	<u>-21.39</u>	<u>-0.93</u>	<u>-0.05</u>	-	<u>4.13</u>	
Over/Under			-3.16	-15.40	4.10	1.41	-	1.86	
SSgA World ex US IMI	1,686,956,599	31.20	16.01	-14.80	1.73	2.19	5.25	4.42	Jul-98
MSCI World ex U.S. IMI Index (Net)			<u>16.04</u>	<u>-15.26</u>	<u>1.05</u>	<u>1.59</u>	<u>4.73</u>	<u>4.46</u>	
Over/Under			-0.03	0.46	0.68	0.60	0.52	-0.04	
State Street EAFE SC	302,516,366	5.60	15.72	-20.91	-	-	-	-6.68	Jan-21
MSCI EAFE Small Cap (Net)			<u>15.79</u>	<u>-21.39</u>	-	-	-	<u>-6.97</u>	
Over/Under			-0.07	0.48	-	-	-	0.29	

Note: The Barrow Hanley, Lazard, MFS, Oberweis, MSCI EAFE SC, Axiom Emerging Markets, DFA Emerging Markets, State Street Emerging Markets, Wasatch, portfolios have mid-month inception dates. Since inception return is calculated from the first full month of performance. eA = eVestment



Los Angeles City Employees' Retirement System-LACERS Master Trust NON-U.S. EQUITY (GROSS)

	Allocati	on				Perform	ance (%)		
	Market Value (\$)	% of Portfolio	3 Mo (%)	1 Yr (%)	3 Yrs (%)	5 Yrs (%)	10 Yrs (%)	Inception (%)	Inception Date
Emerging Markets	1,550,039,186	28.67	8.78	-23.57	-0.32	-0.05	2.06	3.25	Jul-12
MSCI Emerging Markets (Net)			<u>9.70</u>	<u>-20.09</u>	<u>-2.69</u>	<u>-1.40</u>	<u>1.44</u>	<u>2.62</u>	
Over/Under			-0.92	-3.48	2.37	1.35	0.62	0.63	
Axiom Emerging Markets	271,432,364	5.02	6.35	-30.60	-3.76	-1.48	-	2.70	May-14
MSCI Emerging Markets (Net)			<u>9.70</u>	<u>-20.09</u>	<u>-2.69</u>	<u>-1.40</u>	-	<u>1.98</u>	
Over/Under			-3.35	-10.51	-1.07	-0.08	-	0.72	
MSCI Emerging Markets Growth (Net)			<u>9.64</u>	<u>-23.96</u>	<u>-2.93</u>	<u>-1.33</u>	-	<u>3.13</u>	
Over/Under			-3.29	-6.64	-0.83	-0.15	-	-0.43	
DFA Emerging Markets	465,961,257	8.62	11.22	-10.41	1.92	0.61	-	1.70	Aug-14
MSCI Emerging Markets Value (Net)			<u>9.77</u>	<u>-15.83</u>	<u>-2.62</u>	<u>-1.59</u>	-	<u>-0.34</u>	
Over/Under			1.45	5.42	4.54	2.20	-	2.04	
State Street Emerging Markets	550,822,451	10.19	10.27	-20.11	-	-	-	-11.77	Jan-21
MSCI Emerging Markets (Net)			<u>9.70</u>	<u>-20.09</u>	-	-	-	<u>-11.75</u>	
Over/Under			0.57	-0.02	-	-	-	-0.02	
Wasatch Global Investors	261,665,323	4.84	4.25	-38.35	-	-	-	-8.39	Jan-21
MSCI Emerging Markets Small Cap (Net)			<u>8.20</u>	<u>-18.02</u>	-	-	-	<u>-1.33</u>	
Over/Under			-3.95	-20.33	-	-	-	-7.06	
Sanctioned Asset	157,580	0.00	0.00	-	-	-	-	0.00	Jun-22

Note: The Barrow Hanley, Lazard, MFS, Oberweis, MSCI EAFE SC, Axiom Emerging Markets, DFA Emerging Markets, State Street Emerging Markets, Wasatch, portfolios have mid-month inception dates. Since inception return is calculated from the first full month of performance. eA = eVestment



Los Angeles City Employees' Retirement System-LACERS Master Trust NON-U.S. EQUITY (NET)

	Allocatio	on	Performance (%)										
	Market Value (\$)	% of Portfolio	3 Mo (%)	1 Yr (%)	3 Yrs (%)	5 Yrs (%)	10 Yrs (%)	Inception (%)	Inception Date				
Non-U.S. Equity	5,406,192,808	100.00	13.64 (66)	-17.83 (46)	1.23 (42)	1.62 (45)	4.95 (51)	5.59 (53)	Jun-01				
MSCI AC World ex USA (Net)			<u>14.28</u> (56)	<u>-16.00</u> (36)	<u>0.07</u> (64)	<u>0.88</u> (64)	<u>3.80</u> (82)	<u>4.87</u> (77)					
Over/Under			-0.64	-1.83	1.16	0.74	1.15	0.72					
eV All ACWI ex-US Equity Median			14.51	-18.72	0.78	1.38	4.96	5.78					
Developed ex-U.S.	3,856,153,621	71.33	15.70	-15.47	1.89	2.28	5.47	6.57	Jul-12				
MSCI EAFE (Net)			<u>17.34</u>	<u>-14.45</u>	<u>0.87</u>	<u>1.54</u>	<u>4.67</u>	<u>5.75</u>					
Over/Under			-1.64	-1.02	1.02	0.74	0.80	0.82					
Barrow Hanley	509,465,295	9.42	18.76 (42)	- <mark>0.93</mark> (2)	5.65 (3)	4.02 (7)	-	4.16 (11)	Dec-13				
MSCI EAFE Value Index (Net)			<u>19.64</u> (31)	<u>-5.58</u> (20)	<u>0.65</u> (59)	<u>0.17</u> (62)	-	<u>1.68</u> (79)					
Over/Under			-0.88	4.65	5.00	3.85	-	2.48					
eV EAFE Value Equity Median			18.42	-9.19	1.50	0.98	-	2.58					
Lazard Asset Management	516,124,554	9.55	14.42 (81)	- <mark>16.48</mark> (53)	- <mark>0.03</mark> (65)	1.45 (48)	-	3.23 (56)	Dec-13				
MSCI EAFE (Net)			<u>17.34</u> (36)	<u>-14.45</u> (41)	<u>0.87</u> (53)	<u>1.54</u> (46)	-	<u>2.97</u> (66)					
Over/Under			-2.92	-2.03	-0.90	-0.09	-	0.26					
eV All EAFE Equity Median			16.47	-15.83	1.00	1.36	-	3.41					
MFS Institutional Advisors	535,357,153	9.90	13.86 (70)	-14.48 (1)	2.58 (1)	4.65 (1)	-	5.79 (1)	Nov-13				
MSCI World ex USA Growth NR USD			<u>14.27</u> (67)	<u>-22.68</u> (41)	<u>0.71</u> (48)	<u>2.56</u> (25)	-	<u>3.99</u> (25)					
Over/Under			-0.41	8.20	1.87	2.09	-	1.80					
eV EAFE All Cap Growth Median			14.58	-23.70	0.34	2.08	-	3.82					
Oberweis Asset Mgmt	305,733,654	5.66	12.44 (97)	- <mark>37.28</mark> (97)	2.36 (22)	0.54 (43)	-	5.13 (18)	Feb-14				
MSCI EAFE Small Cap (Net)			<u>15.79</u> (62)	<u>-21.39</u> (55)	<u>-0.93</u> (58)	<u>-0.05</u> (55)	-	<u>4.13</u> (48)					
Over/Under			-3.35	-15.89	3.29	0.59	-	1.00					
eV EAFE Small Cap Equity Median			16.47	-21.17	-0.16	0.16	-	4.07					

Note: The Barrow Hanley, Lazard, MFS, Oberweis, MSCI EAFE SC, Axiom Emerging Markets, DFA Emerging Markets, State Street Emerging Markets, Wasatch, portfolios have mid-month inception dates. Since inception return is calculated from the first full month of performance. eA = eVestment



Los Angeles City Employees' Retirement System-LACERS Master Trust NON-U.S. EQUITY (NET)

	Allocatio	on							
	Market Value (\$)	% of Portfolio	3 Mo (%)	1 Yr (%)	3 Yrs (%)	5 Yrs (%)	10 Yrs (%)	Inception (%)	Inception Date
SSgA World ex US IMI	1,686,956,599	31.20	16.00 (56)	- <mark>14.82</mark> (33)	1.71 (34)	2.17 (27)	5.22 (48)	N/A	Jul-98
MSCI World ex U.S. IMI Index (Net)			<u>16.04</u> (54)	<u>-15.26</u> (37)	<u>1.05</u> (47)	<u>1.59</u> (42)	<u>4.73</u> (67)		
Over/Under			-0.04	0.44	0.66	0.58	0.49		
eV EAFE Core Equity Median			16.31	-16.72	0.74	1.17	5.10		
State Street EAFE SC	302,516,366	5.60	15.71 (65)	- <mark>20.94</mark> (49)	-	-	-	<mark>-6.71</mark> (54)	Jan-21
MSCI EAFE Small Cap (Net)			<u>15.79</u> (62)	<u>-21.39</u> (55)	-	-	-	<u>-6.97</u> (55)	
Over/Under			-0.08	0.45	-	-	-	0.26	
eV EAFE Small Cap Equity Median			16.47	-21.17	-	-	-	-6.16	
Emerging Markets	1,550,039,186	28.67	8.66	-24.02	-0.82	-0.57	1.49	2.66	Jul-12
MSCI Emerging Markets (Net)			<u>9.70</u>	<u>-20.09</u>	<u>-2.69</u>	<u>-1.40</u>	<u>1.44</u>	<u>2.62</u>	
Over/Under			-1.04	-3.93	1.87	0.83	0.05	0.04	
Axiom Emerging Markets	271,432,364	5.02	6.20 (88)	- <mark>31.17</mark> (95)	- 4.44 (84)	- <mark>2.17</mark> (78)	-	2.01 (63)	May-14
MSCI Emerging Markets (Net)			<u>9.70</u> (61)	<u>-20.09</u> (52)	<u>-2.69</u> (64)	<u>-1.40</u> (62)	-	<u>1.98</u> (63)	
Over/Under			-3.50	-11.08	-1.75	-0.77	-	0.03	
eV Emg Mkts Equity Median			10.27	-19.96	-1.62	-0.74	-	2.38	
MSCI Emerging Markets Growth (Net)			<u>9.64</u> (62)	<u>-23.96</u> (74)	<u>-2.93</u> (66)	<u>-1.33</u> (61)	-	<u>3.13</u> (32)	
Over/Under			-3.44	-7.21	-1.51	-0.84	-	-1.12	
DFA Emerging Markets	465,961,257	8.62	11.10 (36)	- <mark>10.78</mark> (11)	1.45 (24)	0.13 (34)	-	1.22 (65)	Aug-14
MSCI Emerging Markets Value (Net)			<u>9.77</u> (59)	<u>-15.83</u> (27)	<u>-2.62</u> (63)	<u>-1.59</u> (66)	-	<u>-0.34</u> (94)	
Over/Under			1.33	5.05	4.07	1.72	-	1.56	
eV Emg Mkts Equity Median			10.27	-19.96	-1.62	-0.74	-	1.56	
State Street Emerging Markets	550,822,451	10.19	10.25 (51)	- <mark>20.14</mark> (53)	-	-	-	-11.80 (58)	Jan-21
MSCI Emerging Markets (Net)			<u>9.70</u> (61)	<u>-20.09</u> (52)	-	-	-	<u>-11.75</u> (57)	
Over/Under			0.55	-0.05	-	-	-	-0.05	
eV Emg Mkts Equity Median			10.27	-19.96	-	-	-	-10.14	

Note: The Barrow Hanley, Lazard, MFS, Oberweis, MSCI EAFE SC, Axiom Emerging Markets, DFA Emerging Markets, State Street Emerging Markets, Wasatch, portfolios have mid-month inception dates. Since inception return is calculated from the first full month of performance. eA = eVestment



Los Angeles City Employees' Retirement System-LACERS Master Trust NON-U.S. EQUITY (NET)

	Allocati	on	Performance (%)										
	Market Value (\$)	% of Portfolio	3 Mo (%)	1 Yr (%)	3 Yrs (%)	5 Yrs (%)	10 Yrs (%)	Inception (%)	Inception Date				
Wasatch Global Investors	261,665,323	4.84	3.95 (93)	- <mark>39.22</mark> (100)	-	-	-	- <mark>9.32</mark> (90)	Jan-21				
MSCI Emerging Markets Small Cap (Net)			<u>8.20</u> (77)	<u>-18.02</u> (57)	-	-	-	<u>-1.33</u> (51)					
Over/Under			-4.25	-21.20	-	-	-	-7.99					
eV Emg Mkts Small Cap Equity Median			10.54	-16.82	-	-	-	-1.33					
Sanctioned Asset	157,580	0.00	0.00	-	-	-	-	0.00	Jun-22				

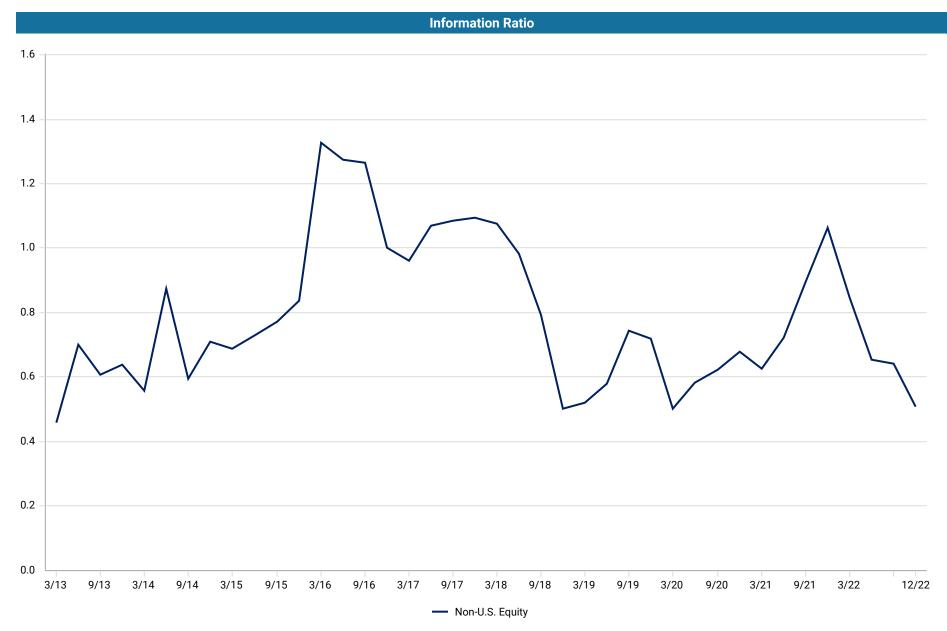
Note: The Barrow Hanley, Lazard, MFS, Oberweis, MSCI EAFE SC, Axiom Emerging Markets, DFA Emerging Markets, State Street Emerging Markets, Wasatch, portfolios have mid-month inception dates. Since inception return is calculated from the first full month of performance. eA = eVestment



Board Meeting: 3/14/23 Item VIII-B

December 31, 2022

Los Angeles City Employees' Retirement System-LACERS Master Trust De NON-U.S. EQUITY ROLLING 5 YEAR INFORMATION RATIO



INVESTMENT MANAGER REPORT CARD NON-U.S. EQUITY

Non-U.S. Equity Managers	Inception Date	Mandate		nt Quarter (Net) Universe	One Ye Index					ears (Net) Universe	Since Inception (Net) Index	Annual Mgt Fee Paid \$ (000)	Comments
SSgA (Passive)	Dec-20	Emerging Markets	×	×	×	×	N/A	N/A	N/A	N/A	*	141.2	Performance compliant with LACERS' Manager Monitoring Policy
Axiom International	Mar-14	Emerging Markets	×	×	x	×	x	×	×	×	✓	2,182.0	Released from Watch as of 10/1/22
DFA Emerging Markets	Jul-14	Emerging Markets	✓	1	~	×	1	1	~	~	✓	1,786.4	Performance compliant with LACERS' Manager Monitoring Policy
Wasatch	Dec-20	Emerging Markets Small Cap	32	x	x	×	N/A	N/A	N/A	N/A	×	2,300.0	Newly hired manager pursuant to Section VIII.D of the Manager Monitoring Policy
Oberweis Asset Mgt.	Jan-14	Non-U.S. Developed	×	×	×	×	1	1	~	~	1	2,378.7	Performance compliant with LACERS' Manager Monitoring Policy
Barrow, Hanley, Mewhinney & Strauss	Nov-13	Non-U.S. Developed	×	~	~	~	~	~	~	~	✓	2,345.7	On Watch in August 2020 due to organizational change, Watch status extended in August 2021 due to organizational change and AUM Strategy Concentration. Watch extended in August 2022 due to Pendal acquisition.
Lazard Asset Mgt.	Nov-13	Non-U.S. Developed	*	*	*	*	×	*	×	✓	✓	2,719.0	Removed from Watch status as of September 2022.
MFS Institutional Advisors	Oct-13	Non-U.S. Developed	×	×	~	~	1	1	~	~	1	2,309.0	Performance compliant with LACERS' Manager Monitoring Policy
SsgA (Passive)	Dec-20	Non-U.S. Developed Small Cap	×	×	~	~	N/A	N/A	N/A	N/A	1	128.5	Performance compliant with LACERS' Manager Monitoring Policy
SsgA (Passive)	Aug-93	Non-U.S. Developed	*	x	✓	~	~	✓	✓	~	~	447.7	Performance compliant with LACERS' Manager Monitoring Policy

Note: Managers are placed on Watch List for concerns with organization, process and performance. Managers are normally on the Watch List for 12 months though may be longer if manager issues remain but not severe enough to warrant termination recommendation.

- Annual Management Fee Paid as of fiscal year ending June 30, 2022.
- * Where net of fees performance is not available gross of fee returns are evaluated.
- Legend

 ✓
 Outperformed

 Image: Second state
 Underperformed

 =
 Equal to

 ✓
 Gross Return



Board Meeting: 3/14/23 Item VIII-B

CORE FIXED INCOME MANAGER PERFORMANCE



Los Angeles City Employees' Retirement System-LACERS Master Trust CORE FIXED INCOME (GROSS)

	Allocati	on			Performance (%)						
	Market Value (\$)	% of Portfolio	3 Mo (%)	1 Yr (%)	3 Yrs (%)	5 Yrs (%)	10 Yrs (%)	Inception (%)	Inception Date		
Core Fixed Income	2,925,487,778	100.00	1.89	-12.69	-1.94	0.55	1.57	1.91	Jul-12		
Core Fixed Income Blend			<u>1.87</u>	<u>-13.01</u>	<u>-2.71</u>	<u>0.02</u>	<u>1.07</u>	<u>1.27</u>			
Over/Under			0.02	0.32	0.77	0.53	0.50	0.64			
Loomis Sayles & Co. Core Fixed Income	570,810,615	19.51	1.82	-12.85	-1.48	0.98	2.06	8.19	Jul-80		
Loomis Custom Benchmark			<u>1.87</u>	<u>-13.01</u>	<u>-2.71</u>	<u>0.02</u>	<u>1.07</u>	<u>6.76</u>			
Over/Under			-0.05	0.16	1.23	0.96	0.99	1.43			
SSgA U.S. Aggregate Bond	696,016,642	23.79	1.69	-13.15	-2.75	0.01	-	1.07	Aug-14		
Blmbg. U.S. Aggregate Index			<u>1.87</u>	<u>-13.01</u>	<u>-2.71</u>	<u>0.02</u>	-	<u>1.07</u>			
Over/Under			-0.18	-0.14	-0.04	-0.01	-	0.00			
Baird Advisors Core Fixed Income	544,110,471	18.60	2.12	-13.19	-	-	-	-8.86	Jul-21		
Blmbg. U.S. Aggregate Index			<u>1.87</u>	<u>-13.01</u>	-	-	-	<u>-8.83</u>			
Over/Under			0.25	-0.18	-	-	-	-0.03			
Garcia Hamilton & Associates	369,351,458	12.63	2.15	-11.18	-	-	-	-7.60	Jul-21		
Blmbg. U.S. Aggregate Index			<u>1.87</u>	<u>-13.01</u>	-	-	-	<u>-8.83</u>			
Over/Under			0.28	1.83	-	-	-	1.23			
JP Morgan Investment Management	367,927,830	12.58	1.79	-12.07	-	-	-	-8.15	Jul-21		
Blmbg. U.S. Aggregate Index			<u>1.87</u>	<u>-13.01</u>	-	-	-	<u>-8.83</u>			
Over/Under			-0.08	0.94	-	-	-	0.68			
Income Research & Management	377,264,147	12.90	1.83	-12.84	-	-	-	-8.72	Jul-21		
Blmbg. U.S. Aggregate Index			<u>1.87</u>	<u>-13.01</u>	-	-	-	<u>-8.83</u>			
Over/Under			-0.04	0.17	-	-	-	0.11			

Note: All portfolios in Core Fixed Income have mid-month inception dates. Since inception return is calculated from the first full month of performance. - Core Fixed Income Blend = 100% Bloomberg U.S. Aggregate Index

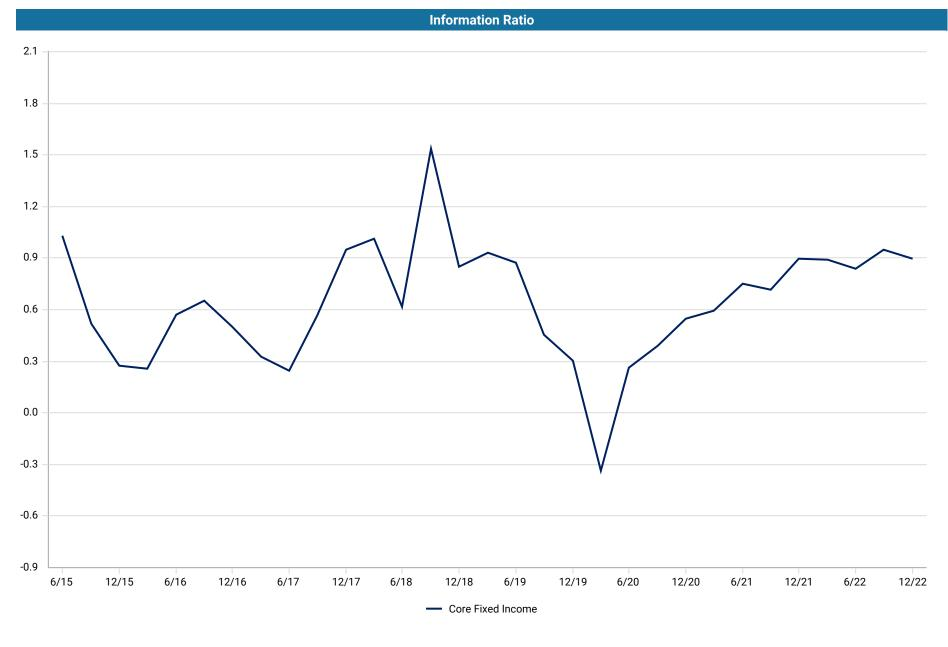
Los Angeles City Employees' Retirement System-LACERS Master Trust CORE FIXED INCOME (NET)

	Allocatio	on			Performance (%)						
	Market Value (\$)	% of Portfolio	3 Mo (%)	1 Yr (%)	3 Yrs (%)	5 Yrs (%)	10 Yrs (%)	Inception (%)	Inception Date		
Core Fixed Income	2,925,487,778	100.00	1.87	-12.78	-2.03	0.45	1.46	1.80	Jul-12		
Core Fixed Income Blend			<u>1.87</u>	<u>-13.01</u>	<u>-2.71</u>	<u>0.02</u>	<u>1.07</u>	<u>1.27</u>			
Over/Under			0.00	0.23	0.68	0.43	0.39	0.53			
Loomis Sayles & Co. Core Fixed Income	570,810,615	19.51	1.79 (51)	-12.97 (43)	-1. <mark>6</mark> 1 (8)	0.85 (5)	1.93 (4)	8.12 (-)	Jul-80		
Loomis Custom Benchmark			<u>1.87</u> (43)	<u>-13.01</u> (45)	<u>-2.71</u> (80)	<u>0.02</u> (75)	<u>1.07</u> (72)	<u>6.76</u> (-)			
Over/Under			-0.08	0.04	1.10	0.83	0.86	1.36			
eV US Core Fixed Inc Median			1.79	-13.06	-2.38	0.24	1.26	-			
SSgA U.S. Aggregate Bond	696,016,642	23.79	1.68 (60)	-13.17 (58)	- <mark>2.78</mark> (83)	-0.02 (78)	-	1.04 (77)	Aug-14		
Blmbg. U.S. Aggregate Index			<u>1.87</u> (43)	<u>-13.01</u> (45)	<u>-2.71</u> (80)	<u>0.02</u> (75)	-	<u>1.07</u> (72)			
Over/Under			-0.19	-0.16	-0.07	-0.04	-	-0.03			
eV US Core Fixed Inc Median			1.79	-13.06	-2.38	0.24	-	1.26			
Baird Advisors Core Fixed Income	544,110,471	18.60	2.09 (22)	-13.29 (64)	-	-	-	- <mark>8.94</mark> (54)	Jul-21		
Blmbg. U.S. Aggregate Index			<u>1.87</u> (43)	<u>-13.01</u> (45)	-	-	-	<u>-8.83</u> (41)			
Over/Under			0.22	-0.28	-	-	-	-0.11			
eV US Core Fixed Inc Median			1.79	-13.06	-	-	-	-8.91			
Garcia Hamilton & Associates	369,351,458	12.63	2.12 (19)	- 11.30 (10)	-	-	-	-7.70 (9)	Jul-21		
Blmbg. U.S. Aggregate Index			<u>1.87</u> (43)	<u>-13.01</u> (45)	-	-	-	<u>-8.83</u> (41)			
Over/Under			0.25	1.71	-	-	-	1.13			
eV US Core Fixed Inc Median			1.79	-13.06	-	-	-	-8.91			
JP Morgan Investment Management	367,927,830	12.58	1.79 (51)	-12.16 (18)	-	-	-	- <mark>8.23</mark> (16)	Jul-21		
Blmbg. U.S. Aggregate Index			<u>1.87</u> (43)	<u>-13.01</u> (45)	-	-	-	<u>-8.83</u> (41)			
Over/Under			-0.08	0.85	-	-	-	0.60			
eV US Core Fixed Inc Median			1.79	-13.06	-	-	-	-8.91			
Income Research & Management	377,264,147	12.90	1.80 (50)	-12.95 (42)	-	-	-	- <mark>8.82</mark> (38)	Jul-21		
Blmbg. U.S. Aggregate Index			<u>1.87</u> (43)	<u>-13.01</u> (45)	-	-	-	<u>-8.83</u> (41)			
Over/Under			-0.07	0.06	-	-	-	0.01			
eV US Core Fixed Inc Median			1.79	-13.06	-	-	-	-8.91			

Note: All portfolios in Core Fixed Income have mid-month inception dates. Since inception return is calculated from the first full month of performance.

- Core Fixed Income Blend = 100% Bloomberg U.S. Aggregate Index

Los Angeles City Employees' Retirement System-LACERS Master Trust CORE FIXED INCOME 3 YEAR INFORMATION RATIO

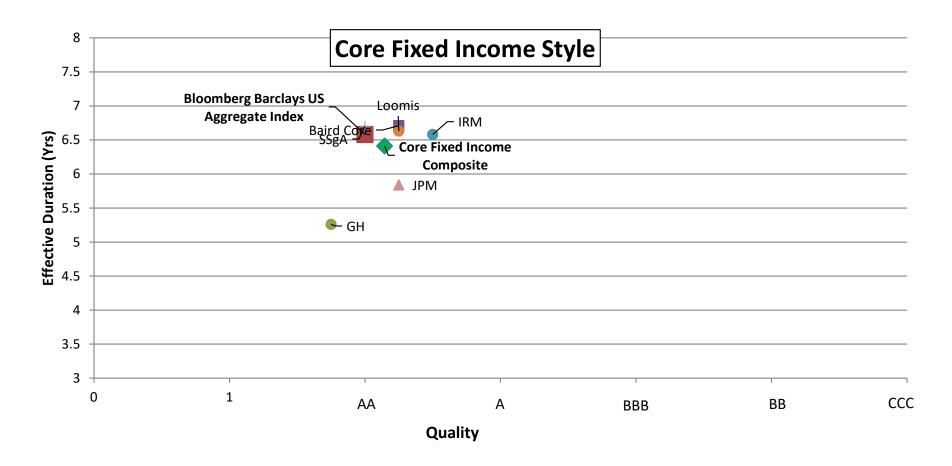




Board Meeting: 3/14/23 Item VIII-B

December 31, 2022

CORE FIXED INCOME STYLE ANALYSIS



- LACERS Core Fixed Income Composite has a slightly lower duration (interest rate risk) than its benchmark.
- The Core Fixed Income Composite has slightly lower average quality rating than its benchmark.



INVESTMENT MANAGER REPORT CARD CORE FIXED INCOME

Core Fixed Income Managers	Inception Date	Mandate	(nt Quarter Net)	One Ye					ears (Net)	(Net)	Annual Mgt Fee Paid \$ (000)	Comments
Loomis Sayles	Jul-80	Core	Index =	Universe	Index	Universe	Index	Universe	Index	Universe	Index	887.5	Performance compliant with LACERS' Manager Monitoring Policy
Baird Advisors	Jul-80 Jul-21	Core	- ~	✓	*	×	N/A	N/A	N/A	N/A	×	673.3	Newly hired manager pursuant to Section VIII.D of the Manager Monitoring Policy
Garcia Hamilton	Jul-21	Core	1	1	1	1	N/A	N/A	N/A	N/A	1	514.0	Newly hired manager pursuant to Section VIII.D of the Manager Monitoring Policy
IR&M	Jul-21	Core	x	=	1	✓	N/A	N/A	N/A	N/A	~	544.4	Newly hired manager pursuant to Section VIII.D of the Manager Monitoring Policy
J.P. Morgan	Jul-21	Core	×	×	1	✓	N/A	N/A	N/A	N/A	✓	518.0	Newly hired manager pursuant to Section VIII.D of the Manager Monitoring Policy
SSgA (Passive)	Aug-14	Core	*	*	×	×	×	×	*	×	×	272.3	Performance compliant with LACERS' Manager Monitoring Policy

Note: Managers are placed on Watch List for concerns with organization, process and performance. Managers are normally on the Watch List for 12 months though may be longer if manager issues remain but not severe enough to warrant termination recommendation.

- Annual Management Fee Paid as of fiscal year ending June 30, 2022.
- * Where net of fees performance is not available gross of fee returns are evaluated.





Board Meeting: 3/14/23 Item VIII-B

CREDIT OPPORTUNITIES MANAGER PERFORMANCE



Los Angeles City Employees' Retirement System-LACERS Master Trust CREDIT OPPORTUNITIES (GROSS)

	Allocati	on	Performance (%)							
	Market Value (\$)	% of Portfolio	3 Mo (%)	1 Yr (%)	3 Yrs (%)	5 Yrs (%)	10 Yrs (%)	Inception (%)	Inception Date	
Credit Opportunities	1,715,740,086	100.0	5.18	-10.09	-1.75	1.16		3.50	Jul-13	
Credit Opportunities Blend			5.53	-11.26	-1.55	1.22		3.67		
Over/Under			-0.35	1.17	-0.20	-0.06		-0.17		
PGIM Blended	431,077,485	25.1	8.15	-12.33				-8.57	Feb-21	
50% JPM EMBI Global Diversified/ 50% JPM GBI-EM Global Diversified			8.29	-14.75	-5.66	-1.86	-0.18	-10.07		
Over/Under			-0.14	2.42				1.50		
Wellington	423,284,496	24.7	8.70	-13.00				-8.85	Feb-21	
50% JPM EMBI Global Diversified/ 50% JPM GBI-EM Global Diversified			8.29	-14.75	-5.66	-1.86	-0.18	-10.07		
Over/Under			0.41	1.75				1.22		
Bain Capital Senior Loan Fund, LP	236,085,805	13.8	1.65	-3.71	2.73	3.30		3.53	Jul-15	
Credit Suisse Leveraged Loan Index			2.33	-1.06	2.34	3.24	3.78	3.57		
Over/Under			-0.68	-2.65	0.39	0.06		-0.04		
Polen Capital	219,800,211	12.8	1.36	-9.79				-0.29	Nov-20	
50% BBgBarc US High Yield 2% Issuer Cap / 50% Credit Suisse Leveraged Loan Index			3.25	-6.14				1.60		
Over/Under			-1.89	-3.65				-1.89		
Loomis Sayles & Co. High Yield	217,776,727	12.7	3.95	-10.90				-0.23	Nov-20	
Blmbg. U.S. High Yield - 2% Issuer Cap			4.17	-11.18	0.03	2.30	4.03	-0.45		
Over/Under			-0.22	0.28				0.22		
Benefit Street Partners LLC	98,351,218	5.7	1.29	4.22				3.81	Dec-20	
Credit Suisse Leveraged Loan Qtr Lag			1.19	-2.62	2.12	3.00	3.70	3.00		
Over/Under			0.10	6.84				0.81		
Crescent	9,193,178	0.5	-2.96	-9.83				-9.11	Dec-21	
Credit Suisse Leveraged Loan Qtr Lag			1.19	-2.62	2.12	3.00	3.70	-1.84		
Over/Under			-4.15	-7.21				-7.27		
Monroe	79,684,627	4.6	1.06	2.27				2.09	Dec-21	
Credit Suisse Leveraged Loan Qtr Lag			1.19	-2.62	2.12	3.00	3.70	-1.84		
Over/Under			-0.13	4.89				3.93		

Note: All portfolios within Credit Opportunities have mid-month inception dates. Since inception return is calculated from the first full month of performance. eA = eVestment

Refer to appendix for blended benchmark definitions.

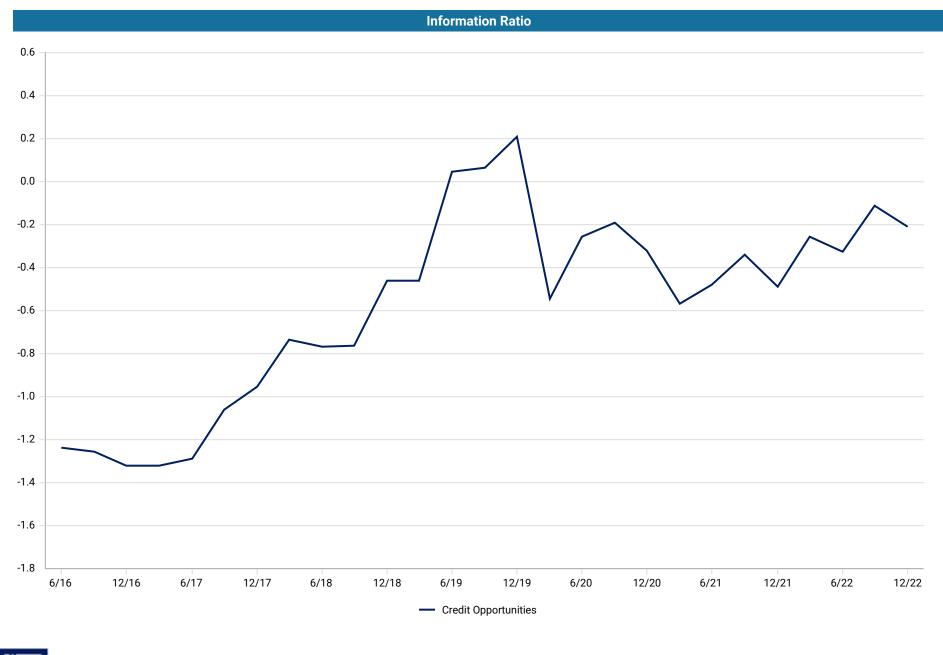
Los Angeles City Employees' Retirement System-LACERS Master Trust CREDIT OPPORTUNITIES (NET)

	Allocati	on		Performance (%)						
	Market Value (\$)	% of Portfolio	3 Mo (%)	1 Yr (%)	3 Yrs (%)	5 Yrs (%)	10 Yrs (%)	Inception (%)	Inception Date	
Credit Opportunities	1,715,740,086	100.0	5.10	-10.39	-2.04	0.85		3.17	Jul-13	
Credit Opportunities Blend			5.53	-11.26	-1.55	1.22		3.67		
Over/Under			-0.43	0.87	-0.49	-0.37		-0.50		
PGIM Blended	431,077,485	25.1	8.06 (57)	-12.63 (47)				<mark>-8.83</mark> (56)	Feb-21	
50% JPM EMBI Global Diversified/ 50% JPM GBI-EM Global Diversified			8.29 (50)	- <mark>14</mark> .75 (65)	- <mark>5.66</mark> (82)	<mark>-1.86</mark> (69)	<mark>-0.18</mark> (71)	-10.07 (77)		
Over/Under			-0.23	2.12				1.24		
eV All Emg Mkts Fixed Inc Median			8.28	-12.93	-4.12	-1.02	0.94	-8.53		
Wellington	423,284,496	24.7	8.57 (41)	-13.44 (56)				<mark>-9.22</mark> (61)	Feb-21	
50% JPM EMBI Global Diversified/ 50% JPM GBI-EM Global Diversified			8.29 (50)	-14.75 (65)	- <mark>5.66</mark> (82)	-1.86 (69)	<mark>-0.18</mark> (71)	-10.07 (77)		
Over/Under			0.28	1.31				0.85		
eV All Emg Mkts Fixed Inc Median			8.28	-12.93	-4.12	-1.02	0.94	-8.53		
Bain Capital Senior Loan Fund, LP	236,085,805	13.8	1.65 (90)	<mark>-3.71</mark> (82)	2.73 (6)	3.30 (9)		3.53 (15)	Jul-15	
Credit Suisse Leveraged Loan Index			2.33 (69)	<mark>-1.06</mark> (33)	2.34 (16)	3.24 (9)	3.78 (16)	3.57 (14)		
Over/Under			-0.68	-2.65	0.39	0.06		-0.04		
eV US Float-Rate Bank Loan Fixed Inc Median			2.61	-1.63	1.78	2.61	3.21	3.12		
Polen Capital	219,800,211	12.8	1.23 (96)	-10.27 (54)				- <mark>0.74</mark> (73)	Nov-20	
50% BBgBarc US High Yield 2% Issuer Cap / 50% Credit Suisse Leveraged Loan Index			3.25 (78)	<mark>-6.14</mark> (19)				1.60 (19)		
Over/Under			-2.02	-4.13				-2.34		
eV US High Yield Fixed Inc Median			3.92	-10.07	0.27	2.25	3.73	-0.01		
Loomis Sayles & Co. High Yield	217,776,727	12.7	3.86 (57)	-11.24 (77)				- <mark>0.55</mark> (66)	Nov-20	
Blmbg. U.S. High Yield - 2% Issuer Cap			4.17 (34)	-11.18 (76)	0.03 (58)	2.30 (47)	4.03 (31)	<mark>-0.45</mark> (61)		
Over/Under			-0.31	-0.06				-0.10		
eV US High Yield Fixed Inc Median			3.92	-10.07	0.27	2.25	3.73	-0.01		
Benefit Street Partners LLC	98,351,218	5.7	1.29	4.22				3.81	Dec-20	
Credit Suisse Leveraged Loan Qtr Lag			1.19	-2.62	2.12	3.00	3.70	3.00		
Over/Under			0.10	6.84				0.81		
Crescent	9,193,178	0.5	-2.96	-9.83				-9.11	Dec-21	
Credit Suisse Leveraged Loan Qtr Lag			1.19	-2.62	2.12	3.00	3.70	-1.84		
Over/Under			-4.15	-7.21				-7.27		
Monroe	79,684,627	4.6	1.06	2.27				2.09	Dec-21	
Credit Suisse Leveraged Loan Qtr Lag			1.19	-2.62	2.12	3.00	3.70	-1.84		
Over/Under			-0.13	4.89				3.93		

Note: All portfolios within Credit Opportunities have mid-month inception dates. Since inception return is calculated from the first full month of performance. eA = eVestment

Refer to appendix for blended benchmark definitions.

Los Angeles City Employees' Retirement System-LACERS Master Trust CREDIT OPPORTUNITIES ROLLING 3 YEAR

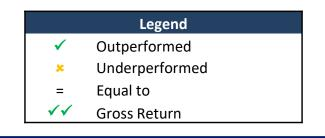


INVESTMENT MANAGER REPORT CARD CREDIT OPPORTUNITIES

Credit Opportunities Managers	Inception Date	Mandate	Current Quarter (Net)		One Ye	ar (Net)) Three Years (Net)				Since Inception (Net)	Annual Mgt Fee Paid \$ (000)	Comments
				Universe		Universe		Universe			Index	, (,	
PGIM	Feb-21	Emerging Market Debt Blended	×	×	×	✓	N/A	N/A	N/A	N/A	1	1,548.7	Newly hired manager pursuant to Section VIII.D of the Manager Monitoring Policy
Wellington	Feb-21	Emerging Market Debt Blended	~	✓	1	x	N/A	N/A	N/A	N/A	~	2,218.7	Newly hired manager pursuant to Section VIII.D of the Manager Monitoring Policy
Bain	Jun-15	Bank Loans	*	*	*	*	× -	√	× -	 Image: A set of the set of the	*	N/A	Performance compliant with LACERS' Manager Monitoring Policy
Benefit Street Partners	Dec-20	Private Credit	1	N/A	✓	N/A	N/A	N/A	N/A	N/A	1	N/A	Newly hired manager pursuant to Section VIII.D of the Manager Monitoring Policy
Crescent	Dec-21	Private Credit	×	N/A	×	N/A	N/A	N/A	N/A	N/A	×	N/A	Newly hired manager pursuant to Section VIII.D of the Manager Monitoring Policy
Monroe	Dec-21	Private Credit	×	N/A	×	N/A	N/A	N/A	N/A	N/A	1	N/A	Newly hired manager pursuant to Section VIII.D of the Manager Monitoring Policy
Loomis Sayles	Nov-20	High Yield	×	×	×	×	N/A	N/A	N/A	N/A	st.	986.6	Newly hired manager pursuant to Section VIII.D of the Manager Monitoring Policy
Polen Capital	Nov-20	High Yield/Bank Loan	×	×	×	×	N/A	N/A	N/A	N/A	×	1,445.2	Newly hired manager pursuant to Section VIII.D of the Manager Monitoring Policy. On Watch since December 2021 due to organizational change.

Note: Managers are placed on Watch List for concerns with organization, process and performance. Managers are normally on the Watch List for 12 months though may be longer if manager issues remain but not severe enough to warrant termination recommendation.

- Annual Management Fee Paid as of fiscal year ending June 30, 2022.
- * Where net of fees performance is not available gross of fee returns are evaluated.





Board Meeting: 3/14/23 Item VIII-B

REAL ASSETS MANAGER PERFORMANCE



Board Meeting: 3/14/23 Item VIII-B December 31, 2022

Los Angeles City Employees' Retirement System-LACERS Master Trust REAL ASSETS (GROSS)

	Allocati	on							
	Market Value (\$)	% of Portfolio	3 Mo (%)	1 Yr (%)	3 Yrs (%)	5 Yrs (%)	10 Yrs (%)	Inception (%)	Inception Date
Real Assets	2,868,575,280	100.00	1.58	-3.77	4.29	4.77	6.64	6.10	Dec-94
Real Assets Policy Benchmark			<u>-0.38</u>	<u>-8.76</u>	<u>4.88</u>	<u>5.80</u>	<u>6.15</u>	<u>7.59</u>	
Over/Under			1.96	4.99	-0.59	-1.03	0.49	-1.49	
Public Real Assets	1,503,931,651	52.43	2.77	-15.65	1.64	2.50	-	1.98	Jul-14
Public Real Assets Blend			<u>2.92</u>	<u>-16.82</u>	<u>1.87</u>	<u>2.17</u>	-	<u>0.60</u>	
Over/Under			-0.15	1.17	-0.23	0.33	-	1.38	
TIPS	1,030,285,786	35.92	2.28	-12.18	1.36	2.26	-	1.78	Aug-14
Blmbg. U.S. TIPS			<u>2.04</u>	<u>-11.85</u>	<u>1.21</u>	<u>2.11</u>	-	<u>1.73</u>	
Over/Under			0.24	-0.33	0.15	0.15	-	0.05	
DFA US TIPS	1,030,285,786	35.92	2.28	-12.18	1.36	2.26	-	1.87	Aug-14
Blmbg. U.S. TIPS			<u>2.04</u>	<u>-11.85</u>	<u>1.21</u>	<u>2.11</u>	-	<u>1.73</u>	
Over/Under			0.24	-0.33	0.15	0.15	-	0.14	
REITS	473,645,865	16.51	3.86	-23.21	3.02	6.37	-	6.87	Apr-15
FTSE NAREIT All Equity REITs			<u>4.14</u>	<u>-24.95</u>	<u>0.20</u>	<u>4.43</u>	-	<u>4.91</u>	
Over/Under			-0.28	1.74	2.82	1.94	-	1.96	
CenterSquare US Real Estate	473,645,865	16.51	3.86	-23.21	3.02	6.37	-	7.38	May-15
FTSE NAREIT All Equity REITs			<u>4.14</u>	<u>-24.95</u>	<u>0.20</u>	<u>4.43</u>	-	<u>5.66</u>	
Over/Under			-0.28	1.74	2.82	1.94	-	1.72	
Private Real Estate	1,345,351,036	46.90	0.26	17.03	8.47	7.98	9.40	7.06	Nov-94
Real Estate Blend			<u>-4.77</u>	<u>8.32</u>	<u>10.80</u>	<u>9.54</u>	<u>10.69</u>	<u>9.91</u>	
Over/Under			5.03	8.71	-2.33	-1.56	-1.29	-2.85	
Timber	19,292,593	0.67	0.21	9.05	4.88	3.77	5.63	8.58	Oct-99

Note: The DFA U.S. TIPS and CenterSquare US Real Estate portfolios have mid-month inception dates. Since inception return is calculated from the first full month of performance. Refer to appendix for blended benchmark definitions.



Los Angeles City Employees' Retirement System-LACERS Master Trust REAL ASSETS (NET)

	Allocati	on	Performance (%)										
	Market Value (\$)	% of Portfolio	3 Mo (%)	1 Yr (%)	3 Yrs (%)	5 Yrs (%)	10 Yrs (%)	Inception (%)	Inception Date				
Real Assets	2,868,575,280	100.00	1.55	-3.88	4.15	4.63	6.49	4.97	Jun-01				
Real Assets Policy Benchmark			<u>-0.38</u>	<u>-8.76</u>	<u>4.88</u>	<u>5.80</u>	<u>6.15</u>	<u>6.14</u>					
Over/Under			1.93	4.88	-0.73	-1.17	0.34	-1.17					
Public Real Assets	1,503,931,651	52.43	2.74	-15.77	1.47	2.31	-	1.79	Jul-14				
Public Real Assets Blend			<u>2.92</u>	<u>-16.82</u>	<u>1.87</u>	<u>2.17</u>	-	<u>0.60</u>					
Over/Under			-0.18	1.05	-0.40	0.14	-	1.19					
TIPS	1,030,285,786	35.92	2.27	-12.22	1.31	2.21	-	1.73	Aug-14				
Blmbg. U.S. TIPS			<u>2.04</u>	<u>-11.85</u>	<u>1.21</u>	<u>2.11</u>	-	<u>1.73</u>					
Over/Under			0.23	-0.37	0.10	0.10	-	0.00					
DFA US TIPS	1,030,285,786	35.92	2.27 (26)	-12.22 (81)	1.31 (43)	2.21 (37)	-	1.82 (15)	Aug-14				
Blmbg. U.S. TIPS			<u>2.04</u> (42)	<u>-11.85</u> (66)	<u>1.21</u> (53)	<u>2.11</u> (52)	-	<u>1.73</u> (28)					
Over/Under			0.23	-0.37	0.10	0.10	-	0.09					
eV US TIPS / Inflation Fixed Inc Median			2.00	-11.63	1.23	2.13	-	1.63					
REITS	473,645,865	16.51	3.76	-23.50	2.63	5.95	-	6.44	Apr-15				
FTSE NAREIT All Equity REITs			<u>4.14</u>	<u>-24.95</u>	<u>0.20</u>	<u>4.43</u>	-	<u>4.91</u>					
Over/Under			-0.38	1.45	2.43	1.52	-	1.53					
CenterSquare US Real Estate	473,645,865	16.51	3.76 (68)	-23.50 (17)	2.63 (12)	5.95 (13)	-	6.95 (9)	May-15				
FTSE NAREIT All Equity REITs			<u>4.14</u> (46)	<u>-24.95</u> (40)	<u>0.20</u> (54)	<u>4.43</u> (45)	-	<u>5.66</u> (32)					
Over/Under			-0.38	1.45	2.43	1.52	-	1.29					
eV US REIT Median			4.07	-25.60	0.46	4.27	-	4.88					
Private Real Estate	1,345,351,036	46.90	0.24	16.95	8.39	7.89	9.30	6.26	Jul-01				
Real Estate Blend			<u>-4.77</u>	<u>8.32</u>	<u>10.80</u>	<u>9.54</u>	<u>10.69</u>	<u>9.34</u>					
Over/Under			5.01	8.63	-2.41	-1.65	-1.39	-3.08					
Timber	19,292,593	0.67	0.21	9.05	4.88	3.77	5.62	7.63	Sep-01				

Note: The DFA U.S. TIPS and CenterSquare US Real Estate portfolios have mid-month inception dates. Since inception return is calculated from the first full month of performance. Refer to appendix for blended benchmark definitions.

INVESTMENT MANAGER REPORT CARD REAL ASSETS


Real Assets Managers	Inception Date	Mandate		nt Quarter (Net)		ar (Net)	Three	(ears (Net)	Five Ye	ears (Net)		Annual Mgt Fee Paid \$ (000)	Comments
			Index	Universe	Index	Universe	Index	Universe	Index	Universe	Index		
DFA	Jul-14	U.S. TIPS	√	√	*	*	~	<	~	1	 ✓ 	610.5	Performance compliant with LACERS' Manager Monitoring Policy
CenterSquare	Apr-15	REITS	×	*	 Image: A second s	✓	1	√	-	<	1	1,828.2	Performance compliant with LACERS' Manager Monitoring Policy

Note: Managers are placed on Watch List for concerns with organization, process and performance. Managers are normally on the Watch List for 12 months though may be longer if manager issues remain but not severe enough to warrant termination recommendation.

- Annual Management Fee Paid as of fiscal year ending June 30, 2022.
- * Where net of fees performance is not available gross of fee returns are evaluated.








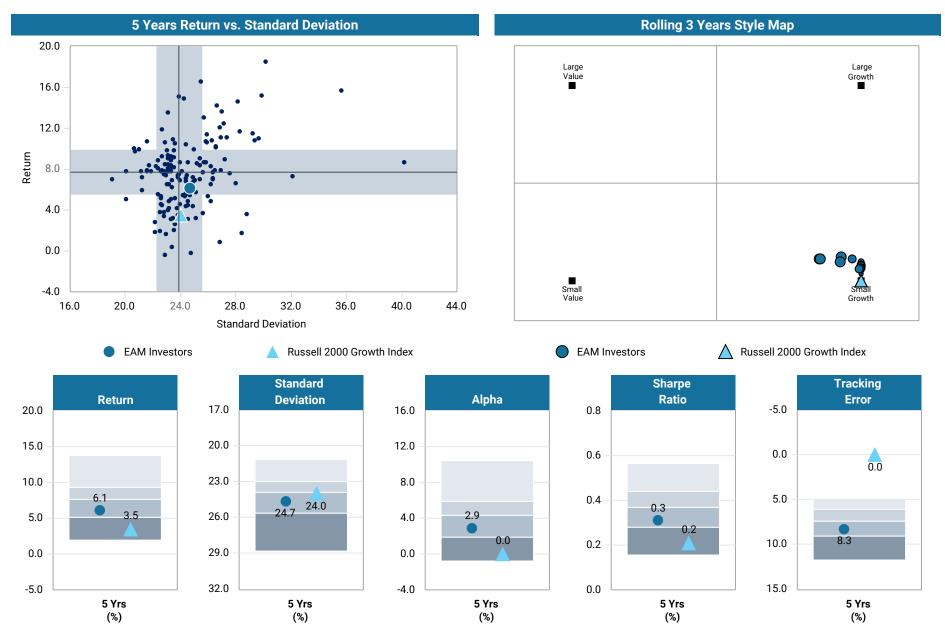
APPENDIX

69



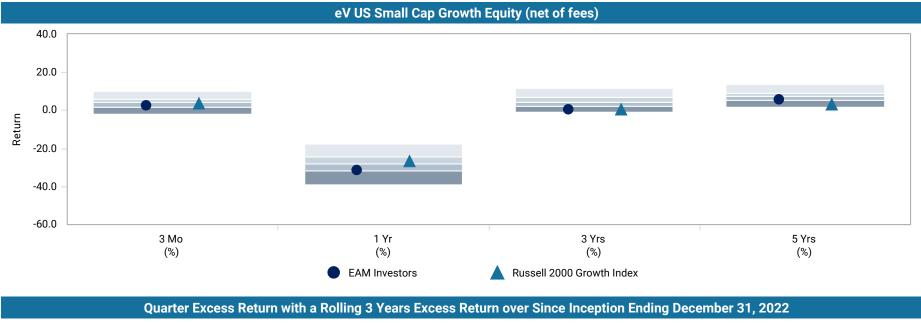
U.S. EQUITY MANAGER PERFORMANCE

Los Angeles City Employees' Retirement System-LACERS Master Trust **EAM INVESTORS**





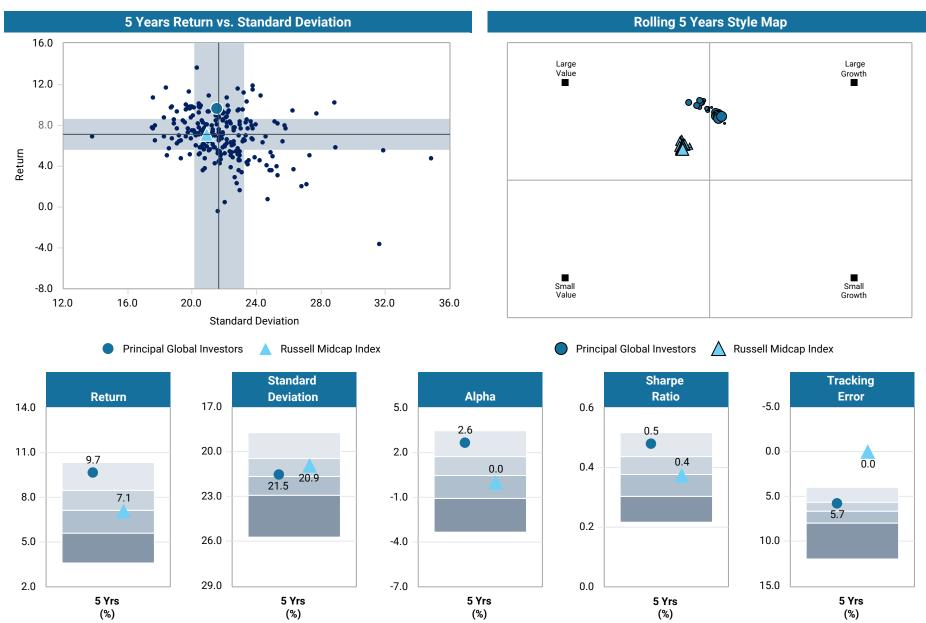
Los Angeles City Employees' Retirement System-LACERS Master Trust EAM INVESTORS





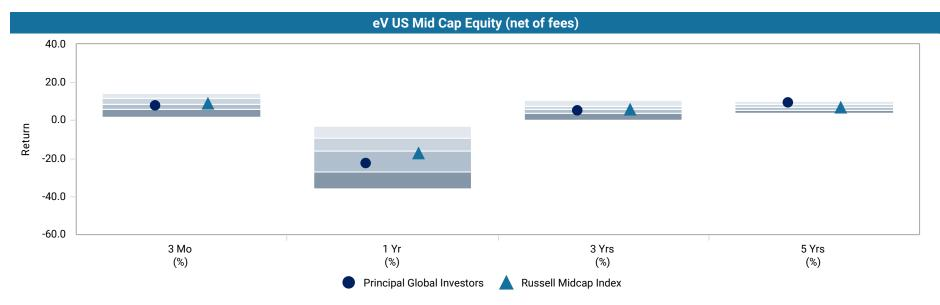
NE

Los Angeles City Employees' Retirement System-LACERS Master Trust **PRINCIPAL GLOBAL INVESTORS**





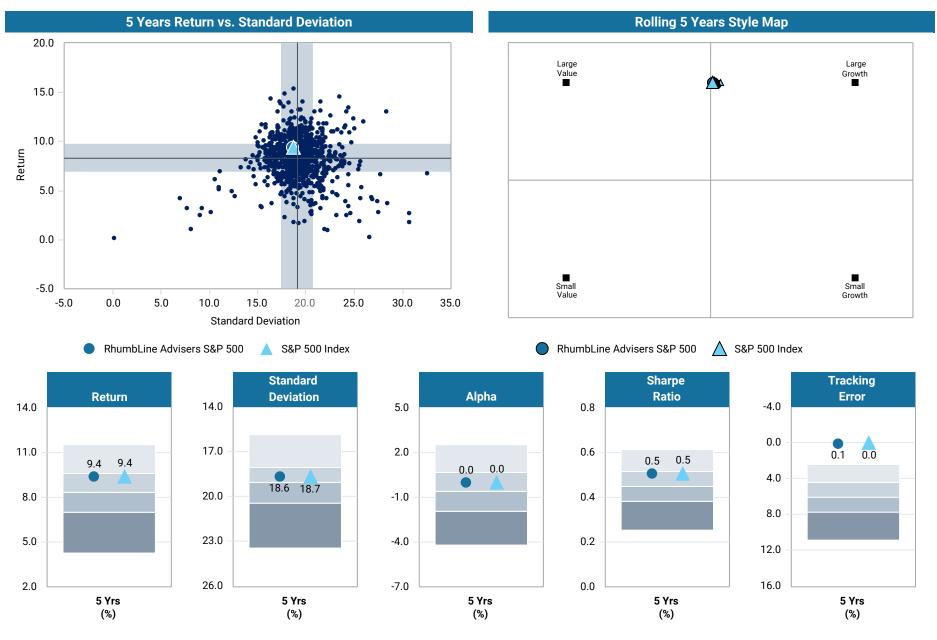
Los Angeles City Employees' Retirement System-LACERS Master Trust **PRINCIPAL GLOBAL INVESTORS**



Quarter Excess Return with a Rolling 3 Years Excess Return over Since Inception Ending December 31, 2022 12.0 Excess & Rolling Ret (%) 6.0 0.0 -6.0 -12.0 Q4-22 Q2-15 Q4-16 Q2-18 Q3-14 Q1-16 Q3-17 Q1-19 Q4-19 Q3-20 Q2-21 Q1-22 Quarterly Excess Return (up market) Quarterly Excess Return (down market) Rolling 3 Years Excess Return Universe Upper Quartile Universe Median — Universe Lower Quartile

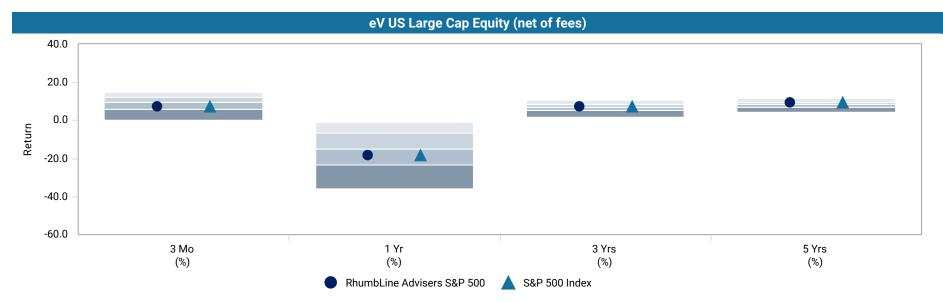


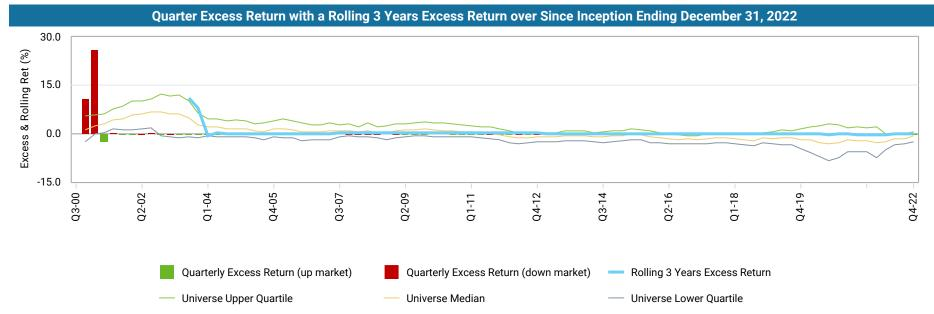
Los Angeles City Employees' Retirement System-LACERS Master Trust RHUMBLINE ADVISORS S&P 500





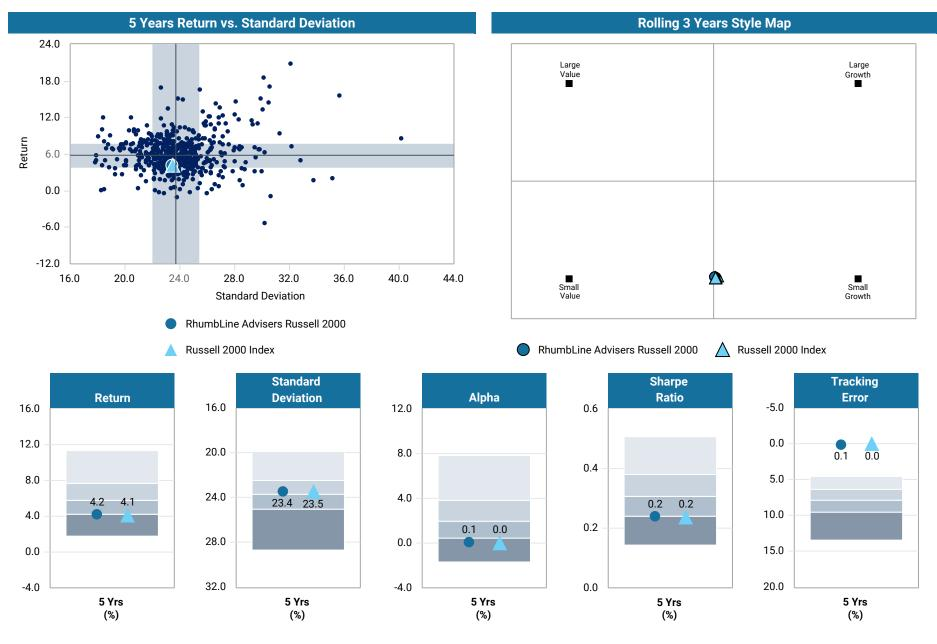
Los Angeles City Employees' Retirement System-LACERS Master Trust RHUMBLINE ADVISORS S&P 500





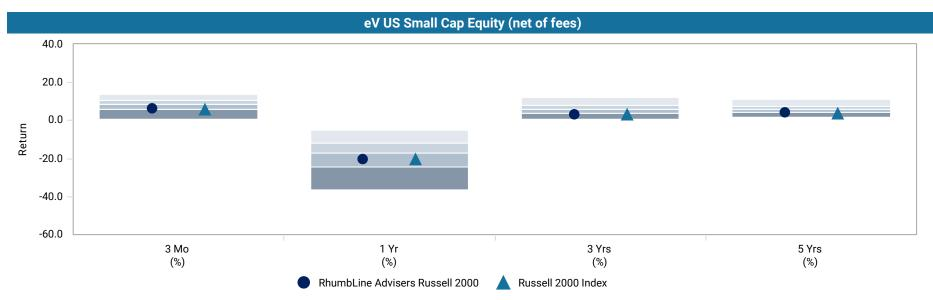


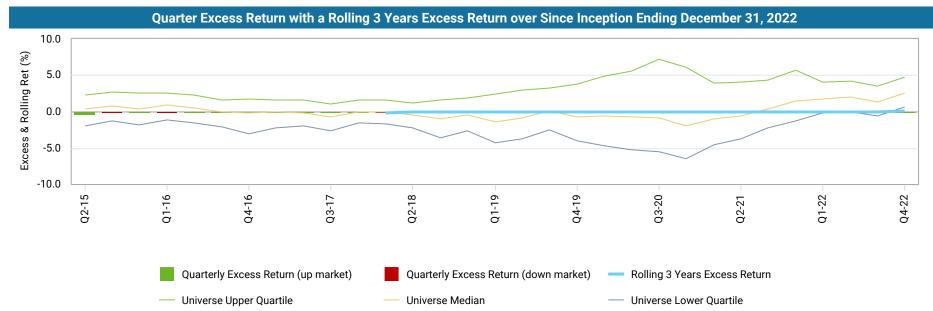
Los Angeles City Employees' Retirement System-LACERS Master Trust RHUMBLINE ADVISORS RUSSELL 2000





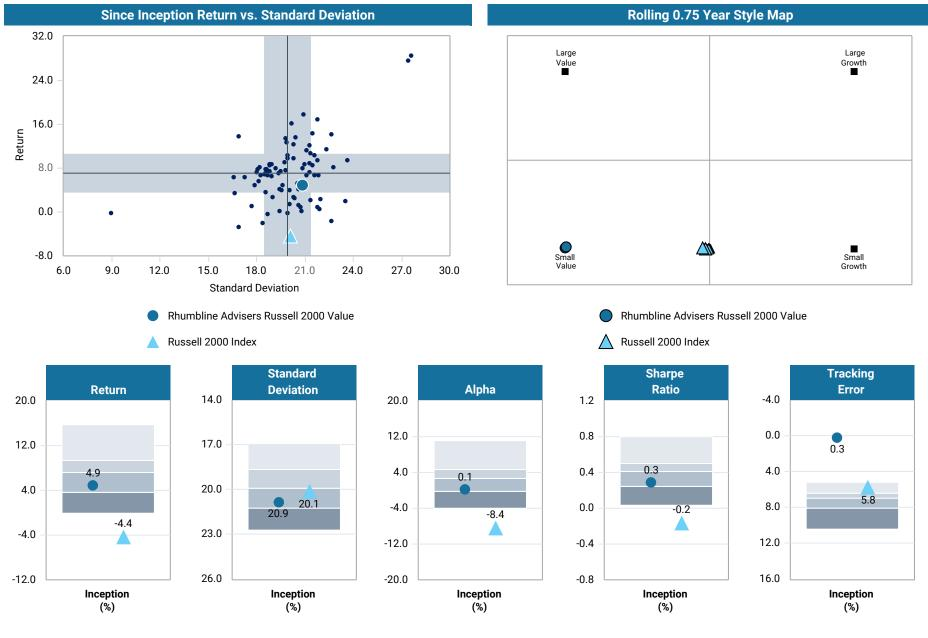
Los Angeles City Employees' Retirement System-LACERS Master Trust RHUMBLINE ADVISORS RUSSELL 2000







Los Angeles City Employees' Retirement System-LACERS Master Trust
RHUMBLINE ADVISORS RUSSELL 2000 VALUE

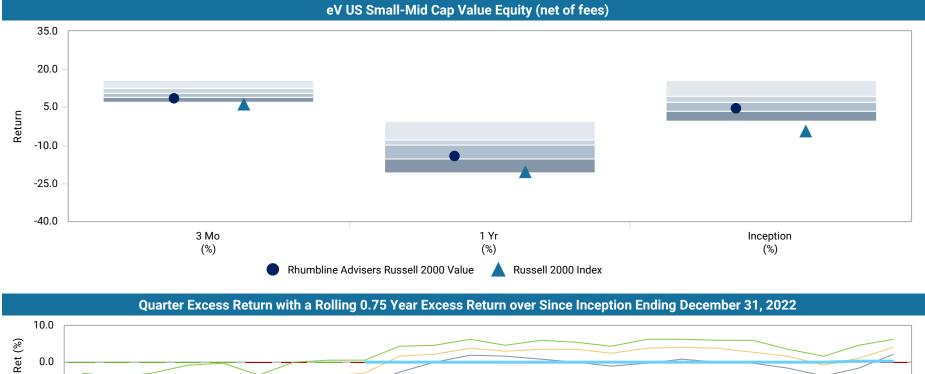


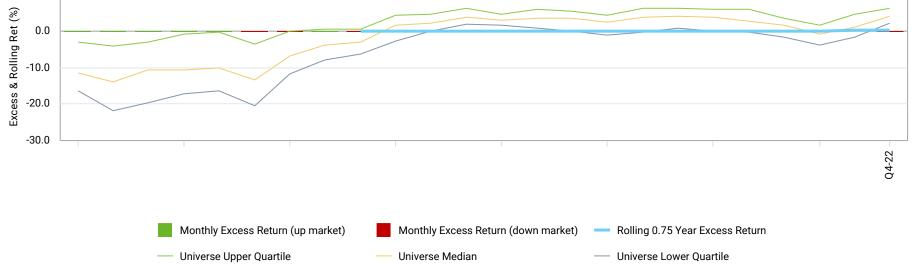
NE

Board Meeting: 3/14/23 Item VIII-B

December 31, 2022

Los Angeles City Employees' Retirement System-LACERS Master Trust RHUMBLINE ADVISORS RUSSELL 2000 VALUE



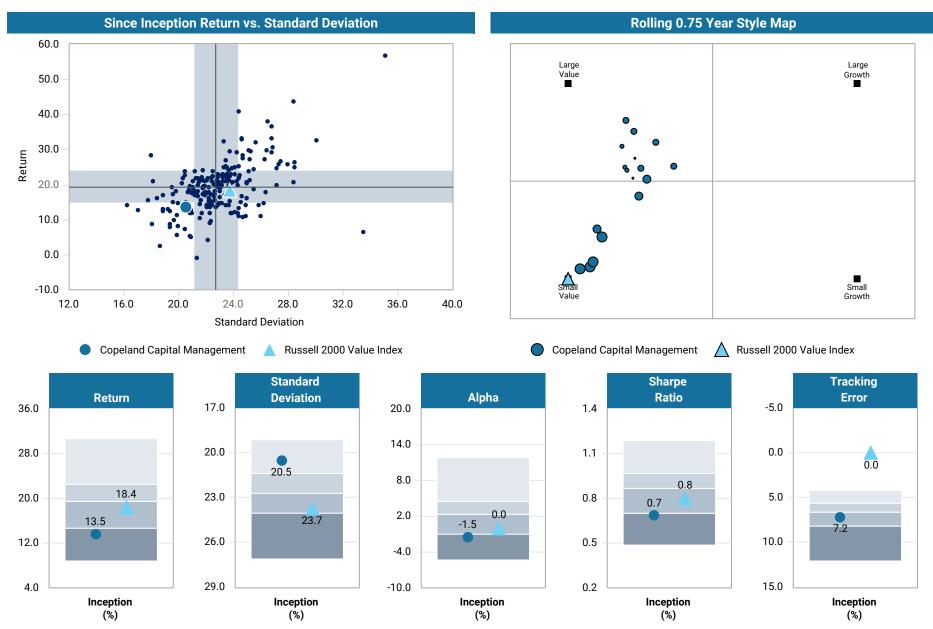




Board Meeting: 3/14/23 Item VIII-B

December 31, 2022

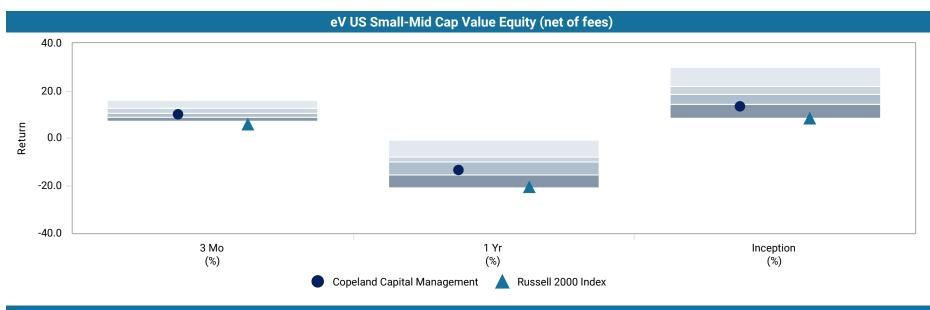
Los Angeles City Employees' Retirement System-LACERS Master Trust COPELAND CAPITAL MANAGEMENT

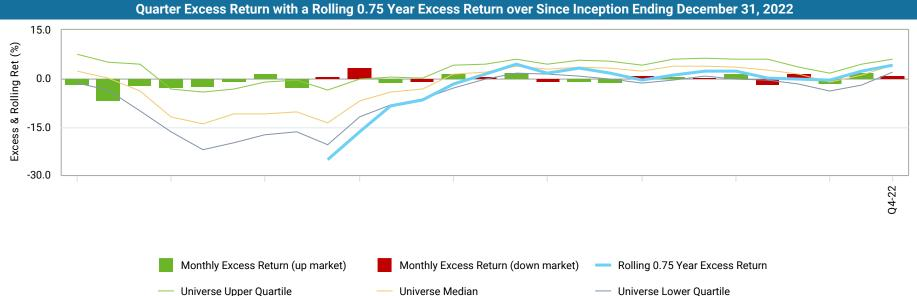




81

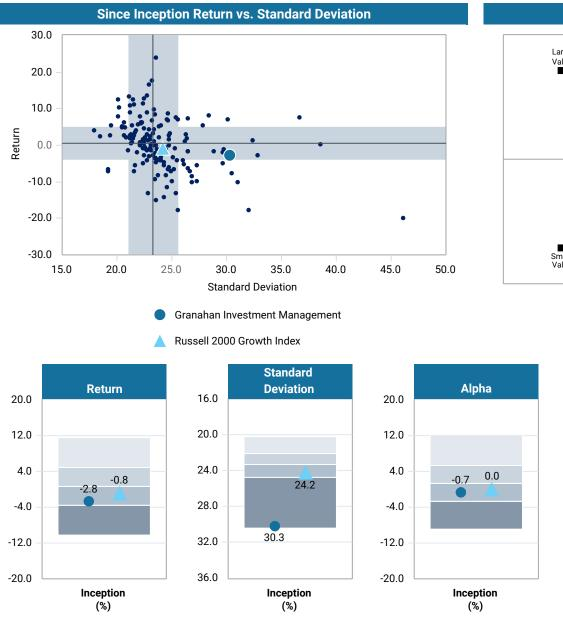
Los Angeles City Employees' Retirement System-LACERS Master Trust COPELAND CAPITAL MANAGEMENT





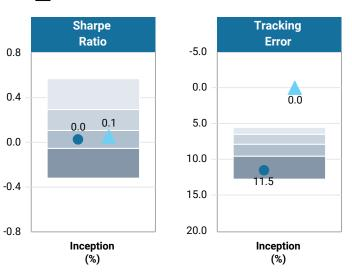
NE

Los Angeles City Employees' Retirement System-LACERS Master Trust GRANAHAN INVESTMENT MANAGEMENT



Large Value Small Value

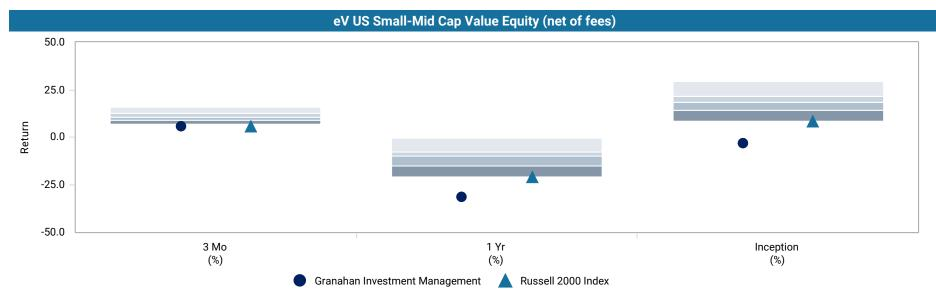
Granahan Investment Management



Russell 2000 Growth Index

NE

Los Angeles City Employees' Retirement System-LACERS Master Trust GRANAHAN INVESTMENT MANAGEMENT



Quarter Excess Return with a Rolling 0.75 Year Excess Return over Since Inception Ending December 31, 2022



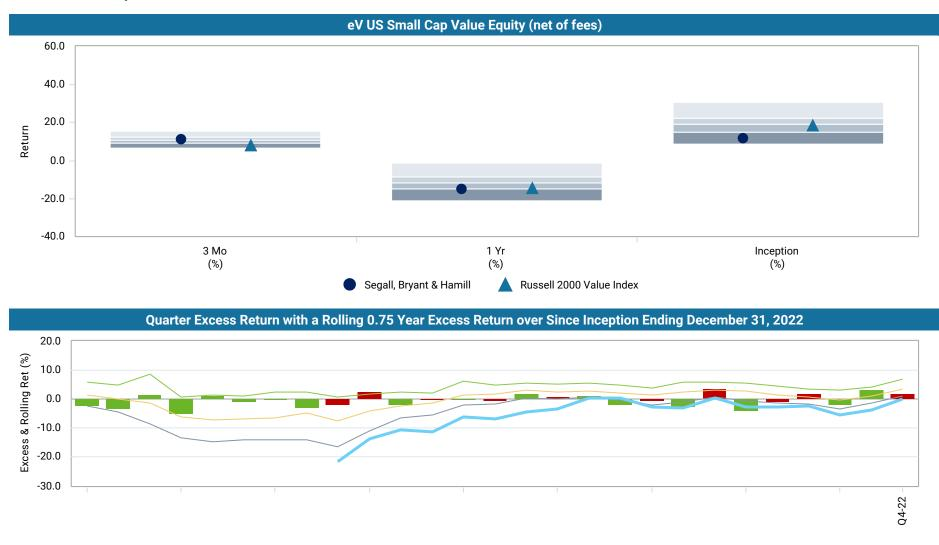


Los Angeles City Employees' Retirement System-LACERS Master Trust SEGALL, BRYANT & HAMILL





Los Angeles City Employees' Retirement System-LACERS Master Trust SEGALL, BRYANT & HAMILL





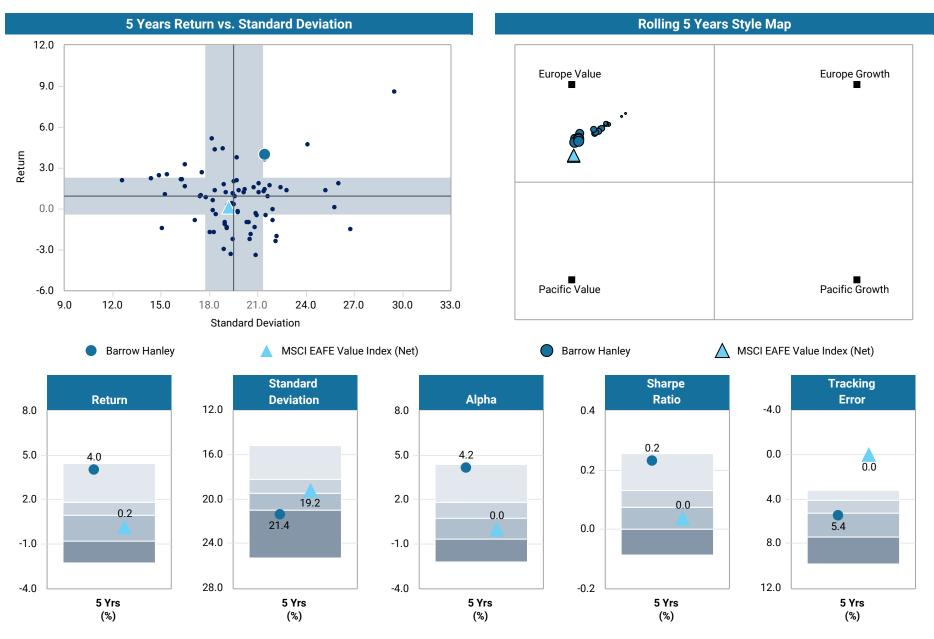


Board Meeting: 3/14/23 Item VIII-B

NON-U.S. EQUITY MANAGER PERFORMANCE

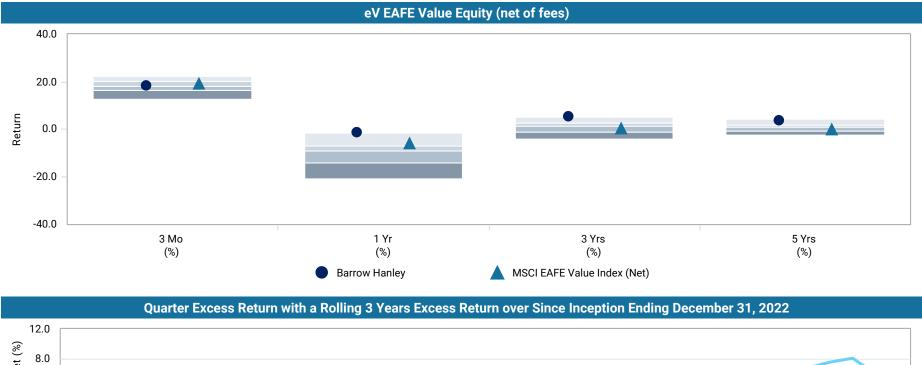


Los Angeles City Employees' Retirement System-LACERS Master Trust BARROW HANLEY



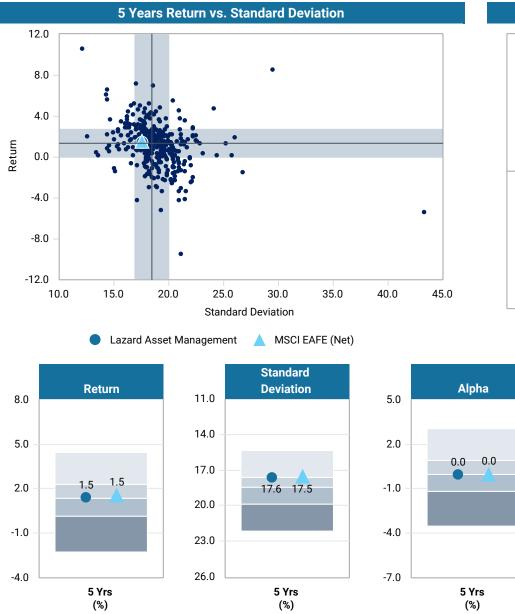


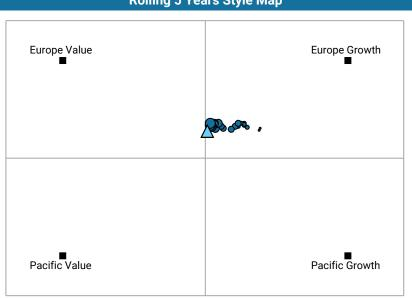
Los Angeles City Employees' Retirement System-LACERS Master Trust **BARROW HANLEY**





Los Angeles City Employees' Retirement System-LACERS Master Trust LAZARD ASSET MANAGEMENT





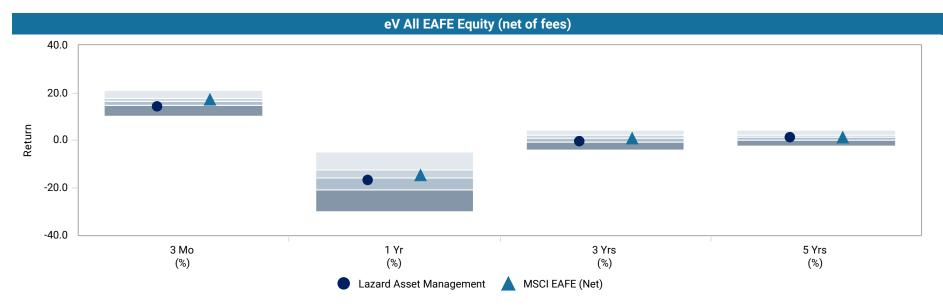
Rolling 5 Years Style Map

MSCI EAFE (Net) Lazard Asset Management



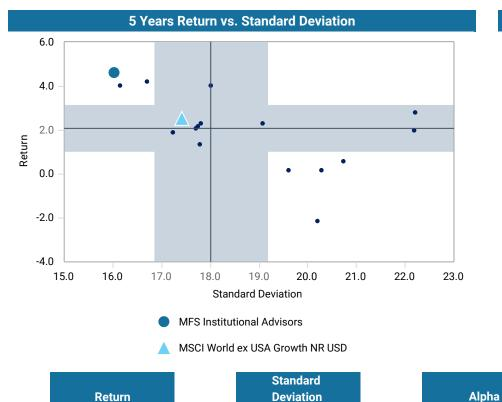


Los Angeles City Employees' Retirement System-LACERS Master Trust



Quarter Excess Return with a Rolling 3 Years Excess Return over Since Inception Ending December 31, 2022 6.0 Excess & Rolling Ret (%) 3.0 0.0 -3.0 -6.0 Q4-22 Q4-13 Q3-14 Q2-15 Q1-16 Q4-16 Q3-20 Q3-17 Q2-18 Q1-19 Q4-19 Q2-21 Q1-22 Quarterly Excess Return (up market) Quarterly Excess Return (down market) **Rolling 3 Years Excess Return** Universe Upper Quartile Universe Median — Universe Lower Quartile

Los Angeles City Employees' Retirement System-LACERS Master Trust **MFS INSTITUTIONAL ADVISORS**



Europe Value Europe Growth Pacific Value Pacific Growth

MFS Institutional Advisors

MSCI World ex USA Growth NR USD



NE

6.0

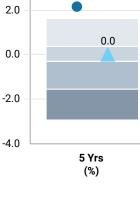
4.0

2.0

0.0

-2.0

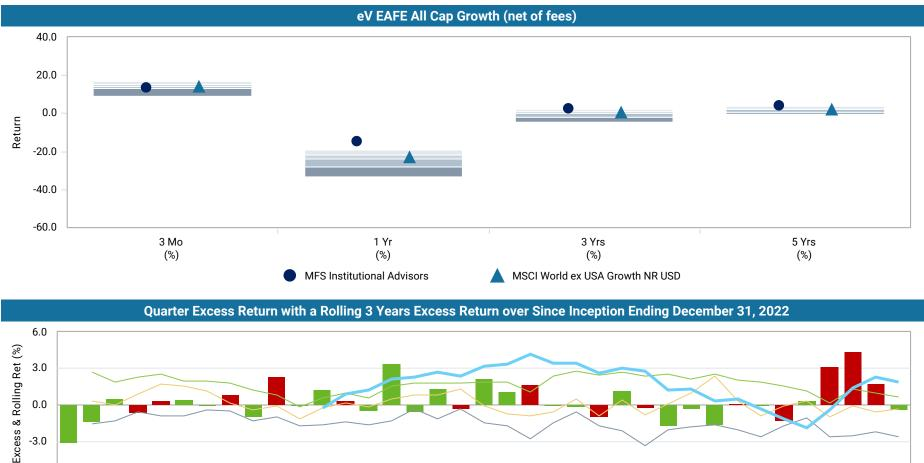




2.2

4.0

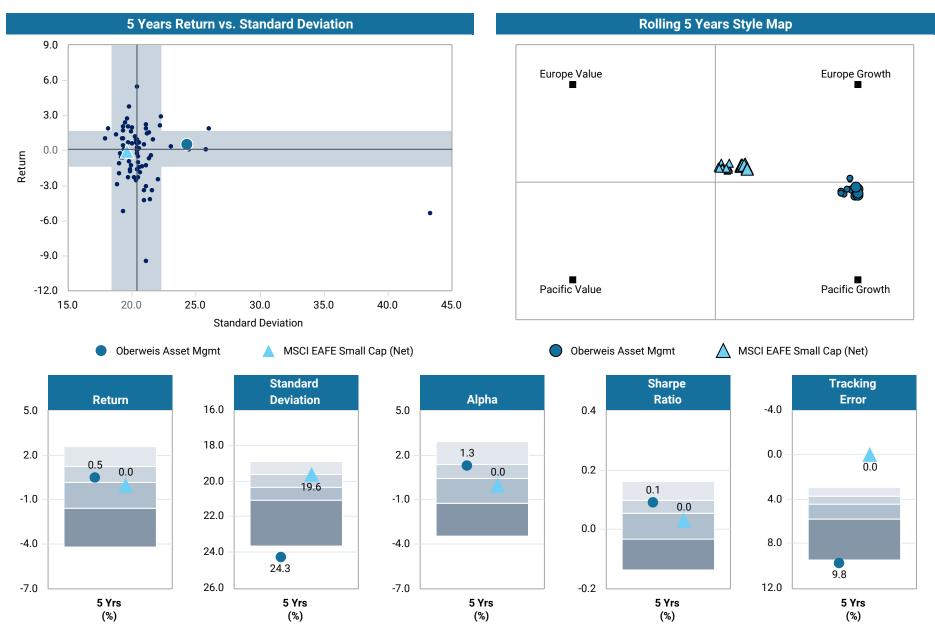
Los Angeles City Employees' Retirement System-LACERS Master Trust **MFS INSTITUTIONAL ADVISORS**





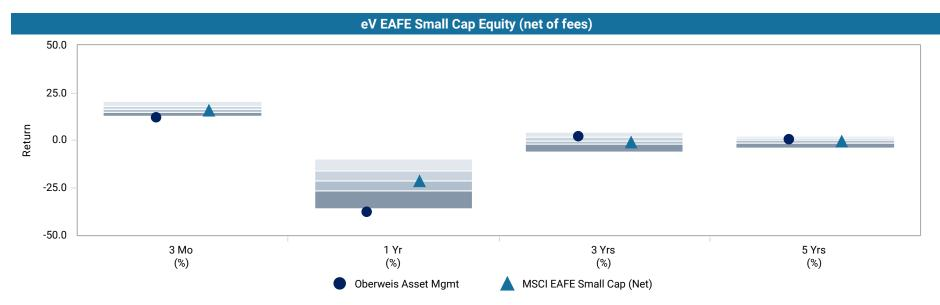


Los Angeles City Employees' Retirement System-LACERS Master Trust **OBERWEIS ASSET MGMT**





Los Angeles City Employees' Retirement System-LACERS Master Trust **OBERWEIS ASSET MGMT**



Quarter Excess Return with a Rolling 3 Years Excess Return over Since Inception Ending December 31, 2022 45.0 Excess & Rolling Ret (%) 30.0 15.0 0.0 -15.0 Q4-14 Q3-15 Q2-16 Q4-22 Q1-14 Q1-17 Q4-17 Q3-18 Q2-19 Q1-20 Q4-20 Q3-21 Quarterly Excess Return (up market) Quarterly Excess Return (down market) Rolling 3 Years Excess Return Universe Upper Quartile Universe Median — Universe Lower Quartile



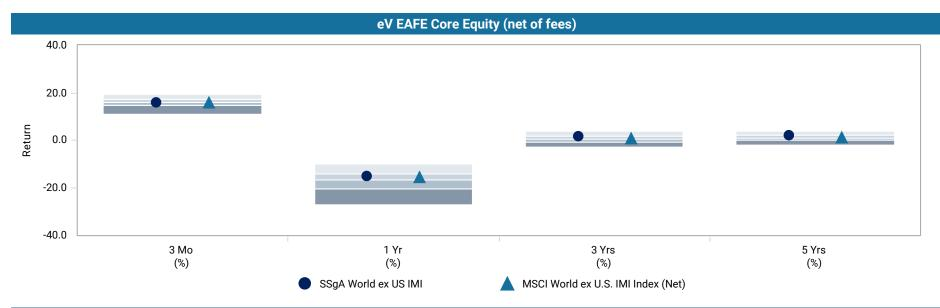
95

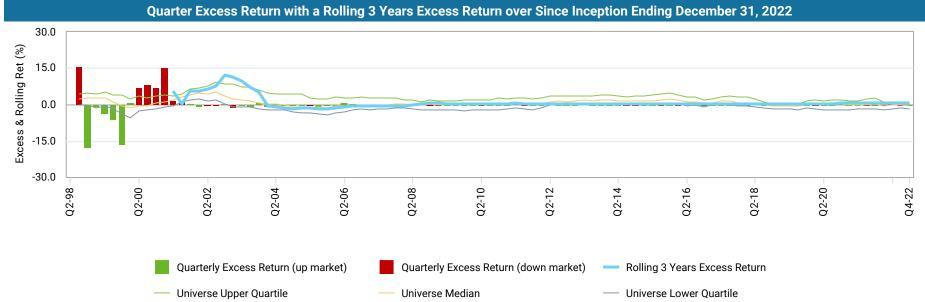
Los Angeles City Employees' Retirement System-LACERS Master Trust SSGA WORLD EX US IMI





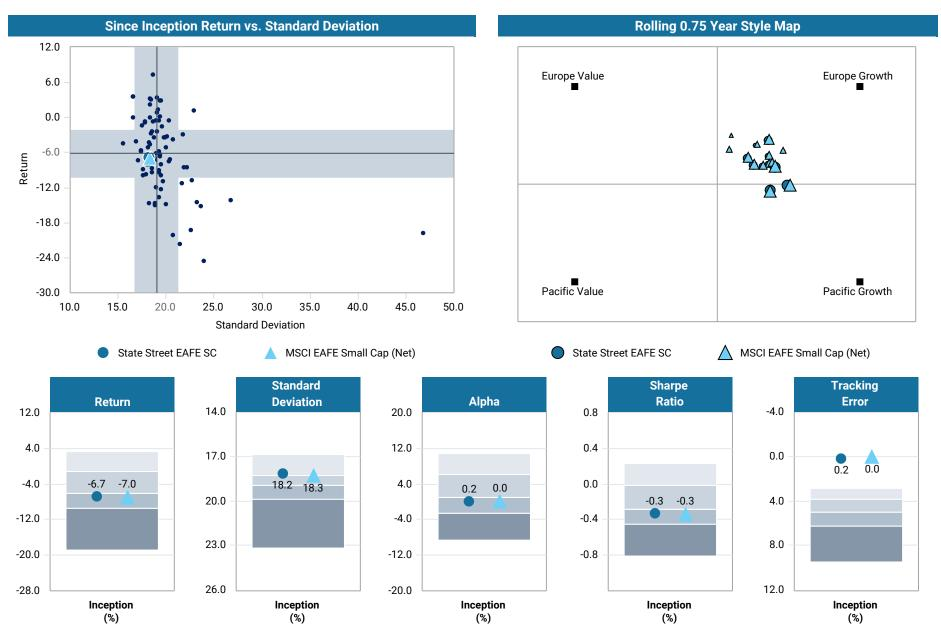
Los Angeles City Employees' Retirement System-LACERS Master Trust SSGA WORLD EX US IMI





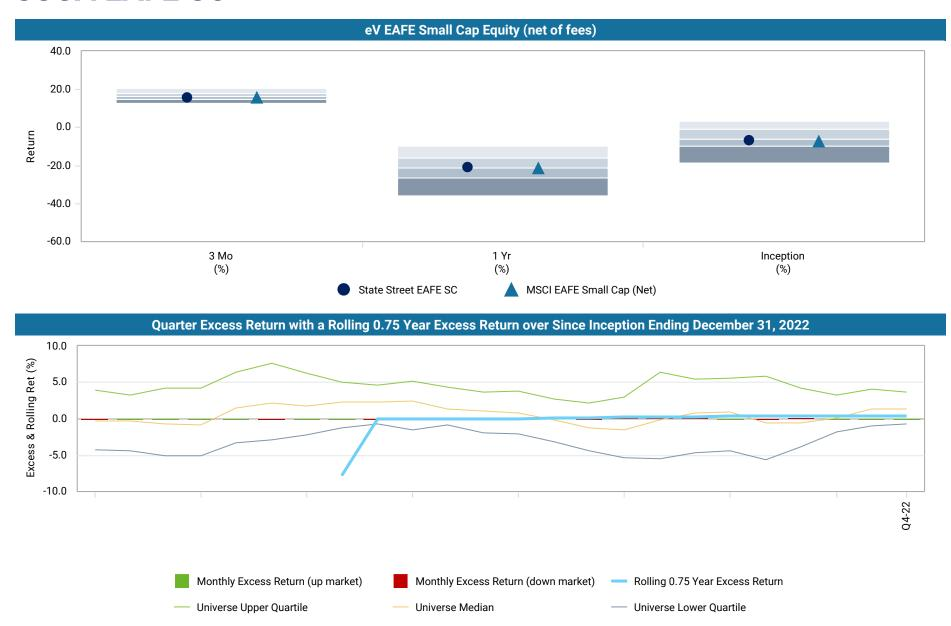


Los Angeles City Employees' Retirement System-LACERS Master Trust **SSGA EAFE SC**



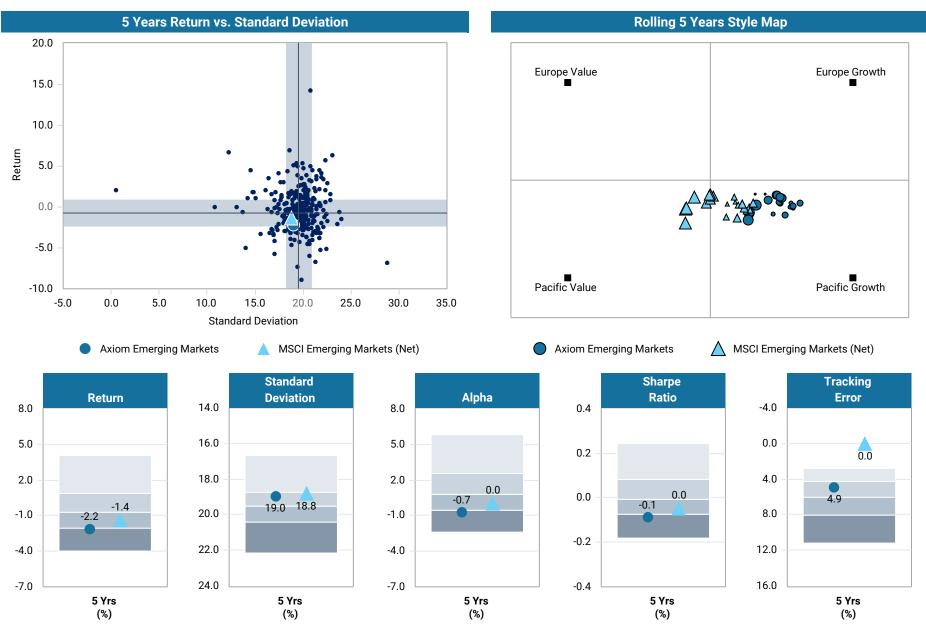


Los Angeles City Employees' Retirement System-LACERS Master Trust SSGA EAFE SC



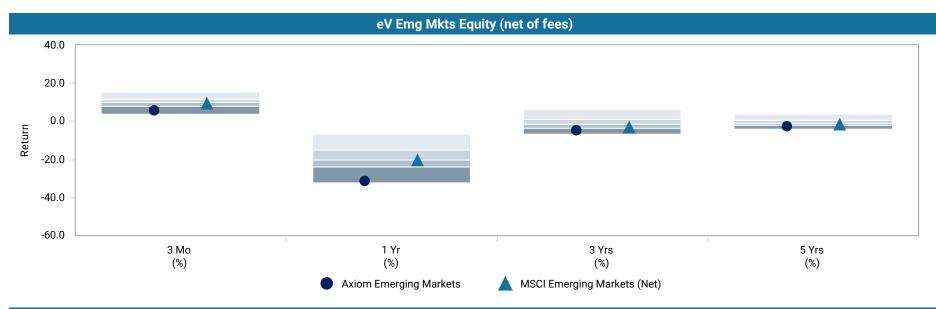


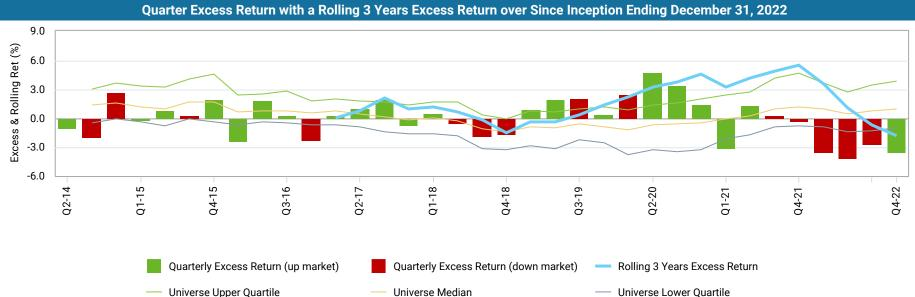
Los Angeles City Employees' Retirement System-LACERS Master Trust **AXIOM EMERGING MARKETS**





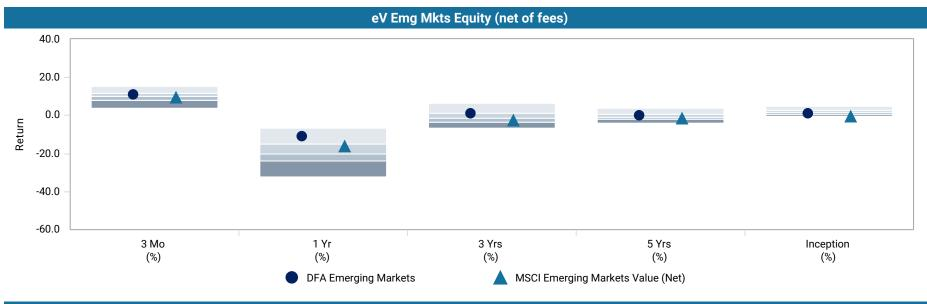
Los Angeles City Employees' Retirement System-LACERS Master Trust **AXIOM EMERGING MARKETS**





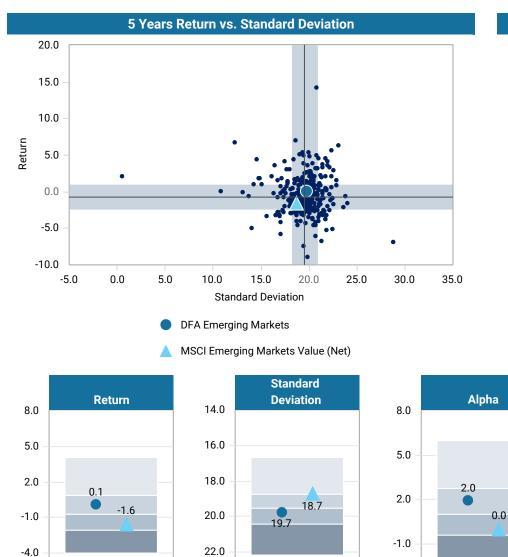
NE

Los Angeles City Employees' Retirement System-LACERS Master Trust DFA EMERGING MARKETS



Quarter Excess Return with a Rolling 3 Years Excess Return over Since Inception Ending December 31, 2022 15.0 Excess & Rolling Ret (%) 10.0 5.0 0.0 -5.0 -10.0 Q4-22 Q2-15 Q1-16 Q4-16 Q2-18 Q3-20 Q3-14 Q3-17 Q1-19 Q4-19 Q2-21 Q1-22 Quarterly Excess Return (up market) Quarterly Excess Return (down market) Rolling 3 Years Excess Return Universe Upper Quartile Universe Median — Universe Lower Quartile

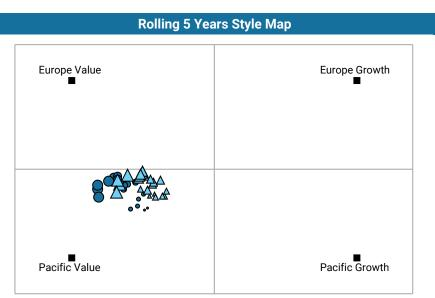
Los Angeles City Employees' Retirement System-LACERS Master Trust DFA EMERGING MARKETS



24.0

5 Yrs

(%)



DFA Emerging Markets

MSCI Emerging Markets Value (Net)



-7.0

5 Yrs

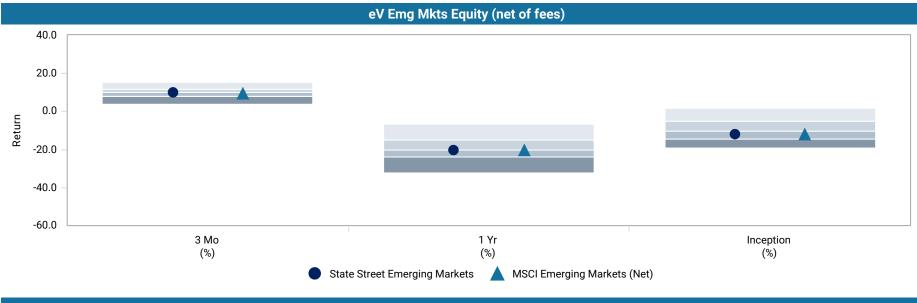
(%)

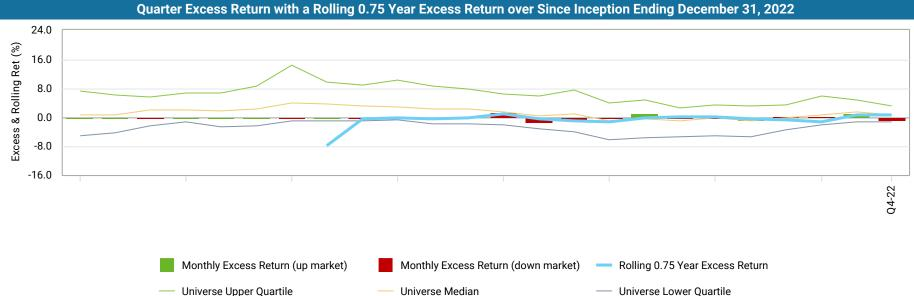
5 Yrs

(%)

-4.0

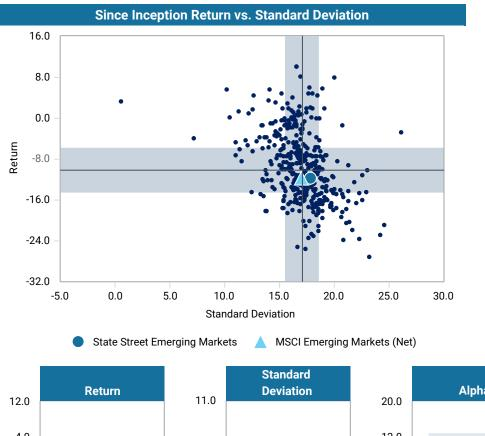
Los Angeles City Employees' Retirement System-LACERS Master Trust SSGA EMERGING MARKETS







Los Angeles City Employees' Retirement System-LACERS Master Trust **SSGA EMERGING MARKETS**





Rolling 0.75 Year Style Map





Pacific Value

0.5

0.0

-0.5

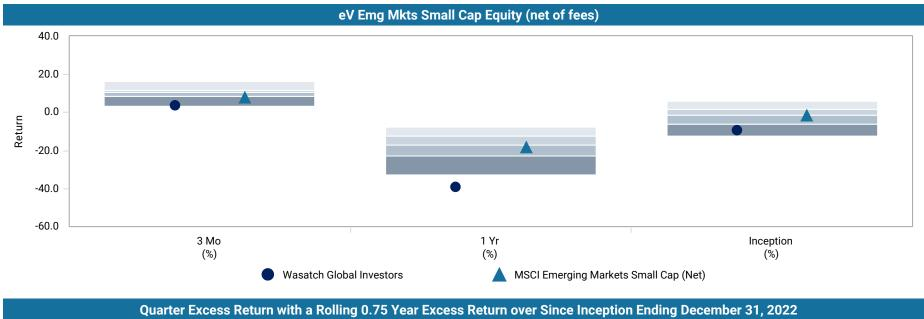
-1.0

-1.5



Pacific Growth

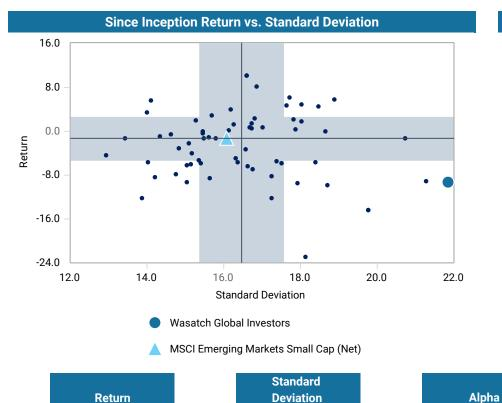
Los Angeles City Employees' Retirement System-LACERS Master Trust WASATCH GLOBAL INVESTORS







Los Angeles City Employees' Retirement System-LACERS Master Trust WASATCH GLOBAL INVESTORS



11.0

14.0

17.0

20.0

23.0

26.0

-1.3

-9.3

Inception

(%)

 Rolling 0.75 Year Style Map

 Europe Value
 Europe Growth

 •
 •

 •
 •

 •
 •

 •
 •

 •
 •

 •
 •

 •
 •

 •
 •

 •
 •

 •
 •

 •
 •

 •
 •

 •
 •

 •
 •

 •
 •

 •
 •

 •
 •

 •
 •

 •
 •

 •
 •

 •
 •

 •
 •

 •
 •

 •
 •

 •
 •

 •
 •

 •
 •

 •
 •

 •
 •

 •
 •

 •
 •

 •
 •

 •
 •

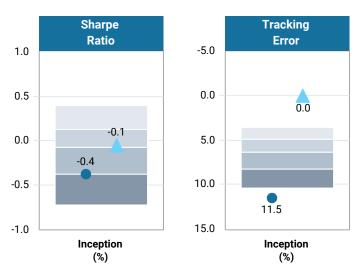
 •
 •

 •
 •

 •

Wasatch Global Investors

MSCI Emerging Markets Small Cap (Net)





12.0

4.0

-4.0

-12.0

-20.0

Inception

(%)

-7.0

0.0

12.0

4.0

-4.0

-12.0

-20.0

16.1

21.8

Inception

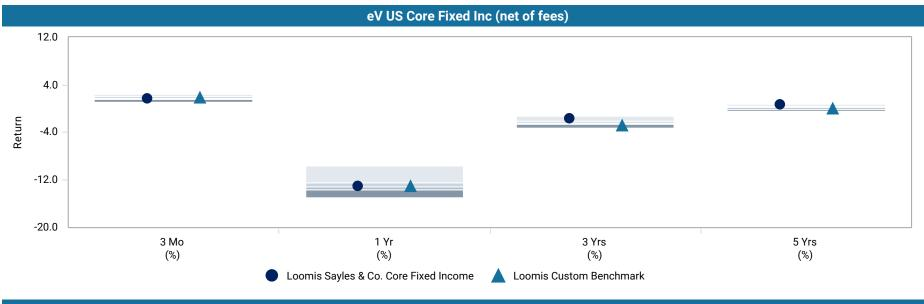
(%)

Board Meeting: 3/14/23 Item VIII-B



CORE FIXED INCOME MANAGER PERFORMANCE

Los Angeles City Employees' Retirement System-LACERS Master Trust LOOMIS SAYLES & CO. CORE FIXED INCOME

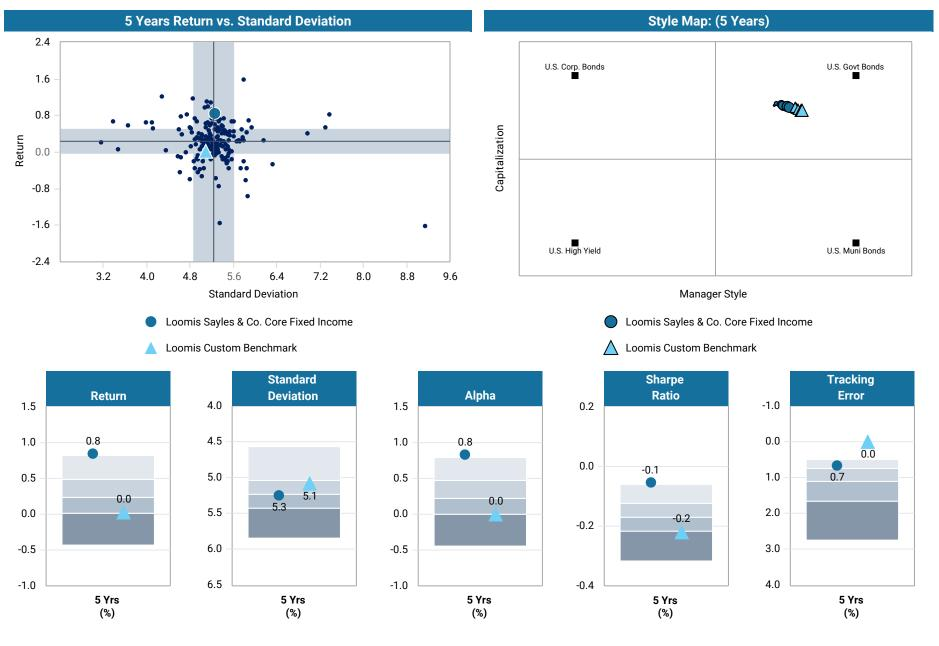






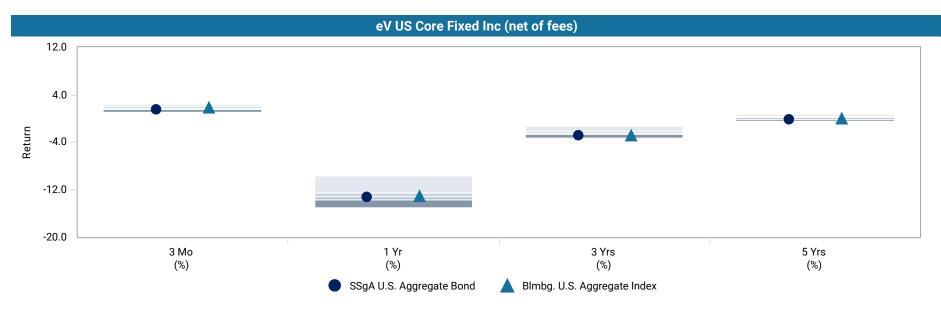
Board Meeting: 3/14/23 Item VIII-B December 31, 2022

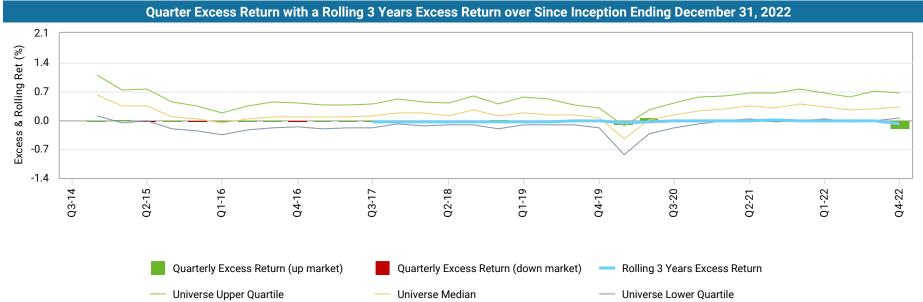
Los Angeles City Employees' Retirement System-LACERS Master Trust LOOMIS SAYLES & CO. CORE FIXED INCOME





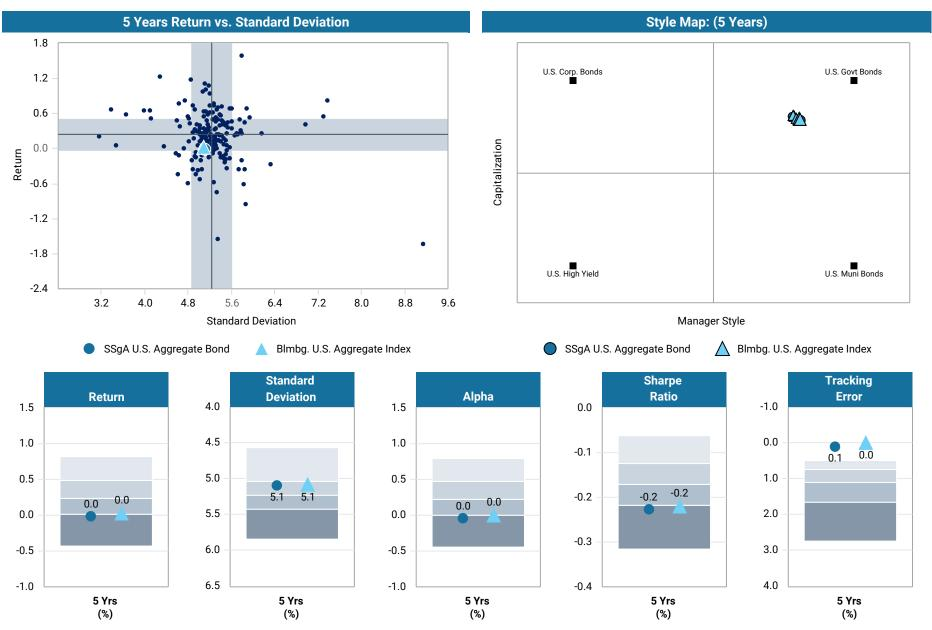
Los Angeles City Employees' Retirement System-LACERS Master Trust SSGA U.S. AGGREGATE BOND





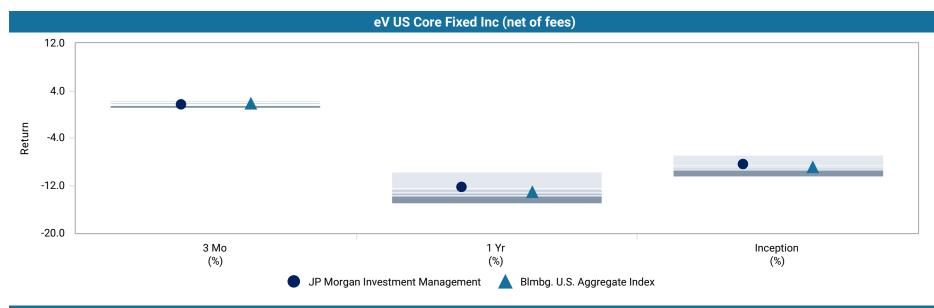
NE

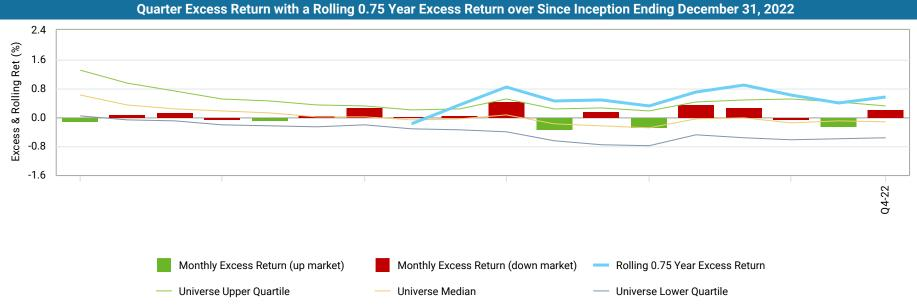
Los Angeles City Employees' Retirement System-LACERS Master Trust SSGA U.S. AGGREGATE BOND





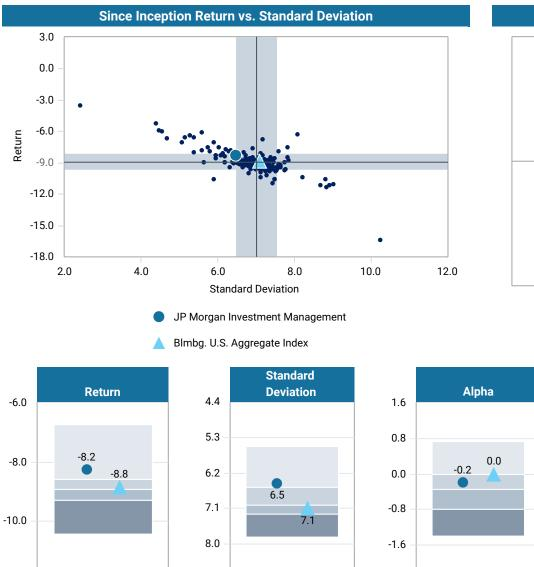
Los Angeles City Employees' Retirement System-LACERS Master Trust JP MORGAN INVESTMENT MGMT







Los Angeles City Employees' Retirement System-LACERS Master Trust **JP MORGAN INVESTMENT MGMT**



8.9

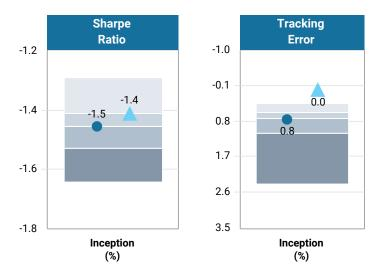
Inception

(%)



JP Morgan Investment Management

Blmbg. U.S. Aggregate Index







-12.0

Inception

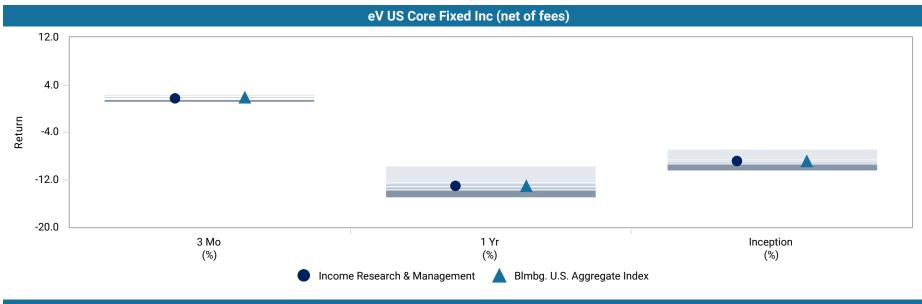
(%)

Inception

(%)

-2.4

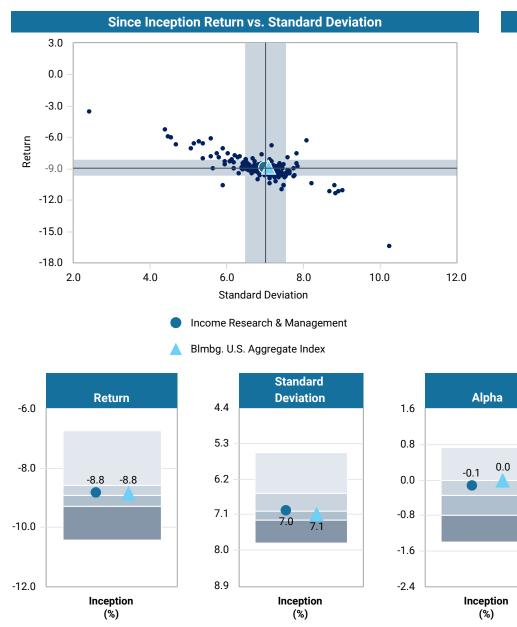
Los Angeles City Employees' Retirement System-LACERS Master Trust INCOME RESEARCH AND MGMT

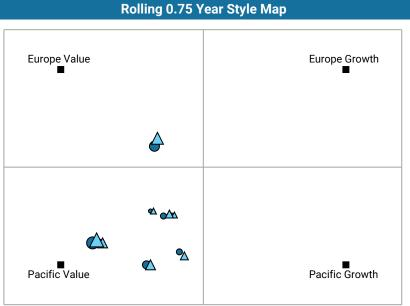


Quarter Excess Return with a Rolling 0.75 Year Excess Return over Since Inception Ending December 31, 2022



Los Angeles City Employees' Retirement System-LACERS Master Trust INCOME RESEARCH AND MGMT

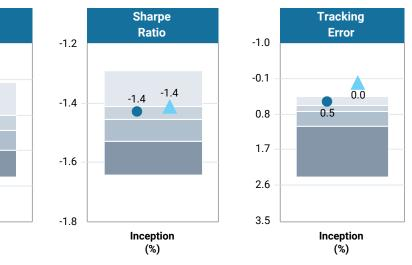




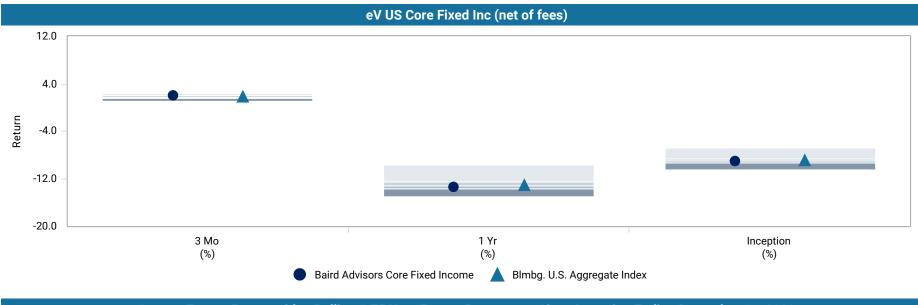
Income Research & Management

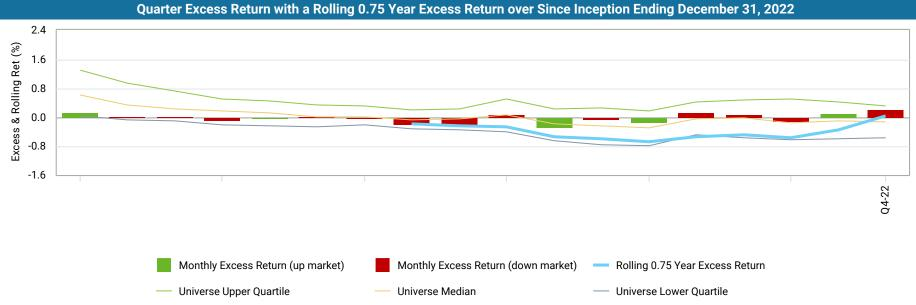
 \bigcirc

BImbg. U.S. Aggregate Index



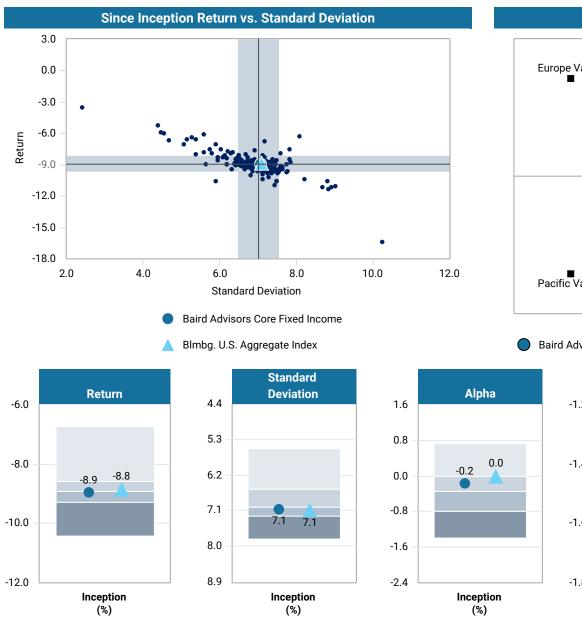
Los Angeles City Employees' Retirement System-LACERS Master Trust BAIRD ADVISORS CORE FIXED INCOME





NE

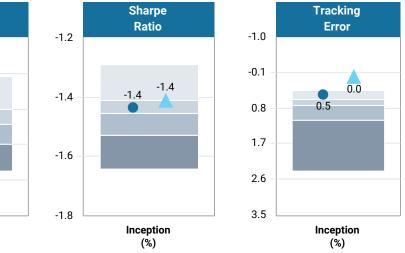
Los Angeles City Employees' Retirement System-LACERS Master Trust BAIRD ADVISORS CORE FIXED INCOME



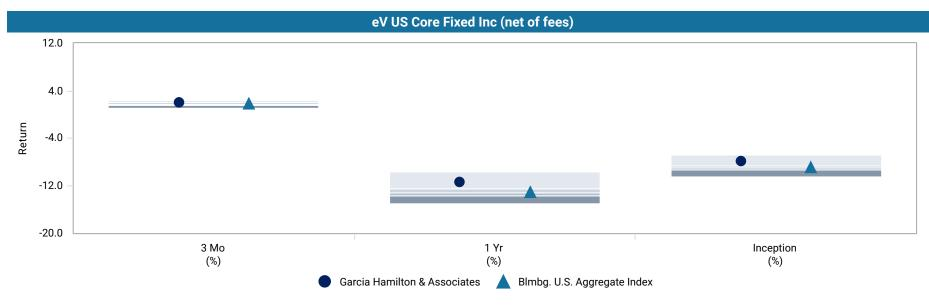


Baird Advisors Core Fixed Income

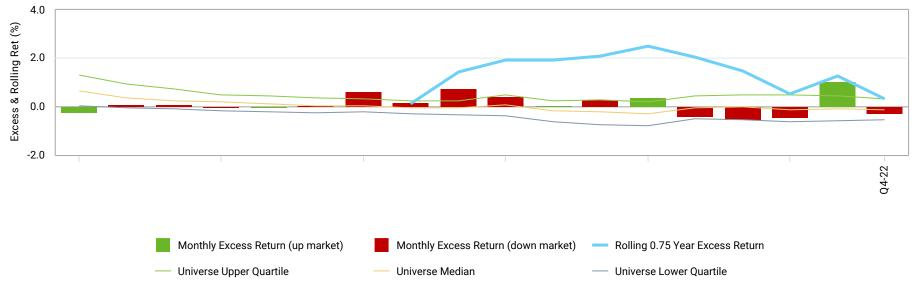
BImbg. U.S. Aggregate Index



Los Angeles City Employees' Retirement System-LACERS Master Trust GARCIA HAMILTON & ASSOCIATES

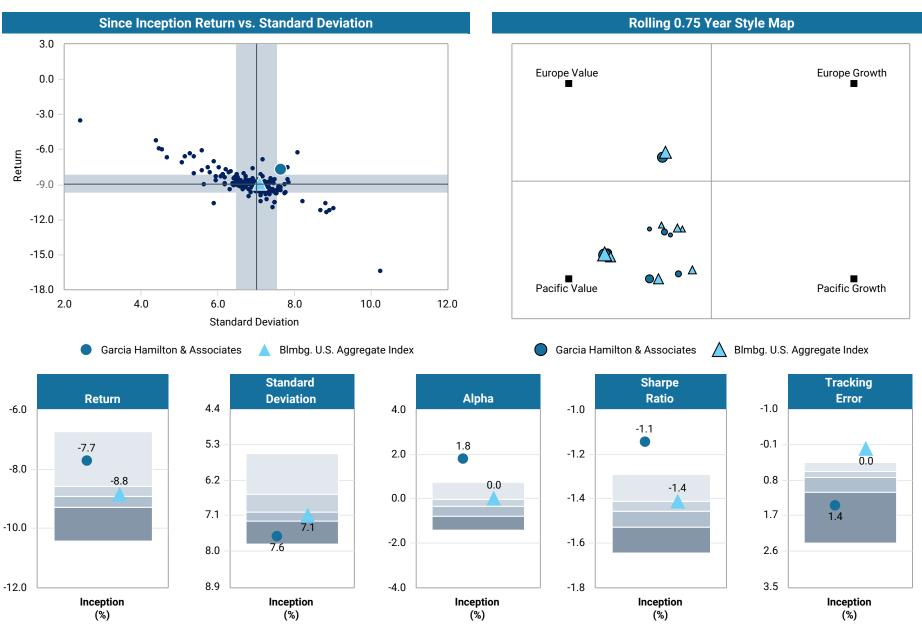


Quarter Excess Return with a Rolling 0.75 Year Excess Return over Since Inception Ending December 31, 2022





Los Angeles City Employees' Retirement System-LACERS Master Trust GARCIA HAMILTON & ASSOCIATES

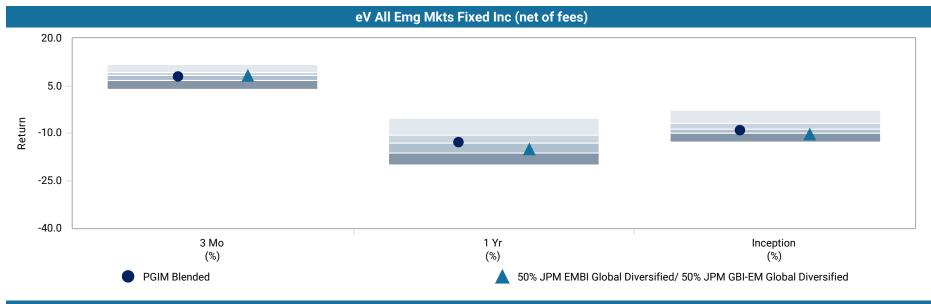


Board Meeting: 3/14/23 Item VIII-B

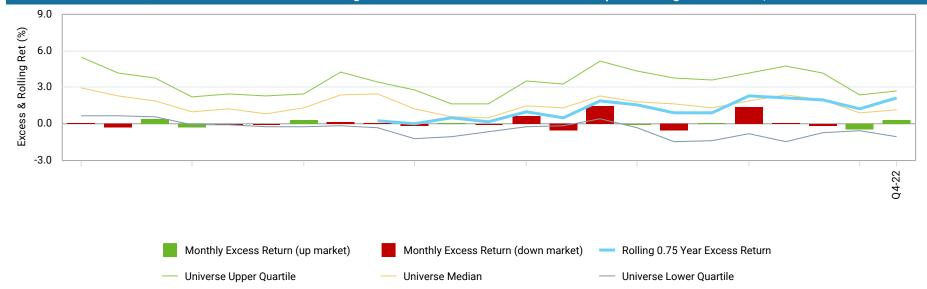


CREDIT OPPORTUNITIES MANAGER PERFORMANCE

Los Angeles City Employees' Retirement System-LACERS Master Trust **PGIM BLENDED**

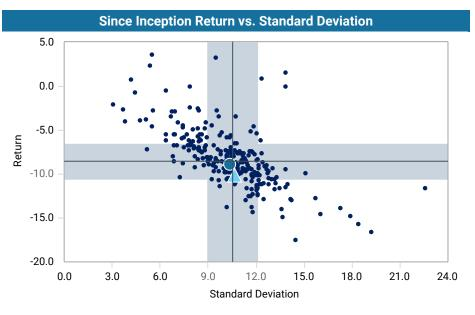


Quarter Excess Return with a Rolling 0.75 Year Excess Return over Since Inception Ending December 31, 2022





Los Angeles City Employees' Retirement System-LACERS Master Trust **PGIM BLENDED**



Style Map: (0.75 Year) U.S. Corp. Bonds U.S. Govt Bonds Capitalization Δ U.S. Muni Bonds U.S. High Yield

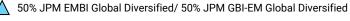
Manager Style

PGIM Blended

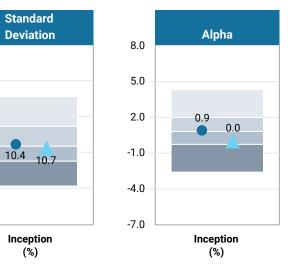
50% JPM EMBI Global Diversified/ 50% JPM GBI-EM Global Diversified

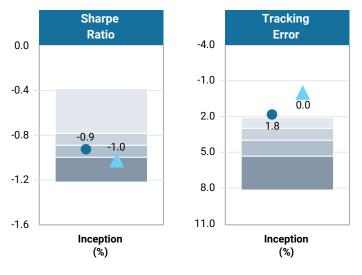
(%)



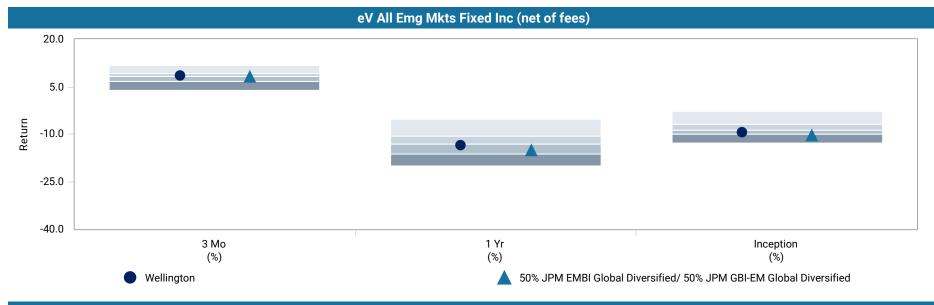




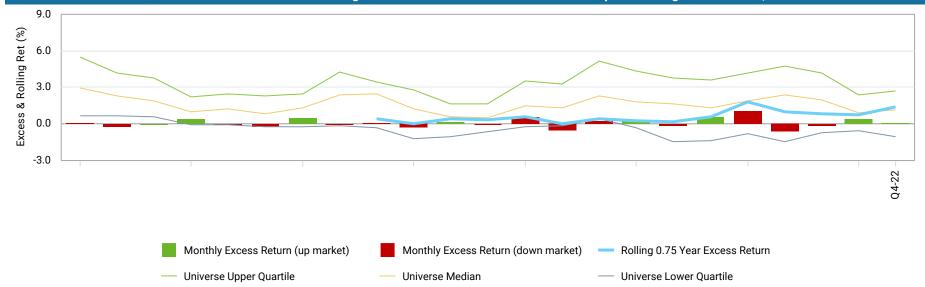




Los Angeles City Employees' Retirement System-LACERS Master Trust **WELLINGTON**

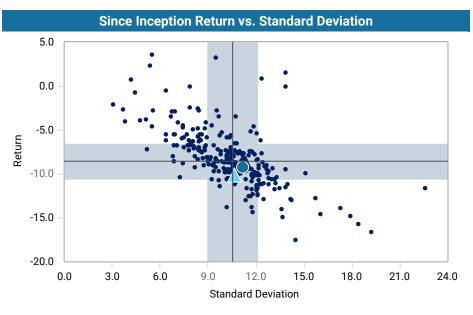


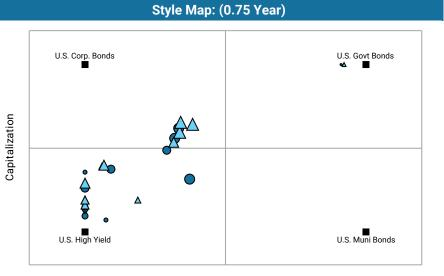
Quarter Excess Return with a Rolling 0.75 Year Excess Return over Since Inception Ending December 31, 2022





Los Angeles City Employees' Retirement System-LACERS Master Trust **WELLINGTON**





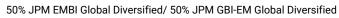
Manager Style

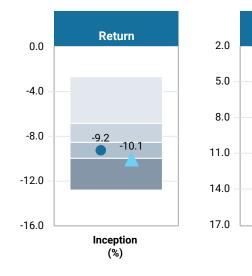
Wellington

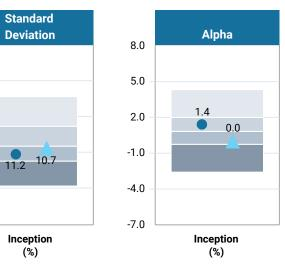
50% JPM EMBI Global Diversified/ 50% JPM GBI-EM Global Diversified

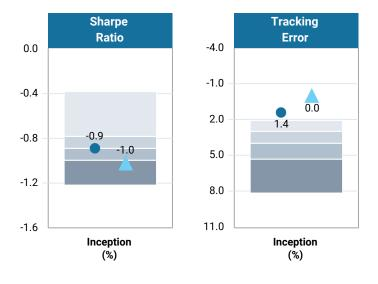
(%)



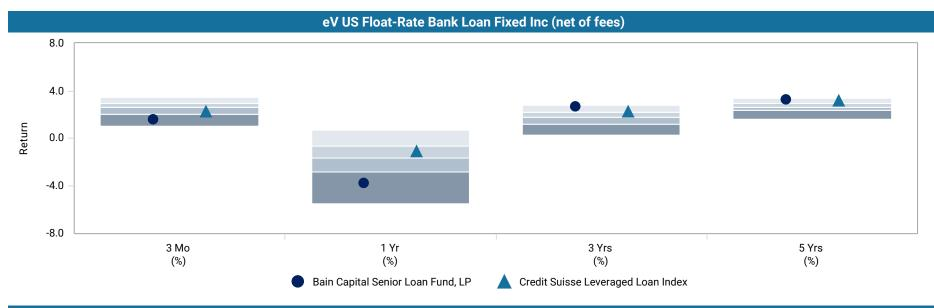








Los Angeles City Employees' Retirement System-LACERS Master Trust BAIN CAPITAL SENIOR LOAN FUND, LP

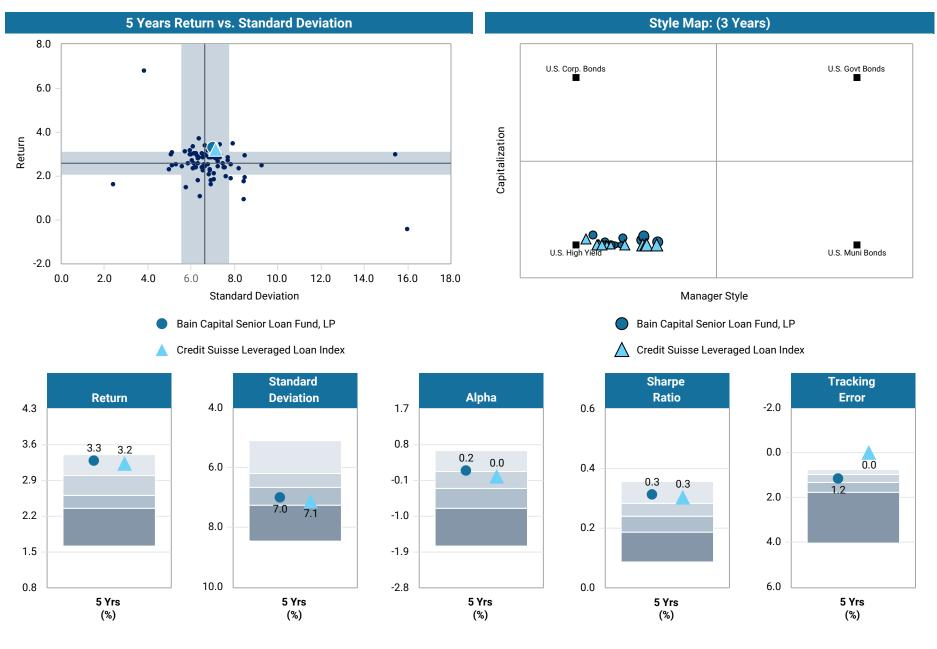


Quarter Excess Return with a Rolling 3 Years Excess Return over Since Inception Ending December 31, 2022



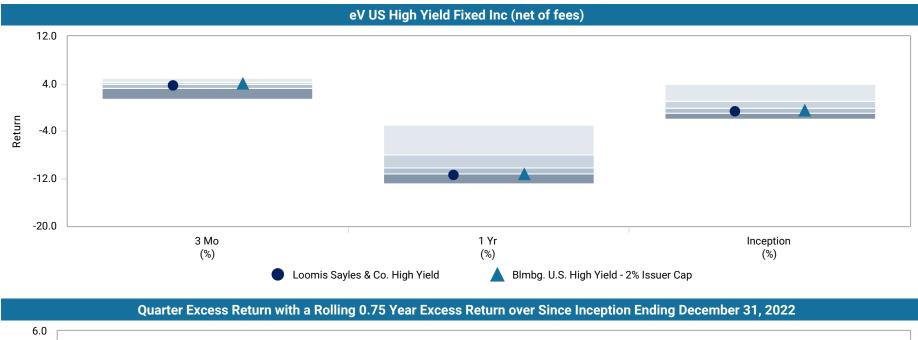


Los Angeles City Employees' Retirement System-LACERS Master Trust BAIN CAPITAL SENIOR LOAN FUND, LP





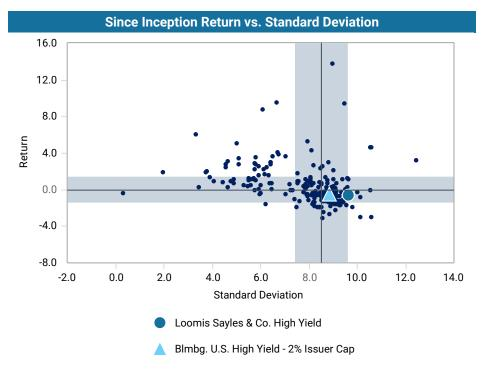
Los Angeles City Employees' Retirement System-LACERS Master Trust LOOMIS SAYLES & CO. HIGH YIELD







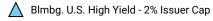
Los Angeles City Employees' Retirement System-LACERS Master Trust LOOMIS SAYLES & CO. HIGH YIELD



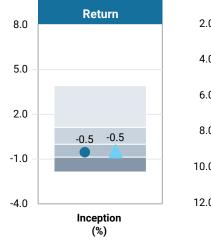
U.S. Corp. Bonds U.S. Corp. Bonds U.S. Govt Bonds

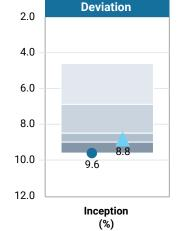
Manager Style

Loomis Sayles & Co. High Yield









Standard

Inception

(%)

Alpha

0.0

0.0

6.0

4.0

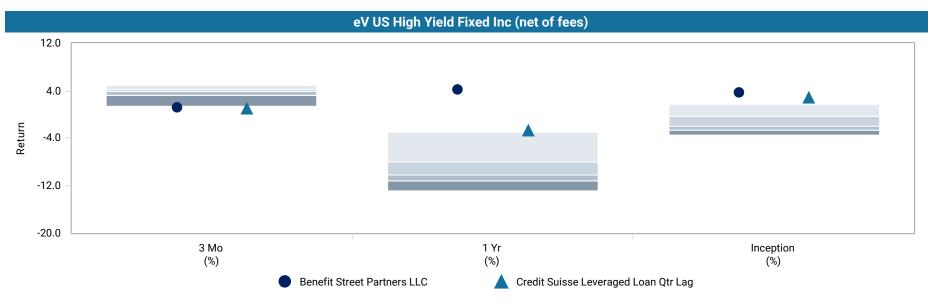
2.0

0.0

-2.0

-4.0

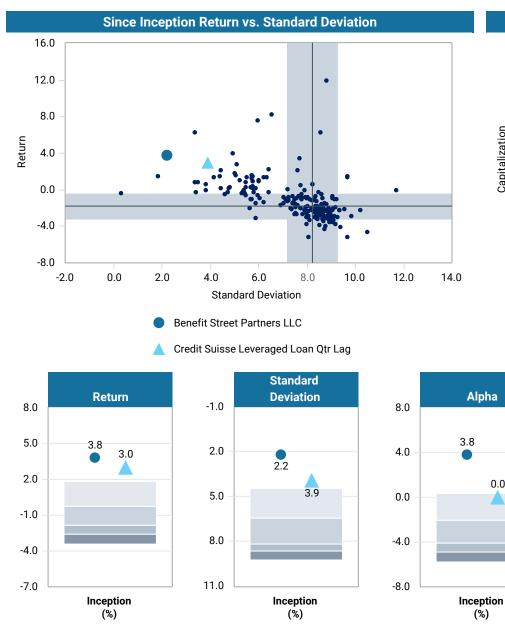
Los Angeles City Employees' Retirement System-LACERS Master Trust BENEFIT STREET PARTNERS LLC

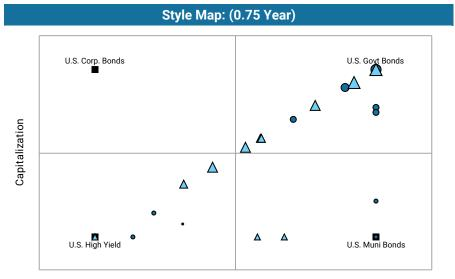


Quarter Excess Return with a Rolling 0.75 Year Excess Return over Since Inception Ending December 31, 2022 30.0 Excess & Rolling Ret (%) 15.0 0.0 -15.0 -30.0 Q4-20 Q4-22 Q1-21 Q2-21 Q3-21 Q4-21 Q1-22 Q2-22 Q3-22 Monthly Excess Return (up market) Monthly Excess Return (down market) Rolling 0.75 Year Excess Return — Universe Upper Quartile Universe Median — Universe Lower Quartile



Los Angeles City Employees' Retirement System-LACERS Master Trust **BENEFIT STREET PARTNERS LLC**



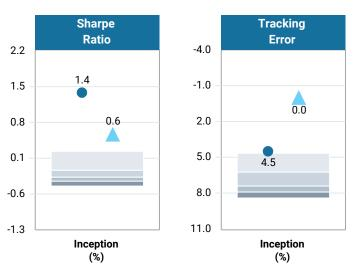


Manager Style

Benefit Street Partners LLC

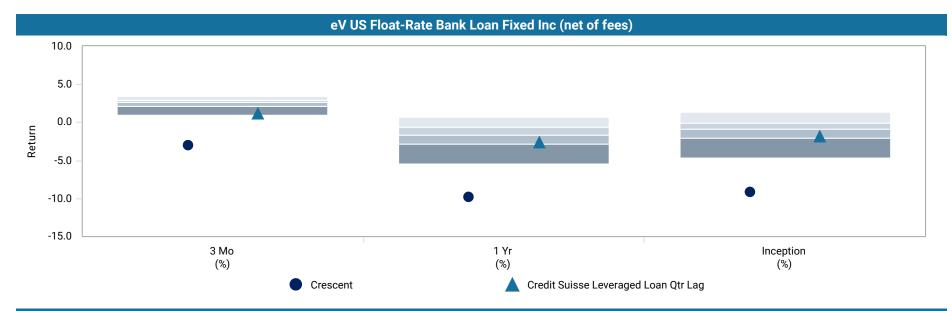
0.0

Credit Suisse Leveraged Loan Qtr Lag





Los Angeles City Employees' Retirement System-LACERS Master Trust

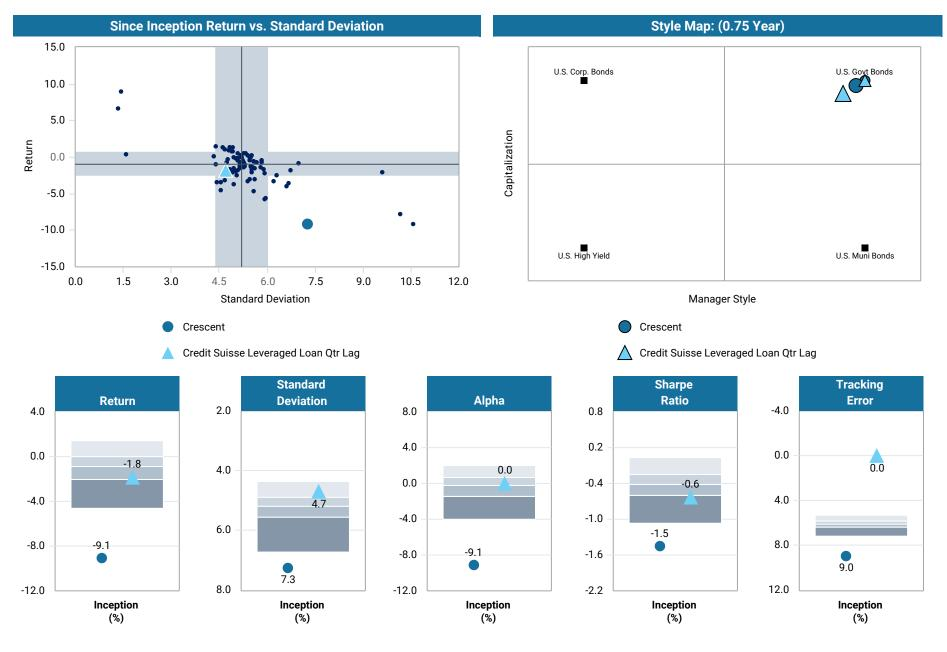


Quarter Excess Return with a Rolling 0.75 Year Excess Return over Since Inception Ending December 31, 2022



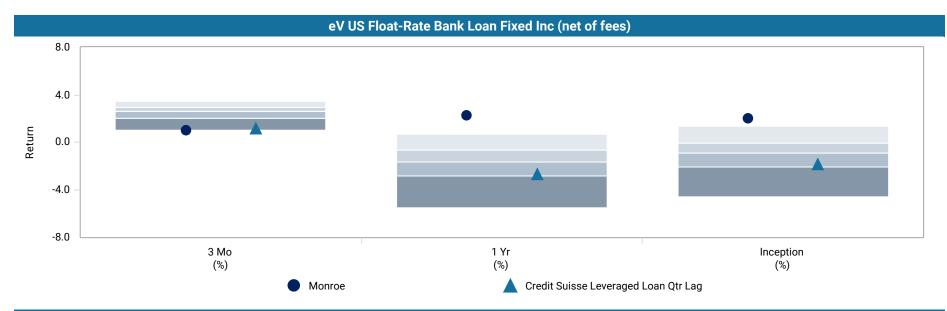


Los Angeles City Employees' Retirement System-LACERS Master Trust





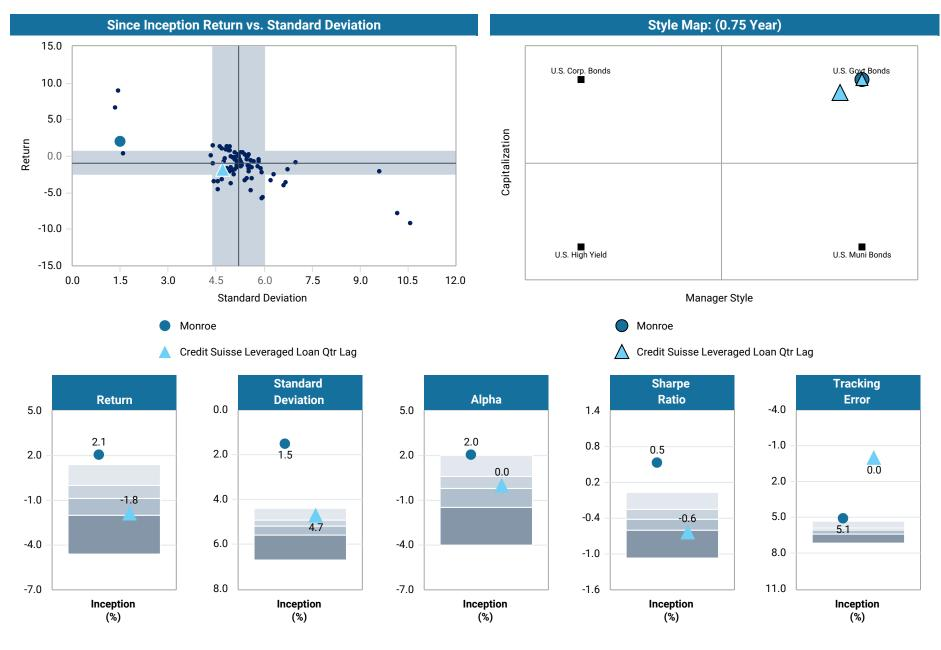
Los Angeles City Employees' Retirement System-LACERS Master Trust



Quarter Excess Return with a Rolling 0.75 Year Excess Return over Since Inception Ending December 31, 2022 10.0 Excess & Rolling Ret (%) 5.0 0.0 -5.0 -10.0 Q4-21 Q1-22 Q2-22 Q3-22 Q4-22 Monthly Excess Return (up market) Monthly Excess Return (down market) Rolling 0.75 Year Excess Return — Universe Upper Quartile Universe Median — Universe Lower Quartile

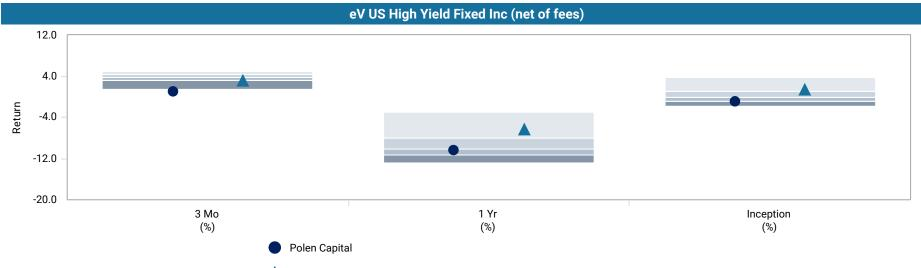


Los Angeles City Employees' Retirement System-LACERS Master Trust

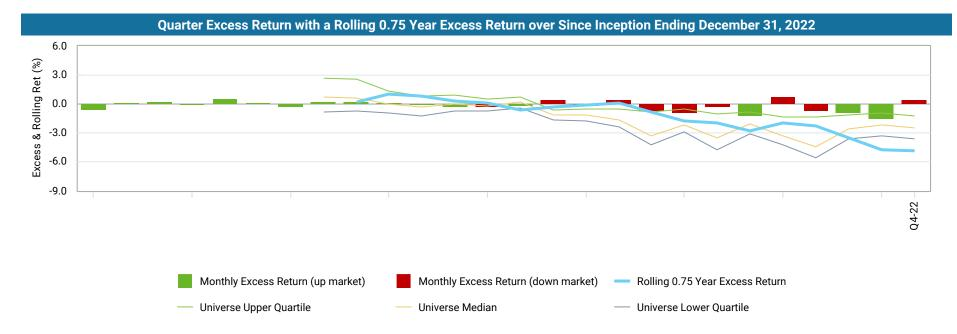




Los Angeles City Employees' Retirement System-LACERS Master Trust **POLEN CAPITAL**

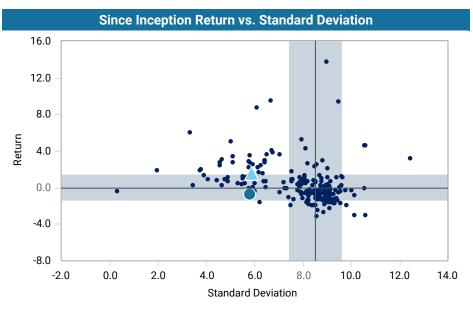


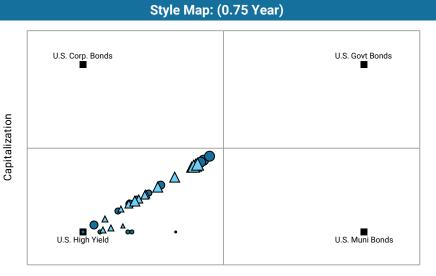
50% BBgBarc US High Yield 2% Issuer Cap / 50% Credit Suisse Leveraged Loan Index





Los Angeles City Employees' Retirement System-LACERS Master Trust **POLEN CAPITAL**





Manager Style

Polen Capital

50% BBgBarc US High Yield 2% Issuer Cap / 50% Credit Suisse Leveraged Loa

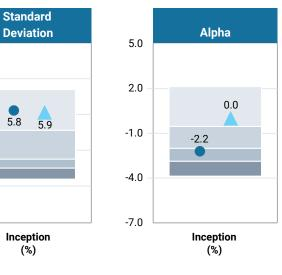
5.8

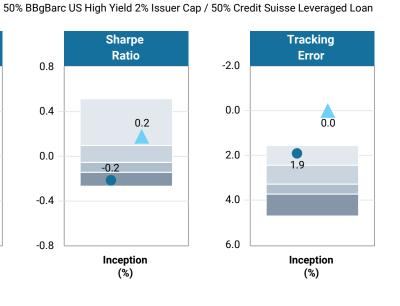
Inception

(%)











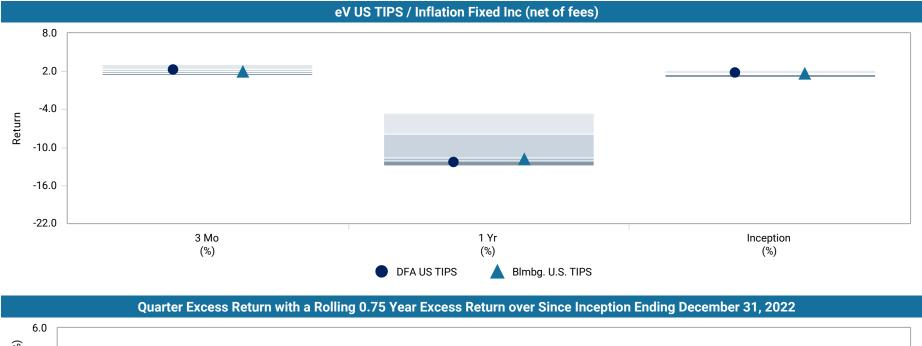
Board Meeting: 3/14/23 Item VIII-B

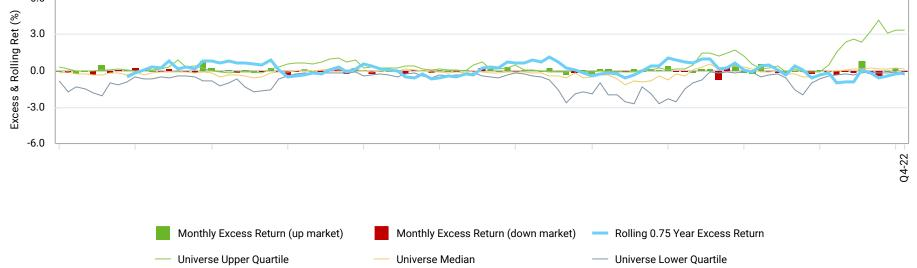
REAL ASSETS MANAGER PERFORMANCE



123

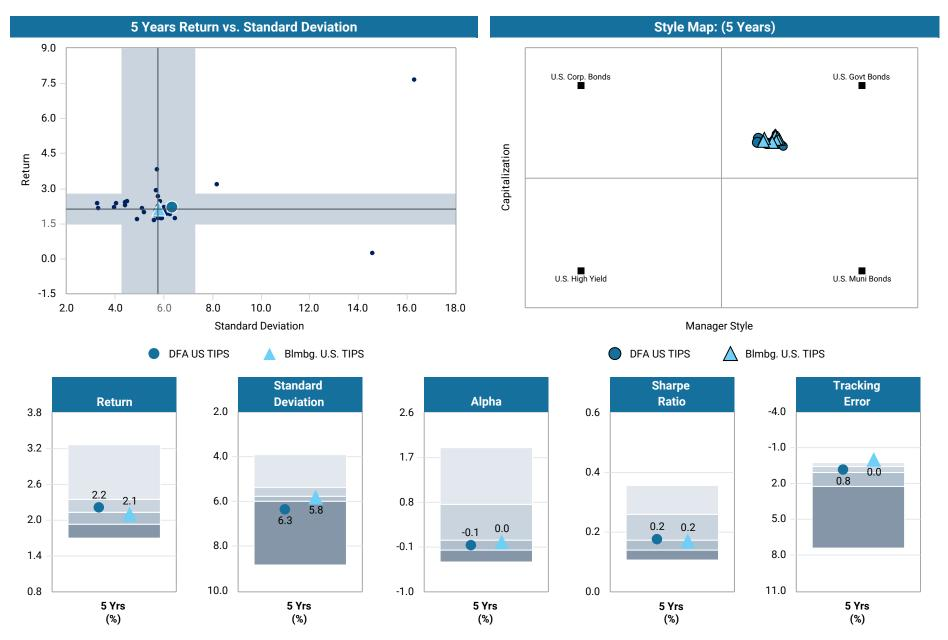
Los Angeles City Employees' Retirement System-LACERS Master Trust DFA US TIPS





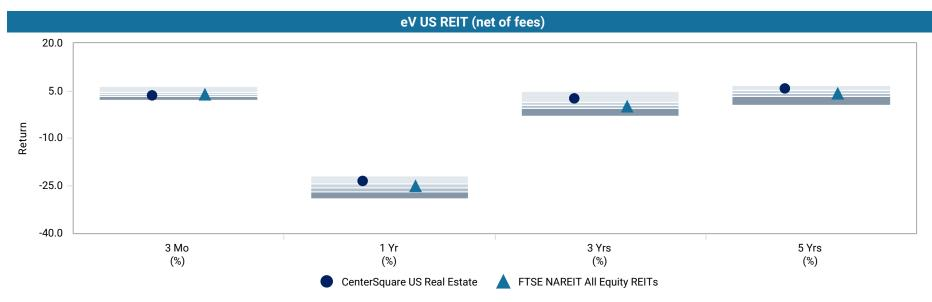


Los Angeles City Employees' Retirement System-LACERS Master Trust **DFA US TIPS**





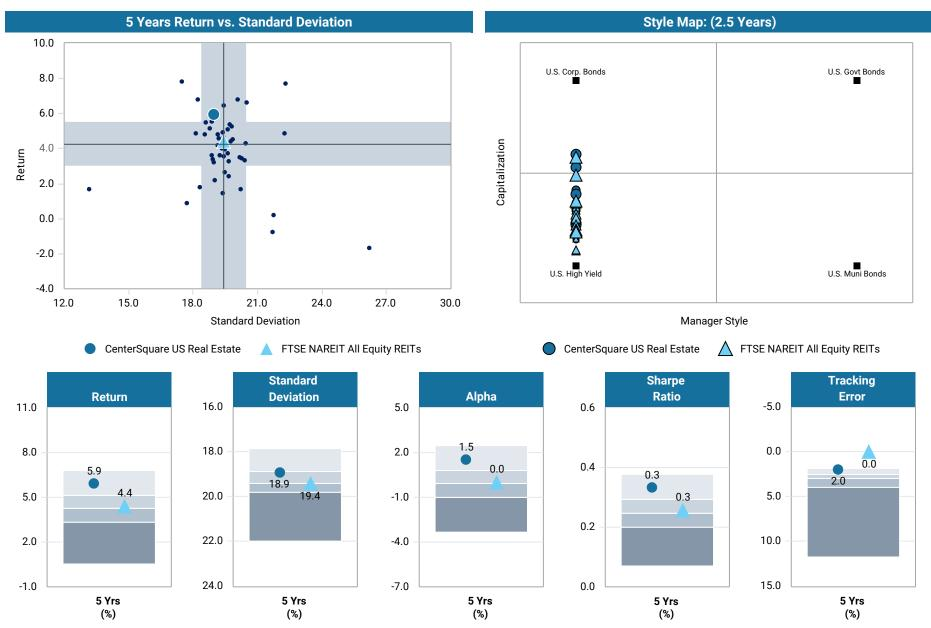
Los Angeles City Employees' Retirement System-LACERS Master Trust CENTERSQUARE US REAL ESTATE



Quarter Excess Return with a Rolling 3 Years Excess Return over Since Inception Ending December 31, 2022 6.0 Excess & Rolling Ret (%) 3.0 0.0 -3.0 -6.0 Q2-15 Q1-16 Q4-16 Q2-18 Q3-20 Q4-22 Q3-17 Q1-19 Q4-19 Q2-21 Q1-22 Quarterly Excess Return (up market) Quarterly Excess Return (down market) **Rolling 3 Years Excess Return** Universe Upper Quartile Universe Median — Universe Lower Quartile



Los Angeles City Employees' Retirement System-LACERS Master Trust CENTERSQUARE US REAL ESTATE





Board Meeting: 3/14/23 Item VIII-B

DEFINITIONS



POLICY INDEX DEFINITIONS

EFFECTIVE JULY 1, 2022

Policy Index: 19.5% Russell 3000 Index, 25.5% MSCI ACWI ex USA Net Index, 15% Bloomberg U.S. Aggregate Bond Index, 8% Credit Opportunities Blend, 7.5% Public Real Assets Blend, 5.5% Real Estate Blend, 18% Private Equity Blend, 1% Citi 3 Month T-Bill Index

U.S. Equity Blend: July 1, 2011 - Current: Russell 3000 Index; September 30, 1994 - December 31, 1999 S&P 500 Index 33.75, Russell 1000 Value Index 35%, Russell 1000 Growth 12.5%, Russell 2000 Value 12.5%, Russell 2000 Growth 6.25%

Core Fixed Income Blend: July 1, 2013 – Current: Bloomberg U.S. Aggregate Bond Index

Credit Opportunities Blend: 18.75% Bloomberg US High Yield 2% Issuer Capped Index, 18.75% Credit Suisse Leveraged Loan Index, 50% Blended Emerging Markets Debt Blend, 12.5% Credit Suisse Leveraged Loan Index One Quarter Lagged

Emerging Markets Debt Blend: 50% JPM EMBI Global Diversified, 50% JPM GBI-EM Global Diversified

Real Assets Policy Benchmark Blend: 34.62% Bloomberg US TIPS Index, 23.08% FTSE NAREIT All Equity Index, 42.3% Real Estate Blend

Public Real Assets Blend: 60% Bloomberg US TIPS Index, 40% FTSE NAREIT All Equity Index

Real Estate Blend: July 1, 2014 - Current NCREIF ODCE + 0.80%; July 1, 2012 - June 30, 2014 NCREIF Property Index Lagged +1%; October 1, 1994 - June 30, 2012 NCREIF Property Index Lagged

Private Equity Blend: January 1, 2022 Cambridge Global PE and VC Index; February 1, 2012 – December 31, 2021 Russell 3000 + 3%; Inception – January 31, 2012 Russell 3000 + 4%

Note: See Investment Policy for a full description of the indices listed.



POLICY INDEX DEFINITIONS

INTERIM POLICY TARGETS ADOPTED ON JULY 12, 2022

	Policy Target %	2022	2023	2024	2
Total Portfolio	100.00%	100.00%	100.00%	100.00%	10
U.S. Equity	21.00%	19.50%	20.50%	20.50%	21
Large Cap	15.00%	14.00%	14.50%	14.50%	15
Small/Mid Cap	6.00%	5.50%	6.00%	6.00%	6
Non-U.S. Equity	26.00%	25.50%	25.50%	25.50%	26
Developed	15.00%	14.40%	14.40%	14.40%	15
Developed Small Cap	3.00%	3.00%	3.00%	3.00%	3
Emerging Markets	6.67%	6.75%	6.75%	6.75%	6
Emerging Markets Small Cap	1.33%	1.35%	1.35%	1.35%	1.
Private Equity	16.00%	18.00%	17.50%	17.00%	16
Core Fixed Income	11.25%	15.00%	14.00%	12.75%	11
Credit Opportunities	12.75%	8.00%	9.25%	10.75%	12
Bank Loans/High Yield	3.00%	3.00%	3.00%	3.00%	3
Emerging Market Debt	4.00%	4.00%	4.00%	4.00%	4
Private Credit	5.75%	1.00%	2.25%	3.75%	5
Public Real Assets	5.00%	7.50%	6.25%	6.00%	5.
TIPS	3.60%	4.50%	4.00%	4.00%	3
REITS	1.40%	3.00%	2.25%	2.00%	1
Real Estate	7.00%	5.50%	6.00%	6.50%	7.
Cash	1.00%	1.00%	1.00%	1.00%	1



Note: Policy target changes coincide with beginning of fiscal year.

Board Meeting: 3/14/23 Item VIII-B

DISCLOSURES



Information Disclaimer

- Past performance is no guarantee of future results.
- All investments carry some level of risk. Diversification and other asset allocation techniques are not guaranteed to ensure profit or protect against losses.
- NEPC's source for portfolio pricing, calculation of accruals, and transaction information is the plan's custodian bank. Information
 on market indices and security characteristics is received from other sources external to NEPC. While NEPC has exercised
 reasonable professional care in preparing this report, we cannot guarantee the accuracy of all source information contained
 within.
- Some index returns displayed in this report or used in calculation of a policy, allocation or custom benchmark may be preliminary and subject to change.
- This report is provided as a management aid for the client's internal use only. Information contained in this report does not constitute a recommendation by NEPC.
- This report may contain confidential or proprietary information and may not be copied or redistributed to any party not legally entitled to receive it.

Reporting Methodology

- The client's custodian bank is NEPC's preferred data source unless otherwise directed. NEPC generally reconciles custodian data to manager data. If the custodian cannot provide accurate data, manager data may be used.
- Trailing time period returns are determined by geometrically linking the holding period returns, from the first full month after inception to the report date. Rates of return are annualized when the time period is longer than a year. Performance is presented gross and/or net of manager fees as indicated on each page.
- For managers funded in the middle of a month, the "since inception" return will start with the first full month, although actual inception dates and cash flows are taken into account in all Composite calculations.
- This report may contain forward-looking statements that are based on NEPC's estimates, opinions and beliefs, but NEPC cannot guarantee that any plan will achieve its targeted return or meet other goals.



Board Mtg: 03/14/23 Item: IX-A

DATE:	March 14, 2023
TO:	Board of Administration, Los Angeles City Employees' Retirement System (LACERS)
FROM:	Anya Freedman, Assistant City Attorney 🕅
CC:	Neil Guglielmo, General Manager
RE:	Approval to Publish RFP for Outside Data Privacy, Health Law, and Cybersecurity Counsel, and Possible Board Action

RECOMMENDATIONS

We recommend that the Board:

- 1. Authorize the City Attorney's Office to publish a Request for Proposals (RFP) for Outside Data Privacy, Health Law, and Cybersecurity Counsel.
- 2. Request that the Public Pensions General Counsel Division (PPGC) of the City Attorney's Office and the General Manager and/or his designee(s) conduct a selection process and present recommended law firms to the Board for approval to be engaged for three-year contracts to assist PPGC to provide these specialized legal services to LACERS.

BACKGROUND

Need for Specialized Legal Expertise to Assist PPGC

The Los Angeles City Employees' Retirement System (LACERS or the Plan) administers service and disability pensions and healthcare benefits for tens of thousands of Plan members and their beneficiaries. In carrying out this essential responsibility, the Plan has access to, and is charged with safeguarding various types of Plan members' personal information.

In recent years, the legal landscape for medical and personal data privacy and security has grown increasingly complex, and the risks of noncompliance and breach incidents have grown significantly. We share the Board's and Plan management's dedication to protecting the Plan from all threats to the security of Plan data and safeguarding the privacy of Plan members' information. We also share the Board's and Plan management's commitment to ensuring that the Plan's policies and procedures on data privacy and security comply with all local, state, federal, and foreign laws.

Pursuant to City Charter section 275, the City Attorney's Office has long used outside counsel to assist our Office to advise and represent the Plan in certain specialized areas of law. The use of outside counsel with deep experience and expertise in certain areas is necessary to enable PPGC to provide the highest caliber legal services to the Plan and to allow the Board and Plan management to fulfill their fiduciary obligations. We understand that the Plan's proposed budget includes an appropriation of \$30,000 for these specialized legal services in Fiscal Year 2023-24. Before assigning projects to outside counsel under contract, PPGC seeks, and Plan management and PPGC approve, a not-toexceed budget for the requested work, and additional information regarding the firm's experience and expertise related to the specific project. This process ensures that the Plan obtains the best-qualified legal counsel for specific matters and helps control costs.

2019 RFP and Current Contracts

In 2019, the Board approved the issuance of an RFP for outside data privacy and health law counsel to assist our Office in providing advice on issues related to these specialties. We received responses to the RFP from ten bidders. After reviewing and discussing the submissions, the selection panel made up of attorneys from our Office and staff from all three City pension plans interviewed six law firms and recommended finalist firms to the Board. The Board approved contracts with Foley & Lardner LLP (Foley) and Polsinelli LLP.¹ Last year, the Board approved one-year extensions for both contracts, which now expire on November 30, 2023.

Foley has assisted with discrete projects and advice on legal compliance concerning member data privacy, cybersecurity best practices, and cyberliability insurance. Foley has also presented to the Board and Ad Hoc Committee on cybersecurity matters. Foley also recently completed a project advising LACERS on the application of privacy laws. Polsinelli has not performed any services for LACERS during the current contract term.

Recommendation to Conduct RFP in 2023 before Executing New Contracts

We believe that it would be prudent to conduct an RFP in 2023 before the current contracts expire. This recommendation is supported by our experience partnering with the current law firms under contract, and by the continuing legislative, regulatory, and technological changes influencing this specialized area of the law. And, as LACERS' healthcare and cybersecurity programs have continued to evolve, the RFP provides a chance to work with Plan staff to identify the best experts to assist with the Plans' highest-priority projects over the next contract term.

We would be soliciting proposals from qualified small and large law firms to assist PPGC to provide legal services to LACERS and the other City pension plans in the area of health law, data privacy, and cybersecurity. Counsel would be required to have expertise in state, federal, and foreign data privacy laws, rules and regulations. Counsel would also need to have significant familiarity and extensive interaction with the government agencies

¹ The Board also approved our recommendation to engage a third proposer, a two-firm team of Orrick, Herrington & Sutcliffe LLP and Hogan Marren Babbo and Rose LLP. Due to reasons unrelated to the RFP process, contracts were not ultimately executed based on that joint proposal.

charged with enforcing these laws. Familiarity with cyber liability insurance agreements would also be desirable.

CONCLUSION

We recommend that the Board approve our stated recommendation for the reasons set forth in this memorandum.

Thank you for your consideration.

AJF/JMG:np